THE DEVELOPMENT OF PRODUCT DATA MANAGEMENT'S SEARCH SYSTEM FOR THE AT BIOPOWER PROJECT

Miss Chanajit Wongsaengchan

สถาบนวทยบรการ

A Thesis Submitted in Partial Fulfillment of the Requirements for the Degree of Master of Engineering in Engineering Management The Regional Centre for Manufacturing Systems Engineering Faculty of Engineering Chulalongkorn University Academic Year 2004 ISBN 974-17-6593-2 Copyright of Chulalongkorn University การพัฒนาระบบการค้นหาข้อมูลของระบบการจัดการข้อมูลผลิตภัณฑ์ สำหรับโครงการ เอที ใบโอพาวเวอร์

นางสาว ชนาจิต วงศ์แสงจันทร์

สถาบนวิทยบริการ

วิทยานิพนธ์นี้เป็นส่วนหนึ่งของการศึกษาตามหลักสูตรปริญญาวิศวกรรมศาสตรมหาบัณฑิต สาขาวิชาการจัดการทางวิศวกรรม ศูนย์ระดับภูมิภาคทางวิศวกรรมระบบการผลิต คณะวิศวกรรมศาสตร์ จุฬาลงกรณ์มหาวิทยาลัย ปีการศึกษา 2547 ISBN 974-17-6593-2 ลิขสิทธิ์ของจุฬาลงกรณ์มหาวิทยาลัย

Thesis Title	THE DEVELOPMENT OF PRODUCT DATA
	MANAGEMENT'S SEARCH SYSTEM FOR THE AT
	BIOPOWER PROJECT
By	Miss Chanajit Wongsaengchan
Field of study	Engineering Management
Thesis Advisor	Associate Professor Dr. Manit Thongprasert
Thesis Co-advisor	Chairat Amatayakul

Accepted by the Faculty of Engineering, Chulalongkorn University in Partial Fulfillment of the Requirements for the Master's Degree

......Dean of the Faculty of Engineering (Professor Direk Lavansiri, Ph.D.)

THESIS COMMITTEE

...... Chairman (Professor Sirichan Thongprasert, Ph.D.)

......Thesis Advisor

(Associate Professor Manit Thongprasert, Ph.D.)

......Thesis Co-Advisor

(Chairat Amatayakul)

.....Member

(Associate Professor Parames Chutima, Ph.D.)

นางสาว ชนาจิต วงศ์แสงจันทร์ : การพัฒนาระบบการก้นหาข้อมูลของระบบการจัดการข้อมูล ผลิตภัณฑ์สำหรับโครงการ เอที ไบโอพาวเวอร์. (THE DEVELOPMENT OF PRODUCT DATA MANAGEMENT'S SEARCH SYSTEM FOR THE AT BIOPOWER PROJECT) อ. ที่ปรึกษา : รศ. ดร. มานิจ ทองประเสริฐ, อ. ที่ปรึกษาร่วม : นาย ชัยรัตน์ อมาตยกุล, 164 หน้า. ISBN 974-17-6593-2

วิทยานิพนธ์ฉบับนี้เป็นการวิจัยเพื่อการปรับปรุงพัฒนาประสิทธิภาพการทำงานของ กองวิศวกรรมระบบผลิตไอน้ำ และกังหัน หน่วยงานธุรกิจวิศวกรรม การไฟฟ้าฝ่ายผลิตแห่งประเทศไทย โดยได้มีการพัฒนา เครื่องมือที่จะช่วยให้การทำงาน มีความกล่องตัวมากขึ้น ซึ่งก็กือ ระบบการก้นหาข้อมูลของระบบการจัดการข้อมูลผลิตภัณฑ์ ซึ่งข้อมูลผลิตภัณฑ์ในที่นี้กือ เอกสารวิศวกรรม อย่างไรก็ดี เนื่องจากข้อจำกัดทางด้านเวลา วิทยานิพนธ์ฉบับนี้จึงมุ่งเน้นไปที่เอกสารประเภท แบบแปลน และ ข้อมูลทางด้านเทคนิกในส่วนของงานวิศวกรรมเครื่องกล ของโครงการโรงไฟฟ้า เอที ไบโอพาวเวอร์ ซึ่งเป็นหนึ่งใน หลายโครงการที่ กองวิศวกรรมระบบผลิตไอน้ำและกังหัน ได้รับผิดชอบในการตรวจสอบเอกสารก่อนนำไปใช้ในการ ก่อสร้างจริง

ขั้นตอนในการวิจัยประกอบด้วย (1) การวิเคราะห์ระบบการจัดการข้อมูลผลิตภัณฑ์ปัจจุบัน และได้พบว่าปัญหา หลักของระบบก็อ การจัดเก็บข้อมูลและระบบการก้นหาข้อมูลที่ไม่มีประสิทธิภาพ (2) การสำรวจกวามต้องการ กวามกาดหวัง และกวามพึงพอใจของผู้ใช้งานที่มีต่อระบบก้นหาเดิม โดยใช้แบบสอบถามที่พัฒนาขึ้นเป็นเครื่องมือในการเก็บข้อมูล (3) นำ ผลวิเกราะห์มาใช้ในการพัฒนาระบบการจัดเก็บข้อมูล และระบบการก้นหาข้อมูล ให้มีกวามสมบูรณ์และเป็นไปตามกวาม ต้องการของผู้ใช้งานมากขึ้น โดยในส่วนของการจัดเก็บข้อมูล ผู้วิจัยได้เลือก System Code ของบริษัท BVI มาเป็นตัวแบ่ง หมวดหมู่เอกสาร และในส่วนของระบบการก้นหาข้อมูล ผู้วิจัยได้เลือก System Code ของบริษัท BVI มาเป็นตัวแบ่ง หมวดหมู่เอกสาร และในส่วนของระบบการก้นหาข้อมูล ผู้วิจัยได้จัดทำระบบการก้นหาข้อมูลตัวใหม่ กือ Search by Form เพื่อ เพิ่มกวามแม่นยำในการก้นหา และมีกวามง่ายในการใช้งานให้มากขึ้นกว่าเดิม (4) การทดสอบระบบ พร้อมทั้งการวัด ประสิทธิผลของระบบในด้าน กวามแม่นยำ และ กวามเร็ว ของระบบการก้นหาข้อมูลใหม่เทียบกับระบบเดิม (5) จัดทำคู่มือ การใช้งาน และเอกสารอ้างอิงเพื่อใช้ในการแนะนำระบบให้กับผู้ใช้งาน (6) ผู้ใช้งานทดลองใช้ระบบใหม่เป็นเวลา 1 สัปดาห์ (7) การสำรวจกวามพึงพอใจ และ ประสิทธิภาพ ของระบบใหม่ และนำข้อมูลมาวิเกราะห์ต่อไป เพื่อหาข้อสรุปและขยายผล

จากการวิเคราะห์ผลการสำรวจพบว่า ผู้ใช้งานส่วนมากก่อนข้างพอใจในระบบค้นหาที่ได้พัฒนาขึ้นมา รวมทั้งมี ความเห็นชอบในการขยายผลงานวิจัยนี้ให้ครอบคลุมทุกโครงการในอนาคต อย่างไรก็ตาม สิ่งที่ควรระวังคือการจัดกลุ่ม เอกสาร ที่จะต้องทำโดยทีมวิสวกรและฝ่ายเทคโนโลยีสารสนเทศที่มีประสบการณ์และความชำนาญเท่านั้น เพื่อให้มั่นใจได้ว่า การจัดกลุ่มเอกสารเป็นไปอย่างถูกต้องเหมาะสมและการค้นหาเอกสารจะเป็นไปอย่างแม่นยำ ในส่วนของประสิทธิผลของ ระบบการค้นหาข้อมูลของระบบการจัดการข้อมูลผลิตภัณฑ์ กล่าวคือ ความแม่นยำ เพิ่มขึ้น 85.3% ความเร็วเพิ่มขึ้น 234.4% ซึ่งส่งผลให้ความพึงพอใจของผู้ใช้งานเพิ่มขึ้นก่อนข้างมาก อย่างไรก็ตามเพื่อประโยชน์ และประสิทธิผลสูงสุดของระบบการ ค้นหาข้อมูล การจัดเก็บเอกสารในทุกโครงการควรได้รับการปรับปรุงให้เป็นในทิศทางเดียวกัน

สูนย์ระดับภูมิภาคทางวิสวกรรมระบ	มบการผลิต ลายมือชื่อนิสิต
สาขาวิชา <u>การจัดการทางวิศวกรรม</u>	ลายมือชื่ออาจารย์ที่ปรึกษา
ปีการศึกษา <u>2547</u>	ลายมือชื่ออาจารย์ที่ปรึกษาร่วม

4671629121 : MAJOR ENGINEERING MANAGEMENT KEY WORD: PRODUCT DATA MANAGEMENT/SEARCH SYSTEM

CHANAJIT WONGSAENGCHAN : THE DEVELOPMENT OF PRODUCT DATA MANAGEMENT'S SEARCH SYSTEM FOR THE AT BIOPOWER PROJECT. THESIS ADVISOR : ASSOCIATE PROFESSOR DR. MANIT THONGPRASERT, THESIS COADVISOR : CHAIRAT AMATAYAKUL, 164 pp. ISBN 974-17-6593-2.

This research aimed to improve the performance of the Steam Generator and Turbine Engineering Department of Engineering Business Unit of Electricity Generating Authority of Thailand (EGAT) by improving a 'tool' to enhance the workflow; a Search System of Product Data Management system. However, as time and resources were limited, the thesis only focused on the mechanical drawings and technical information of the AT Biopower Project, which is one of major projects in responsibility of the department.

The research methodology consisted of (1) Analysis of a current Product Data Management (PDM) system (found that the main problem was ineffective storage and search system). (2) A survey for users' requirements, expectations and satisfactions with the current PDM system using questionnaire as a data collection tool. (3) Using analyzed data to develop the new storage and search systems to meet the users' requirements. In terms of storage system, the researcher chose to use BVI system code to classify documents and in terms of search system, a new function; Search by Form, was developed to increase the accuracy and ease of use of the system. (4) Testing the system as well as measuring the performance of the search system including its accuracy and speed comparing to the existing system. (5) Preparing user manual/ reference documents for the users. (6) The users tried the new system for 1 week. (7) The survey for users' satisfactions and the performance test of the new system. The data collected at this stage would be analyzed to find the conclusions of the thesis.

The data analysis showed that the majority of the users were relatively satisfied with the improvement of the search system and thought that this study should be taken further either by applying all other projects. However, the main concern with the system was the coding (classification) of documents that should be done by experienced engineer/ IT team to ensure the correctness of document classification and the accuracy of the search system. Regarding to the performance measurement of the new search system, it was found that the accuracy of search system increased by 85.3% and the speed increased by 234.4% which apparently correlated with the satisfactions expressed by the users. Nevertheless, for the best outcome, the document storage system of every project should be developed in the same direction.

The Regional Centre for Manufacturing Systems Engineering	Student's signature
Field of study Engineering Management	Advisor's signature
Academic year 2004	Co-advisor's signature

ACKNOWLEDGEMENTS

The author wishes to express her enormous gratitude and appreciation to her thesis advisor, Associate Professor Dr. Manit Thongprasert, for his invaluable comments, insightful, suggestion, guidance, and mostly his precious time throughout the course of the thesis.

Great appreciation to Professor Dr. Sirichan Thongprasert, the chairman of Thesis Committee, Associate Professor Dr. Parames Chutima, member of the Thesis Committee, and all member of faculties of Chulalongkorn University and University of Warwick, for their lessons, suggestions, and comments throughout the entire course of studies.

Special thanks to the Co-Advisor, Mr.Chairat Amatayakul for his valuable and helpful suggestion, guidance and time. Many thanks must give to her colleagues in the Steam Generator and Turbine Engineering Department and the others in Information Technology Group, who have been tremendously helpful, corporation and exceptionally patient through the time that this thesis was conducted.

Last but not least, the author wishes to express her deep appreciation and thanks to her beloved parents and her family for being there, supporting, caring, motivating, and understanding throughout the study and her entire life.

สถาบนวทยบรการ จุฬาลงกรณ์มหาวิทยาลัย

CONTENTS

ABSTRACT (THAI)	iv
ABSTRACT (ENGLISH)	v
ACKNOWLEDGEMENTS	vi
CONTENTS	vii
LIST OF TABLES	xi
LIST OF FIGURES	xii
CHAPTER I INTRODUCTION	1
1.1 Rationale of the Thesis	1
1.2 Statement of Problem	2
1.3 Objectives of the Thesis	5
1.4 Scope of the Thesis	5
1.5 Research Schedule	6
1.6 Expected Results	7
1.7 Expected Benefits	7
CHAPTER II LITERATURE REVIEW	8
2.1 Knowledge Management (KM)	9
2.2 Product Data Management (PDM)	14
2.3 Lotus Notes/ Domino Document Manager	17
2.4 Searching a Notes Database	24
2.5 Survey Research Methods	25
2.6 Bias, Reliability, Validity and Ethical Issues	28

CONTENTS (continued)

viii

CHAPTER III BACKGROUND OF THE ORGANIZATION AND THE

CASE STUDY	31
3.1 Background of the Organization	32
3.1.1 Mechanical Engineering Division	36
3.1.2 Steam Generator and Turbine Engineering Department	36
3.2 Background of the Case Study (The AT Biopower Project)	38
3.3 Current Product Data Management (PDM) System	41

CHAPTER IV PRODUCT DATA MANAGEMENT'S SEARCH

SYSTEM ANALYSIS	44
4.1 Current Document Storage System	45
4.2 Current Product Data Management's Search System	52
4.2.1 Simple Search (Full-Text Search)	52
4.2.2 Advanced Search (Full-Text Search)	54
4.2.3 Search by Keyword	56
4.3 Current Problems of Product Data Management's Search System	58

CHAPTER V USERS' REQUIREMENT AND SATISFACTION

ANALYSIS	61
5.1 Survey Instrument Preparation	62
5.1.1 Pre-Development Questionnaire	62
5.1.2 Bias, Reliability, Validity and Ethical Issues	63
5.2 Determine Users' Requirement and Satisfaction from Pre-Development	
Questionnaire	65
5.3 Post-Development Questionnaire – Survey Instrument Design	77
5.4 Proposal of Solution	78

CONTENTS (continued)

Page

CHAPTER VI DEVELOPMENT OF PRODUCT DATA	
MANAGEMENT'S SEARCH SYSTEM	80
6.1 Design of Document Storage System	81
6.1.1 Selection of the System Code	82
6.1.1.1 Original System Code of the AT Biopower Project	
Developed by ELECTROWATT-EKONO Company	82
6.1.1.2 System Code Developed by KKS (Kraftwerk-	
Kennzeichensystem)	84
6.1.1.3 System code developed by BVI (Black & Veatch	
International Company)	87
6.1.2 Example of Grouping the Documents by Using the Selected	
System Code	89
6.2 Development of Product Data Management's Search System (Search	
by Form)	96
6.2.1 Advanced Search (Search by Form: Drawing Form)	97
6.2.2 Advanced Search (Search by Form: Technical Information Form).	102
6.2.3 Search by Keyword	104
6.3 Effectiveness/Performance Test	109
CHAPTER VII IMPLEMENTATION AND EVALUATION	112
7.1 Implementation Process	113
7.2 Survey Instrument Preparation	116
7.2.1 Post-Development Questionnaire	116
7.2.2 Bias, Reliability, Validity and Ethical Issues	116
7.3 Survey for Users' Satisfaction and Opinion upon the Developed Search	
System	117

CONTENTS (continued)

Х

CHAPTER VIII CONCLUSIONS AND RECOMMENDATIONS	
8.1 Conclusions	128
8.2 Recommendations	132
REFERENCES	134
APPENDICES	138
APPENDIX 1: Pre-Development Questionnaire	139
APPENDIX 2: Post-Development Questionnaire	142
APPENDIX 3: System Code Handbook	145

APPENDIX 4: User Manual for the PDM's Search System	155

BIOGRAPHY	.64
-----------	-----

สถาบันวิทยบริการ จุฬาลงกรณ์มหาวิทยาลัย

LIST OF TABLES

Page

CHAPTER 1

CHAPTER 3

Table 3.1	AT Biopower General Information	39
Table 3.2	Flow of Document Used in the Project	42

Table 6.1	Breakdown Levels of the Three Types of KKS Code	85
Table 6.2	Mechanical Drawing Document's Profile	91
Table 6.3	Example of Mechanical Drawings Grouping by using	
	System Code	91
Table 6.4	Technical Information Document's Profile	94
Table 6.5	Document Code of Technical Information Documents	95
Table 6.6	Example of Mechanical Specification Grouping by using	
	System Code	95
Table 6.7	Search Results Comparison between Non-Using and	
	Using System Code of Search by Drawing Form	101
Table 6.8	Search Results Comparison between Non-Using and	
	Using System Code of Search by Technical Information	
	Form	103
Table 6.9	Search Results Comparison between Non-Using and	
	Using System Code of Search by Keyword	107
Table 6.10	Result of Search System Accuracy Measurement	109
Table 6.11	Result of Search System Speed Measurement	110

LIST OF FIGURES

CHAPTER 1

Figure 1.1	Advanced Search's Users Interface of PDM System	3
Figure 1.2	Advanced Search's Users Interface of PDM System	
	(Continued)	4

CHAPTER 2

Figure 2.1	Components of Knowledge Management	10
Figure 2.2	Hub-Spoke Topology	19
Figure 2.3	3Cs of Workflow Diagram	20

CHAPTER 3

Figure 3.1	EGAT Organizational Chart	35
Figure 3.2	Classification of Employees of Steam Generator and	
	Turbine Engineering Department	37
Figure 3.3	Model of the Standard ATB Rice Husk Fueled Power Plant	38
Figure 3.4	Project Organization Chart: 4 x 20 MW Rice Husks Fired	
	Power Plants Project: Owner Engineering Services	40

Figure 4.1	Current PDM's Document Storage System	46
Figure 4.2	Library Chart for the AT Biopower Project	48
Figure 4.3	The Structure of AT Biopower's File Cabinets	49
Figure 4.4	Document Binders of Engineering Management File Cabinet	50
Figure 4.5	Simple Search Users Interface	53
Figure 4.6	Advanced Search Users Interface	55
Figure 4.7	Search by Keyword Users Interface	57
Figure 4.8	Cause and Effect Diagram Revealing Current Problems	
	on PDM's Search System	59

LIST OF FIGURES (continued)

xiii

Figure 5.1	The Responses of the Users to the First Question - Do you	
	know and ever use 'Product Data Management System'	
	(Domino Document Manager)?	65
Figure 5.2	The Responses of the Users to the Second Question - If you do	
	know and have used 'Product Data Management System'	
	(Domino Document Manager), how often do you do the	
	following activities?	66
Figure 5.3	The Responses of the Users to the Third Question - If you	
	have used 'Search' function of Product Data Management	
	System (Domino Document Manager), which type of 'Search'	
	have you use most often?	68
Figure 5.4	The Responses of the Users to the Fourth Question - If you	
	have used 'Search' function of Product Data Management	
	System (Domino Document Manager), how satisfied do you	
	feel?	69
Figure 5.5	The Responses of the Users to the Sixth Question - Normally,	
	how often do you search for the following documents?	71
Figure 5.6	The Responses of the Users to the Seventh Question - Primary	
	information regarding the respondent's use of keyword	72
Figure 5.7	The Responses of the Users to the Eighth Question – Do you	
	think that such improvements in the system will lead to any	
	more convenience in using the system and why?	73
Figure 5.8	The Responses of the Users to the Ninth Question – Overall,	
	do you think in which areas the 'Search' function of Product	
	Data Management (Domino Document Manager) should be	
	improved?	75

LIST OF FIGURES (continued)

CHAPTER 6

Figure 6.1	KKS System Code	85
Figure 6.2	Mechanical Drawing's Developed Document Profile	90
Figure 6.3	View of Mechanical Drawing Binder	92
Figure 6.4	Mechanical Calculation's Developed Document Profile	93
Figure 6.5	View of Advanced Search	97
Figure 6.6	Forms Name of Search by Form	98
Figure 6.7	Search by Drawing Form's Users Interface	99
Figure 6.8	View Display of Search Results when use Search By	
	Drawing Form	100
Figure 6.9	Search by Technical Information Form's Users Interface	102
Figure 6.10	Document Retrieved by Developed Search System	103
Figure 6.11	All Binders in 003 Engineering Management Profile	104
Figure 6.12	All Documents in Drawing/ME Binder of 003 Engineering	
	Management Profile	105
Figure 6.13	View of Searched Results by using Search by Keyword	106

Figure 7.1	The Implementation Process	115
Figure 7.2	The Responses of the Users to the First Question – After	
	you have tried the improved version of search system which	
	has the improved storage system (utilizing system code) and	
	the 'Search by Form' function, are you satisfied with the	
	system in terms of convenience, accuracy and time	
	consumption comparing with the existing system?	117
Figure 7.3	The Responses of the Users to the Second Question - Do	
	you agree that using 'System Code' to classify the	
	documents would bring up the efficiency of the search	
	system?	119

LIST OF FIGURES (continued)

XV

CHAPTER 7

(continued)

Figure 7.4	The Responses of the Users to the Third Question - Do you	
	think that the Search system with 'Search by Form' function	
	and 'System Code' dictating the groups of documents would	
	benefit your work and/ or the organization?	121
Figure 7.5	The Responses of the Users to the Fourth Question - Do you	
	think that short orientation and user manual prepared by the	
	researcher would make the use of search system easier or	
	harder for you?	123
Figure 7.6	The Responses of the Users to the Sixth Question - Do you	
	agree this research project is worth developing further to	
	cover all projects in the future?	124

สถาบันวิทยบริการ จุฬาลงกรณ์มหาวิทยาลัย

CHAPTER I

Introduction

1.1 Rationale of the Thesis

In the past, Engineering Business Unit typically encounters the problems about using stored information or knowledge as they were kept by various persons in various departments. Often, the staff in various departments of the organization did not share the information and knowledge. Therefore, conflicts in the design and other processes frequently occurred. Apart from the expenses resulted from copying the information for everybody involved in the processes as well as changing and aligning the information, there is also the problem about information searching and resigning/ retirement of experienced staffs.

The aforementioned problems are mainly due to the ineffective knowledge management, therefore, the engineering department has chosen the way to solve these problems by merging technology and management together. This allows the knowledge to be managed with low cost. Also, the knowledge can be built, improved and distributed across the organization far quicker than it used to be.

Starting from introducing 'Product Data Management' (PDM) system, which is capable of storing any kind of electronic documents and is the foundation of Knowledge Management (KM). The valuable electronic documents will be kept with high security but still be easily accessible by authorized persons. In addition, the information regarding technical information and comments can be stored with the documents in this system. The knowledge will then be kept neatly resulting in fast files search and access.

In addition, during the work, the staffs can communicate through e-mail and instant messaging at all time. Then there will be a system that will categorize, store and create relationship between the electronic documents and the concerned user. This provides the 'knowledge map' of the organization that can be easily accessed and allows the staff to contact the experts in topics of interest. The daily creation of 'knowledge map' means fresh knowledge occurred in every project will be transferred to other projects or staffs without delay. This system lets the system's administrator exactly knows the knowledge or information that the staffs want to know directly, consequently, the exercises and lessons for the staffs can be tailored made to their requests. Therefore, the product data management system seems to be an important tool for the workers in the Engineering Business Unit.

1.2 Statement of Problem

Presently, the Steam Generator and Turbine Engineering Department is responsible for many projects such as DanChang Bio Energy, Phu Kheio Bio Energy, AT Biopower and etc. Product Data Management (PDM) comes to play a vital role for the routine job in the department since it can reduce time to find the data from the hardcopies from various places, improve communication between department, and much more. However, there are some problems exist on the existing PDM's search system causing dissatisfaction for the users. The main problems are described below.

- Most of the users spent a lot of time for documents searching which is the biggest obstacle for their routine job. Everyday, there are a plenty of users use PDM system searching for the information or documents they need to study or to check whether the technical specifications from the bidders are conform to the criteria or not. If the search system cannot provide the accurate result, it will affect the time consumption for each project that the department responsible for and conduct to the delay of the submission date of the overall process.
- 2. Users Interface of the search system for advanced search as shown in Figure 1.1 and Figure 1.2 requires the skill and search engine background from the user to fill in the queries to get to the right information. The beginners or those who rarely use the search engine via the internet will hardly know how to use

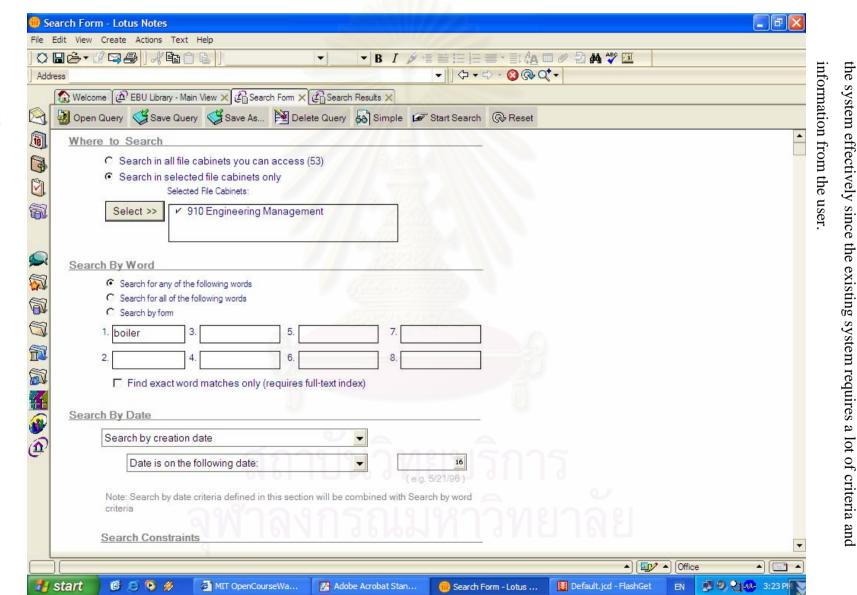


Figure 1.1 Advanced Search's Users Interface of PDM System

ω

Figure 1.2 Advanced Search's Users Interface of PDM System (Continued)

💮 S	iearch Form - Lotus Notes	×
	Edit View Create Actions Text Help	
Add		
	🕼 Welcome 🕼 EBU Library - Main View 🗙 🖓 Search Form 🗙 🆓 Search Results 🗙	
	🛃 Open Query 🥳 Save Query 🥰 Save As 🎦 Delete Query 👼 Simple 🕼 Start Search 🔞 Reset	
1	1. boller 3. 3. 7.	•
	2. 4. 6. 8.	
	Find exact word matches only (requires full-text index)	
1	Search By Date	
	Search by creation date	
-		
~	Date is on the following date:	
5	(e.g. 5/21/96)	
	Note: Search by date criteria defined in this section will be combined with Search by word criteria	
6		
T.	Search in documents only	
	C Search in binders only	
22	C Search in documents and binders	
() () () () () () () () () () () () () (Limit the number of search results to the following:	
	0 (zero means all)	
(D)		
	Only search for these document types:	
	-No Type-	
	Application	
	Archive Sample	
	9	•
) [[] [] [] [] [] [] [] [] []	
-	Start 🕲 🖄 🏷 🚀 🖉 MIT OpenCourseWa 🛃 Adobe Acrobat Stan 🛑 Search Form - Lotus 🖼 Document 1 - Microso EN 🛃 😕 🖓 🐏 3:25 PM	
		-

4

3. Presently, the PDM's search system is the Full-Text Search which is based on the user entering a search string. The Full-Text Search allows user to search the text of the attached documents as well as the document profile. However, this kind of search will generate a thousand of search results containing the specified search string in any parts of documents (i.e. document profiles, documents' details), which is difficult for the users to know exactly which ones are the documents they need.

1.3 Objectives of the Thesis

- 1. To improve the effectiveness of search system for the existing product data management.
- 2. To introduce the new search system model to improve the satisfaction level of the Steam Generator and Turbine Engineering Department's users.

1.4 Scope of the Thesis

The thesis considers on the development of existing product data management of Engineering Business Unit within the scope defined below;

- The general information, the requirements and suggestions from the users in the Steam Generator and Turbine Engineering Department will be determined by the use of the Pre-Development Questionnaire.
- The development of the product data management's search system will be conducted for the users in the Steam Generator and Turbine Engineering Department only.
- 3. The users' satisfaction will be evaluated after the introduction of developed search system using the Post-Development Questionnaire as a data collection tool.
- 4. The developed search system will be applied only to mechanical drawings and mechanical technical information of the AT Biopower Project.

1.5 Research Schedule

The thesis was scheduled as shown by the table below.

Table 1.1 Thesis Schedule

	Activities		2004			2005	
Acuvines		Aug.	Sep.	Oct.	Nov.	Dec.	Jan.
1.	Requirements Analysis	0					
	Study the Related Literatures						
	• Study the Background of the Organization and the Case Study	5					
	• Analyze the Current PDM's Search System						
	• Analyze the Users' Requirements and Satisfaction from Pre-Development Questionnaire						
2.	Development of Product Data						
	Management						
	Design of Document Storage System						
	• Develop PDM's Search System						
	• Test and Measure the Developed Search						
	System Effectiveness Compared with the the Existing System						
3.	Introduce the Developed Search System to						
	the specified users						
	• Implement the Developed Search System						
4.	Evaluation of the Developed Search						
	System						
	• Evaluate the Developed Search System and						
	the Users' Satisfaction from Post-						
	Development Questionnaire	58	ns.				
5.	Conclusion and Recommendations		10	0			
6.	Thesis Report Preparation	วิท	817	เลเ			

1.6 Expected Results

The expected results of the thesis are;

- 1. To have a better search system for the existing product data management for the Steam Generator and Turbine Engineering Department, this can reduce time consumption when the users need to search for documents and related information in their routine work.
- 2. The developed search system can process more efficiently than the existing system since it can search the data required by the users more precisely.
- To be a pilot project for further development for the Engineering Business Unit.

1.7 Expected Benefits

The expected benefits of the thesis are;

- 1. The developed search system is more friendly and easy to use especially for the beginners. Because new system will be very easy to use without many requirements to fill in.
- 2. **The improvement of the data searching time.** Because the developed search system will provide more precise results to the target users since the new search option will limit the amount of related results more effectively.
- 3. **The improvement of the work flow.** When the data searching time and the search accuracy are improved, it would also enhance the overall performance of the workflow of the project.
- 4. **The improvement of the users' satisfaction.** It is certainly that the users' satisfaction will be increased since the developed system provides a lot more precise results with shorter time required and there will be no more users' frustration during using search system.

CHAPTER II

Literature Review

This chapter involved the review of literatures related to the topic being studied, which was about the Product Data Management's search system. The objective of the review was to identify the gab of knowledge, problems, ideas and background information of the interested subjects from available literatures and studies of other researchers as well as to provide the background knowledge for the readers of this thesis. The literatures being reviewed included basic knowledge and published works of other researchers concerning Knowledge Management (KM), Product Data Management (PDM), Lotus Notes/ Domino Document Manager, Searching a Notes Database and Survey Research Methods.

สถาบันวิทยบริการ จุฬาลงกรณ์มหาวิทยาลัย

2.1 Knowledge Management (KM)

A simple definition of knowledge management was given by Petrash, G. (1996: cited in Liebowitz, J. 1999) that knowledge management is getting the right knowledge to the right people at the right time so they can make the best decision. In more elaborate terms, Oz, E. (2002), referred knowledge management to as the combination of activities involved in gathering, organizing, sharing, analyzing and disseminating knowledge to improve an organization's performance. In addition to this, Wipawin, N. (2004), claimed that not only knowledge management involves in information management but it is also people management and the implementation of information technology such as intranet system and groupware solutions.

In short, as claimed by Oz, E. (2002, p. 343), knowledge management is an attempt to do the following;

- Transfer individual knowledge into databases
- Filter and separate the most relevant knowledge
- Organize that knowledge in databases that either allows employees to access the knowledge or push specific knowledge to employees based on their needs.

Note that the span of knowledge should not be limited to the knowledge within the organization, the knowledge from outside is equally important as far as it contributes to the growth and wealth of the organization. The component of knowledge management is given in Figure 2.1.

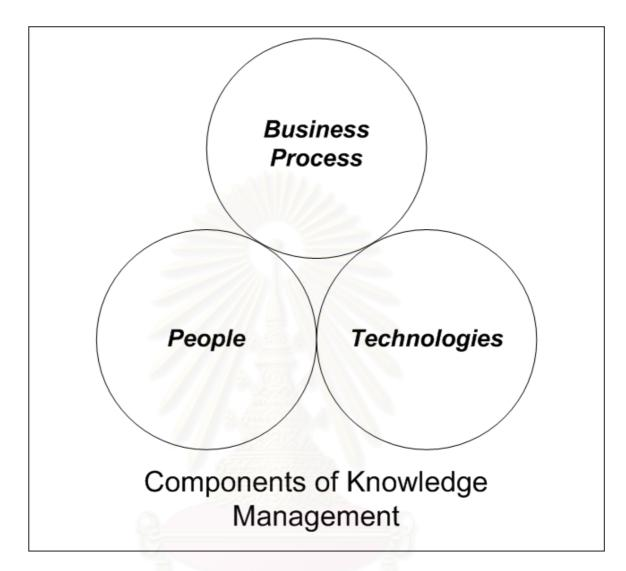


Figure 2.1 Components of Knowledge Management Source: Wipawin, N. (2004)

According to Dibella, A. & Nevis, E. (1998; cited in Liebowitz, J. 1999) and Wipawin, N. (2004), there are 3 basic steps to be concerned when managing knowledge, including;

1. Knowledge Acquisition: Acquiring knowledge from various sources is the first step of developing new knowledge. The acquired information/ knowledge must also be classified properly for effortless accessibility.

- 2. Knowledge Sharing: There are 4 types of knowledge generally being shared within the organization which are knowledge about facts, causes and affects, how to do things, and creative ways to fix the problems. The process of sharing knowledge involves the use of collaborative communication tools such as e-mail or network system.
- **3. Knowledge Utilization:** This involves distributing knowledge to the people within the organization so that they can access to the knowledge exist in the organization. Knowledge utilization may including activities such as contributing lists of name and contact information of the experts in various fields in the organization or classifying and storing important news, information and knowledge for later access by the people in the organization.

Note that there are still other perspectives in managing knowledge provided by many authors. Nevertheless, they are quite similar to the aforementioned basic steps. For example, Wiig, K. (1993; cited in Liebowitz, J. 1999) proposed that knowledge management process consist of 4 steps including; *Creation and Sourcing*, *Compilation and Transformation, Dissemination, Application and Value Realization*. Marquardt, M. (1996; cited in Liebowitz, J. 1999) also proposed 4 steps process including; *Acquisition, Creation, Transfer and Utilization and Storage* while O'Dell, C. (1996; cited in Liebowitz, J. 1999) recommended that knowledge management should consist of 7 steps including; *Identify, Collect, Adapt, Organize, Apply, Share and Create*.

General principles of knowledge management have been developed by Davenport, T. (1996; cited in Liebowitz, J. 1999). These principles include;

- 1. Knowledge management is expensive (but so is stupidity).
- 2. Effective management of knowledge requires hybrid solutions involving both people and technology.
- 3. Knowledge management is highly political.
- 4. Knowledge management requires knowledge managers.

- 5. Knowledge management benefits more from maps than models, more from markets than hierarchies.
- 6. Sharing and using knowledge are often unnatural acts.
- 7. Knowledge management means improving knowledge work processes.
- 8. Access to knowledge is only the beginning.
- 9. Knowledge management never ends.
- 10. Knowledge management requires a knowledge contract (i.e. intellectual property issues).

Networked computer systems with knowledge management software installed are crucially important in managing knowledge. As Wipawin, N. (2004) indicated, the software mentioned earlier help managing knowledge by collecting all disseminated data/ information and store it in places systematically which results in fast and trouble-free accessibility for the users. Examples of the software are including *MS Office 2000/ XP* from Microsoft Corporation and *Lotus Notes and Domino* by Lotus Development Corporation.

In terms of real-world applications, Sveiby, K.E. (2001) (*www.co-i-l.com*) pointed out that, at the moment, several large companies around the world are realizing the benefits of and paying attention in managing knowledge in their organizations. These companies include 3M, IBM, Analog Devices, Boeing, Ford Motor, Hewlett Packard, Skandia, Xerox, National Technology etc. Some examples of how these companies manage the knowledge within their organizations researched by Sveiby, K.E. (2001) are as followed;

- **Boeing 777** USA. First "paperless" development of aircraft. Included customers in design teams. More than 200 teams with wide range of skills both designed and constructed sub parts, rather than usual organization design team, construction team. Suppliers world-wide used same digital databases as Boeing.
- **3M**, USA. With 60, 000 products of their own innovation process, this company has an organization that balances between creativity and

conservatism. 3M values encourage learning and risk taking, but managers are required to link continuous learning to revenues.

- Hewlett-Packard. Famous for its overall culture of collaboration, this encourages knowledge sharing and risk taking on all levels. HP even supports people who try out things that don't work.
- **IBM**, USA and most Japanese large companies. Dual careers. Employees are encouraged to switch between professional and managerial jobs, in order to gain more holistic knowledge about the company.
- Honda and others. Japanese companies routinely build "redundancy"; people are given information that goes beyond their immediate operational requirements. This facilitates sharing in responsibilities, creative solutions from unexpected sources and acts a self-control mechanism.
- Xerox USA. Provides convenient places where people can get together routinely. Called the "distributed coffee pot" these environments encourage cross-functional links.

สถาบันวิทยบริการ จุฬาลงกรณ์มหาวิทยาลัย

2.2 Product Data Management (PDM)

As described by McMahon, C. & Browne, J. (1998), and PDM Information Company (2004), the Product Data Management is a tool that enables engineers and others to manage and control engineering information and the product development process. PDM systems keep track of all product related information- including electronic documents, digital files and database records- required to design and manufacture products. PDM systems provide a structure in which all types of information used to define, manufacture and support products are stored, managed and controlled.

A PDM system has two groups of functions- user functions and utility functions. User functions provide the users interface to the PDM system capabilitiesincluding data vault and document management, process and workflow management, product structure management, data classification and retrieval, and project management. While the utilities functions provide facilities that support the use of the system and support the user's functions-including data communication and notification, data transportation, data translation, image services, and system administration.

The benefits of PDM system have been clearly identified by PDM Information Company (2004). Followings are the summarized benefits of PDM;

- **Reduced Time-to-Market:** Since the PDM system can speed up task by making data instantly available as it is needed and it also supports concurrent task management.
- Improved Design Productivity: Since the designer no longer needs to know where to look for released designs or other data, it is all there on demand.
- Improved Design and Manufacturing Accuracy: Overlapping or inconsistent design are eliminated-even when people are operating concurrently. It provides more right-the-first-tie designs and, once again, a faster path to the marketplace.

- Better use of Creative Team Skills: PDM encourages team problem solving, keeps track of all documents, and reduces the risk of failure by sharing the risk with others.
- **Comfortable to Use:** When the users wish to view information on a PDM system, the application should be loaded automatically.
- Etc.

A study involving utilizing PDM system to reduce of design development time of a concerned design office was proposed by Storga, M., Pavlic, D., and Marjanovic, D. (2001). The study has shown that PDM system improved productivity, protected data integrity and effectively reduced design time as expected.

The study started with defining expectations of the PDM system by undertaking interview session with members at the design department office. As a result, the basic requirements of a PDM system were determined. One of the important requirements is the 'Design Process Information Management' which includes activities that create or use product data. The key property is that user needs to be able to 'get at' assemblies and subassemblies data by a variety of routes. User could move up and down through the product tree structure in different ways: pick the path through a product structure; simply call-up data user want by searching for it by name or number, or search for groups of data by specifying an attribute or combination of attributes.

The methodology of the developed PDM system is as follow:

- 1. Identifying specific company's needs.
- 2. Analyzing company's existing information flow.
- 3. Designing the system's architecture.
- 4. Planning the implementation procedure and implementation.
- 5. Maintaining the system.

The proposed system supports the product development process on two levels: engineering data management and design data flow coordination.

In the year 2003, Kulpanaves, J., had studied and developed the PDM system for the standard time estimation process in a customized power supply unit manufacturing company. The study methodology was:

- 1. Study the problems in organization.
- 2. Literature surveys.
- 3. Study the requirements of the users.
- 4. Developing the PDM database (use Microsoft Excel and Microsoft Access.)
- 5. Developing the PDM functions (table structures, layout user interfaces, link form relations, and program coding.)
- 6. PDM system evaluation
- 7. Conclusion and recommendations.

The benefits of this study is the faster component searching time since the users do not need to know where the data documents are actually stored and faster estimation of manufacturing standard time and cost since the repetitive process design is replaced by the electronic one.

สถาบันวิทยบริการ จุฬาลงกรณ์มหาวิทยาลัย

2.3 Lotus Notes/ Domino Document Manager

Brown, K. and Brown., K. with Abrahamson, C. and Brown, K. (2000, p.xxxi), described what Lotus Notes as a document database, but "...Notes is not a traditional database. It is more useful to think of Notes as a way of organizing documents and making them accessible to groups of people...." Notes is more accurately described as a distributed client-server database application that enables groups of people to organize, track, access, and share information over a network.

According to Lynd, D. & Kern, S. (2000), the first Lotus Notes, which ran only under OS/2, was released in 1989 and cost approximately \$ 60,000 U.S. Dollars for 10-user installation. Notes had about 1 million users by the time it released version 3 in 1994. 4 years later, the number of users has grown rapidly to over 30 million while the cost of installation has dropped dramatically.

Nowadays, Lotus Notes is available across almost every major platform (operating system) including OS/2, Netware, Windows 95, Windows NT, UNIX, AS/400 and more. Notes server's (now called 'Domino Server' since the release of version 4.5) capability has expanded over years; from supporting 100 users in release 3.x to approximately 27,000 users in release 5.x tested on a single AS/400 platform. It seems clear that Notes and Domino can easily support the information handling of the entire organization provided sufficient system resources (e.g. computers and network systems) are used. In addition, Notes from version 4.6 onwards integrated supports for internet protocols including HTTP, POP3, IMAP, NNTP and more. This make Notes the true applications server for the Internet.

The client, as claimed by the authors, has been split into the Admin client, the Notes client and the Domino Designer; each with different magnitude of authorities and tasks. And while Notes client is available in various operating platform, the user interfaces are very similar. This allows seamless switching from one system to another.

The connectivity of Notes and Domino is probably one of its greatest strengths. The information can be transferred over LAN, WAN, the Internet as well as phone lines.

Domino servers can communicate, transfer, synchronize database with each other. The process of exchanging information in the database is known as 'replication'. The users use Note clients to connect to the Domino server's database, with a click of button, to exchange information, receive email and etc.

Basically, there are 2 types of Domino Server; *Hub* and *Spoke* servers (called after its similarity to the vehicle wheel). The hub servers contain all the databases used by the spoke servers. The replication only happens between hub and spoke servers (never between spokes) and can be commenced by either hub or spoke servers. Generally, the users are only attached to the spokes servers. The diagram illustrated the hub-spoke server topology is given in Figure 2.2.

สถาบันวิทยบริการ จุฬาลงกรณ์มหาวิทยาลัย

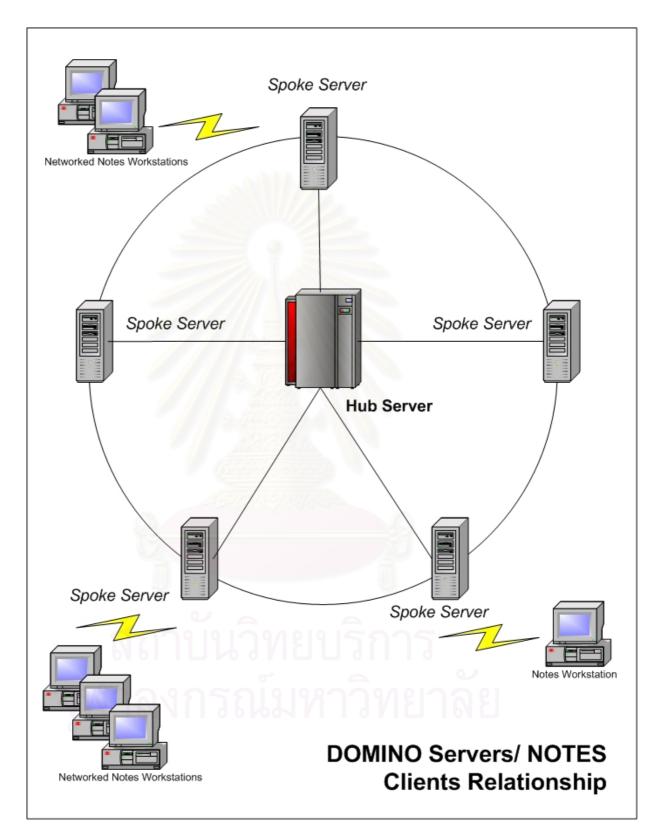


Figure 2.2 Hub-Spoke Topology Source: Lynd, D. & Kern, S. (2000, p.19, Figure.1.3)

In addition, as Notes and Domino is greatly admired, there are quite large supports from third-party developers for the product. All the flexibilities and functionalities somewhat contribute to the leader position of Notes and Domino in the market. The authors also stressed that Notes and Domino is particularly designed to solve problems coexisting in both send and share models of traditional networking environment by integrating a shared database with an email capability and schedule agents that automatically run and take actions as they are pre-commanded. This potentially proposes what is called a 'workflow' solution. The workflow is comprised of 3 'C's; *communication, collaboration and coordination*, where communication is the send model; collaboration is the share model; coordination is people working together to achieve the same goal. The diagram of 3 Cs of workflow is shown below.

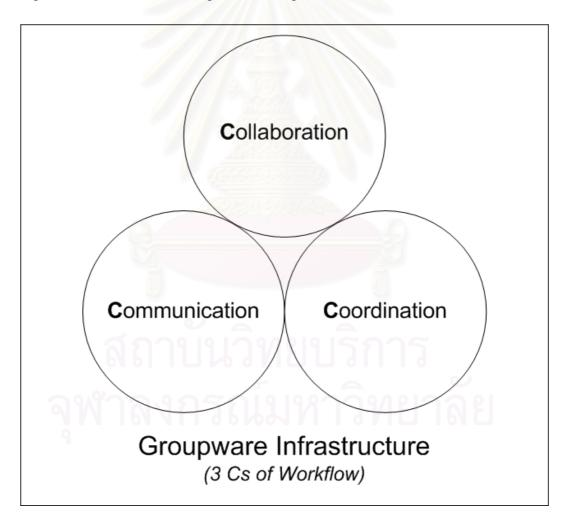


Figure 2.3 3Cs of Workflow Diagram Source: Lynd, D. & Kern, S. (2000, p.17, Figure1.1)

Some of the major features of Lotus Notes and Domino, as indicated by Lynd, D. & Kern, S. (2000), include the followings;

- Notes Clients and Domino Servers: Notes and Domino is a distributed client/ server application communicating via network protocols such as TCP/IP, Apple talk, NetWare SPX and etc. on LAN, WAN and modems. The essence of Notes and Domino is that Domino application and/or databases can be distributed to more than one client or server through the process called 'replication'.
- 2. Domino Databases: Domino Database is quite unique. The distinction between Domino Database and normal relational database is that the database stores documents or records in unstructured form and does not have fixed data field description. This allows Domino Database to store and link various types of objects.
- **3. Replication:** Replication is referred to as a synchronization/ distribution of database from Domino servers to Notes clients and/ or other servers. The users can check *'the replica ID'* to see whether the two databases essentially contain the same information. It is important to note that not all copies of database are in synchronization at all time, however, over time, they will ultimately be.
- 4. Security: The author claims that Notes and Domino utilizes arguably the most secure and advanced encryption scheme RSA (named after Rivest, Shamir and Adelman) developed in 1997. There are 7 levels of accessibility to the database including No access, Depositor, Reader, Author, Editor, Designer and Manager in respective of the level of accessibility granted (i.e. Manager have all the privileges and also can change the access control list, while reader can read documents but not edit or add, for example).
- **5. Integrated E-mail:** Notes e-mail is a great mean to communicate with clients and coworkers. Its supports start range simple text messages, pictures, sounds, file attachments to Internet mail, fax, voice mail messages and etc. Database, document and anchor links embedded within the email are also possible.
- 6. Calendaring and Scheduling: This feature is natively integrated with Notes and Domino. It is possible to access to the calendar and schedule meeting right from Notes clients. With the addition of Group calendar in newer releases

(version 5 and beyond), the group members can share calendars and check each other schedules.

- **7. Remote Access:** Remote access via modems and the Internet from both servers and clients are possible. This permits staffs or officers of an organization to be geographically isolated while using the central resource.
- 8. Domino Web Server: Currently, Domino has the ability to extend the company to one of the largest market places the Internet. The collaboration architecture of Notes and Domino results in always up-to-date information on the web. The security, full-text search capability and many more features for the web are also fully supported.
- **9. Internet Protocol:** Notes and Domino from release 5 onwards has been tightly integrated with the internet. It supports most of well-known protocols, for example, NNTP, MIME, HTTP, POP3, IMAP, LDAP and etc.
- 10. Personal Web Navigator: Looks and performs similarly to renowned web navigators such as Netscape Navigator or Microsoft Internet Explorer, however, Notes offers even more features, for instance, web pages storing in database, Web Ahead downloads that link pages to the depth being specified, Page Minder updating web pages on a pre-determined schedule. The access to the Internet using Personal web navigator can be either through a proxy server or a dial-up connection from the workstation.
- **11. Components:** Lotus components are some small applets such as spreadsheet, chart, drawing component, file viewer, etc. that are put together in Lotus Notes desktop for the ease of usage. The users can use these components directly and the developers can program and distribute them through the network.

In accordance with Brown, K. and Brown, K. with Abrahamson, C. and Brown, K. (2000), the benefits of Notes include;

 The information is kept current: Because notes documents are centralized, easily accessed and systematically revised, the documents will always be upto-date. This allows the organization's decisions that based on the precision of the information to be made accurately.

- 2. The information is kept secure: Users of Notes are required to have 'access level' to the database assigned. This effectively protects the database against unauthorized modifications. The users only see the information they are authorized for.
- **3. Group work is enabled:** Probably the most important benefit of Notes is that it allows a group of people in an organization to use the same information but in different ways depending on each individual needs and preferences. From version 5 and beyond, Lotus Notes integrates the communication modules and various tools (such as e-mail, scheduling, calendaring, etc.) to expand its capabilities as an efficient knowledge management tool. (For more information, see 'Knowledge Management' part of the literature review).

A study in adoption, implementation and use of Lotus Notes in Singapore by Tung, L.L, Tan, J.H., Er, J.P., Lian, K. and Turban, E. (2000) reports the result of a field study of the abovementioned topic conducted in Singapore. The results provide an insight about the adoption process of Notes, its strategic use of Notes and the benefits realized by organizations. The study attempts to relate different types of organizations classified by their culture and technology levels to the perceived impacts of the introduction of Notes.

The major findings are the medium technology type organizations differ significantly from the high technology organizations with respect to the purpose of using Notes in the areas of distributing and providing information, seeking task information from people, giving and receiving feedback on reports or ideas, learning about events and things that interested them and much more. Meanwhile, there were no significant changes for Mechanistic organizations which use more of Notes to monitor and control the progress of projects.

Notes was found to be most beneficial to organizations with medium level of existing technology rather than high technology. Benefits were reported in productivity, communication and reduction of the time needed to reach a decision.

2.4 Searching a Notes Database

As indicated by Brown, K. and Brown, K. with Abrahamson, C. and Brown, K. (2000), Notes offers full-text search capability that let the users search for words, phrases, numbers and data in a single database or even across multiple ones. It is possible to include search criteria such as *and*, *or* and other special operators. The search result can be ranked based on the relevancy to the keyword being used and also sorted by date. According to Eurospider Information Technology (2004), the relevancy system outperform the search engine using Boolean operator such as *and*, *or*, etc. in terms of the precision and the recall of the results.

However, there are some limitations to the full-text search of Notes. For example, it is not possible to locate a text that is new or has been updated since the database was last indexed or the text that is not located in any document but appears in a view (such as column headings). Therefore, unless the last full-text index has been deleted and the latest one is re-created, any newer files or information updated after the last full-text index will not be appeared in the search result.

In addition, Notes also offers various search conditions to help target the desired document. These conditions are as followed;

- 1. Searching by Field
- 2. Searching by Date
- 3. Searching by Form
- 4. Searching by Form used
- 5. Searching by Folder
- 6. Searching by Words and Phrases
- 7. Searching by Author

2.5 Survey Research Methods

According to Adams, G.R. & Schvaneveldt, J.D. (1991), the main characteristic of survey is the data would be gathered from a sample (usually on random basis) or specific population, often by research methods such as questionnaire, interview or telephone survey at a specific point in time. Unlike experiment research design, the researchers basically have no control over independent variables. Another important aspect of survey strategies is that there is an attempt to generalize the findings.

Methods

Two following basic methods for survey are mentioned in a recent Paul Oliver's book, *Research*. (1997, pp. 86-95);

- **Interview** (administered by researcher)
- Self-completion questionnaire (distributed by mail or by hand)

The *face-to-face interview survey* can be costly and times consuming, however, the researchers are able to put the answers in right categories when the respondents provide answers that are not the ones of the possible coded responses offered.

The interviewers can also clarify the questions if needed. Moreover, with the present of interviewers, the respondents are encouraged participation and involvement.

However, as Robson, C. (1997) pointed out that data collected might be affected by the interactions or interviewers/respondents and characteristics of interviewers such as personality and skill. There may also be the bias caused by the interviewers through verbal or non-verbal indication 'correct' answers. The respondents, in some situations, might feel uncomfortable to express what they actually think. The survey format that we are probably most familiar with is the use of questionnaire that respondents will have to complete by themselves. Denscombe, M. (2000) indicated that *postal surveys*, in essence, involve a large-scale mailing to the target populations. There is no any personal contact between the researchers and respondents and also the respondent would not receive any prior notification of the arrival of the questionnaire. The topic(s) and the length of the questionnaires will have great effect on the response rate. Sensitive subjects are likely to bring the response rate even lower.

Normally, the response rates of postal questionnaires are about 20%. Therefore, very large mailings are used to ensure that a low response will still supply sufficient data.

To ensure the effectiveness of the questionnaire, Oliver, P. (1997) recommended to undertake a 'pilot study' which is the trail run of questionnaire with the respondents that similar to the target population to make sure that they understand the questions or having any difficulty with the instructions. This help the researchers to see and pick up any design faults within the questionnaire and fix the problem.

Besides, Denscombe, M. (2000), mentions that the *literature survey* and classic social surveys, *observations*, are some of the available options. The aim of documents surveys is for the researcher to review and look through as much as possible of the existing sources related to the topic of research. Business and economic forecasts rely heavily on document-based data (such as company reports and financial records). In terms of observations, the author make a point that surveys are not only asking people what they do but can also *observe* at what they actually do.

Another way of doing survey is to use e-mail. Rowland, R. (2000) claimed that even if the *e-mail interview* cannot substitute in-person or telephone contact, it is often useful to employ when pre-interview of a source that will be meet in person later is expected. Once contacting people via e-mails for a couple of times, it becomes easier to contact them by telephone. This effectively defeats unwillingness and rejections from a person to the one he/she does not know (often called 'cold call barrier').

Advantages

Denscombe, M. (2000, pp. 27-28) claimed that survey approach has advantages and disadvantages as followed;

- *Empirical data are provided*. This is due to the nature of survey research that tends to focus on data more than theory.
- *Wide and inclusive coverage*. This also means that the findings on good survey research can be generalized easier than the results from other approaches.
- *Surveys produce quantitative data*. Surveys are very helpful in doing qualitative research as the data can be subject to statistical analysis.
- *Produce a huge pile of data*. Surveys can be done with fairly low cost and produce a huge pile of data in a short time.

Disadvantages

- Detail or depth of the data. This is a drawback of must be realized by researchers. Often, the survey researches are in large-scale, it is not possible to get much detail for the data. If detail or depth of the study is required, then 'case study' is what to select.
- *Accuracy and honesty of responses.* Researchers are unlikely to know that the respondents tell them what they really feel.

In addition to this, the design of survey, if not carefully prepared, will cause researcher some problems about validity as Robson, C. (1997, pp.125-8) pointed out that if the questions are incomprehensible or ambiguous, the exercise is obviously a waste of time. This is the problem of *internal validity* where are not obtaining valid information about the respondents and what they are thinking, or how they are feeling.

If the sampling is faulty, this produces an *external validity* problem such that we can't generalize our findings.

Another point that the author mentioned is that the data collected by survey will be affected by the respondents' characteristics (such as personality, memory, motivation etc.). In case of telephone interview, even it shares many advantages with face-to-face interview, but lacking of visual contact can lead to misinterpretation of data.

2.6 Bias, Reliability, Validity and Ethical Issues

Bias

Bias, as said by Bennett, L. (2004), is an unknown or unacknowledged error created during the design, measurement, sampling, procedure, or choice of problem studied. Some examples of bias in research may be that people tend to give socially desirable answer, which sometimes is not what they really have in mind (and this often beyond the researcher's control) or the way the question was asked by the research leads to certain result, etc. In addition, he pointed out the difference between quantitative and qualitative research in terms of bias that in qualitative design, the researchers explicitly acknowledge bias while in quantitative design, and the researchers attempt to eliminate it.

In terms of writing a research project, Schoolcraft College Writing Fellow (2004) (www.schoolcraft.edu) stressed that bias in writing the project is often created when the researcher only consults one side of an issue regardless of the credibility and honesty of the sources used. Therefore, proper research writing should consist of various sources from various perspectives. Noted that the word used in writing might also creates bias. For example, words like manpower or mankind may make a sentence sexually bias, etc.

Reliability

Oliver, P. (1997) claimed that when doing research, if the result can be repeatedly found using the same structured approaches, that means the research is reliable, hence the reliability of the result. It is, although, very hard to obtain the consistency or reliability of the results even if in laboratories. It is certainly much harder in social-science context, involving human being studied. Methods such as observation or interview tends to give low level or reliability because of the differences in a way each research observe, 'observer effect' and the influences the interviewers might have over the interviewee (respectively).

Litwin, M. (1995) stated that the reliability of the survey instrument can be assessed in the following forms;

- **1. Test-retest:** measure the stability of response over times, in the same group of respondents.
- 2. Alternate form: use differently worded questions to obtain the same information about a specific topic.
- **3.** Internal consistency: measure how well several items in a scale vary together in a sample.

Questionnaire seems to provide most reliable data, however, that depends largely on the way the questions are structured; close-questions lean to have more reliability than the open-question in which respondents have to write down a paragraph of answers.

Validity

Litwin, M. (1995), Oliver, P. (1997) and Black, T.R. (1999) are all agree that the research is valid because it has measured what it was intended to measure. To secure the validity of research project, the author recommended that the researcher measures an event using a number of ways and see if the results are the same. Litwin, M. (1995, p. 33-45) indicated that there are 4 types of validity as followed;

- **1.** Face: casual review by colleagues, for example, of how good an item or group of items appear
- 2. Content: formal expert review of how good an item or group of items appear
- **3.** Criterion: measures how well one instrument stacks up against another instrument.
- 4. Construct: theoretical measure of how meaningful a survey instrument is.

According to Oliver, P (1997), Validity check, same as checking the reliability, is very difficult especially when it comes to measure humans as their attitudes or believes are always changed or developed each day. The environment might have been changed at the time of re-checking the validity. The key point here is if the method of data collection used is normal in respondents' life, there are prone to be less effects caused by that process of data collection.

Ethical Issues

As Farr, J. & Seaver, B. (1975; cited in Adams, G.R. & Schvaneveldt, J.D. 1991, p. 32) stressed, sometimes research procedures can cause invasion of privacy, physical and psychological discomfort to the people involved. For example, asking the users to comment upon the search system designed by the administrator whom they are familiar with may result inaccurate responses possibly caused by sympathy when people commenting someone they know in person. Therefore, great care should be taken, if the reliability and accuracy of the data is expected.

CHAPTER III

Background of the Organization and the Case Study

In the previous chapter, the considered theories such as Knowledge Management, Product Data Management, Lotus Domino Document Manager, Lotus Notes, and Satisfaction Measurement with their related literatures were discussed. There are many advantages and much benefits of deploying the Product Data Management in an organization which can be a strong foundation of Knowledge Management. In this chapter, the background of the organization and the AT Biopower Project were discussed.



สถาบนวทยบรการ จุฬาลงกรณ์มหาวิทยาลัย

3.1 Background of the Organization

Electricity Generating Authority of Thailand (EGAT) was formed on May 1, 1969, by the merging of three former regional electricity authorities-Yanhee Electricity Authority (YEA), Lignite Authority (LA) and Northeastern Electricity Authority (NEA). EGAT is presently Thailand's state owned enterprise.

EGAT Vision

• To be the ASEAN Power Grid center and the region's leading company in energy and related businesses.

EGAT Mission

- To generate, acquire, transmit electric energy to the Metropolitan Electricity Authority (MEA), the Provincial Electricity (PEA), other electric energy consumers under the law thereon and neighboring countries.
- To undertake various activities concerning electric energy. Energy sources deriving from natural resource for the production of electric energy and other activities which will promote the purposes of EGAT.
- To undertake businesses concerning electric energy and other businesses concerning with the activities of EGAT, or collaborate with other persons for the said activities.
- To produce and sell lignite, or collaborate with other persons for the said activities.

EGAT Business

1. Generation



EGAT presently builds, owns and operates several types and sizes of power plants across the country with a combined installed capacity of 15,000 MW, accounting for about 59 percent of the country's 25,602.8 MW generating capacity.

EGAT also purchases electric power from private power companies and neighboring countries.

2. Transmission



EGAT develops, owns and operates the national transmission network which boasts one among the most reliable and efficient network in the region. Its grid system which covers the entire country mainly operates at 500 kV, 230 kV and 115 kV voltages; EGAT's power system operation is divided into five geographical areas: metropolitan, central, northeastern, southern and northern regions.

3. Energy Sales

EGAT is obliged to supply and sell virtually all of the energy output from its own generation facilities and from private power sources to two distributing authorities, namely the metropolitan Electricity Authority (about 35% of the total supply) and the Provincial Electricity Authority (about 63%) which then deliver electricity to the users across the country.

4. Other Service Businesses

EGAT has been striving to create added value from its decades of expertise and existing resources. In addition to its mission of providing the quality power supply service countrywide, EGAT has now been offering a variety of energy related services to industrial and business sectors. Its scope of service ranges from engineering, operation and maintenance, construction, survey, testing, chemical to information technology services.

Source of Information: (www.egat.co.th)

EGAT has continuously been undertaking accelerated organizational development and improvement, and is fully prepared to step forward as the Thai leading organization in the energy business, supporting the Government policy which envisions Thailand to be the energy hub of the region, and enhancing energy security of the country and of the region. EGAT is also determined to develop and streamline its overall operations and optimize the utilization of its resources to provide the high quality energy service by international standards at a competitive price.

To show the direction of the country's future energy development, the electricity supply industry (ESI) must be reformed. EGAT has continuously prepared itself to be more streamlined and readily adapt to its future role and the changing industry. Presently, EGAT is divided into 11 units: six Business Units (BUs) and five Operative Units (OUs). Six business units comprise with Transmission System Business, Generation Business I and II, Maintenance Business. Engineering Business and Fuel Business. Five operative units comprise with Policy and Planning, Account and Finance, Administration, Construction, and Hydro Plant. The EGAT organization chart is shown in Figure 3.1.

สถาบันวิทยบริการ จุฬาลงกรณ์มหาวิทยาลัย

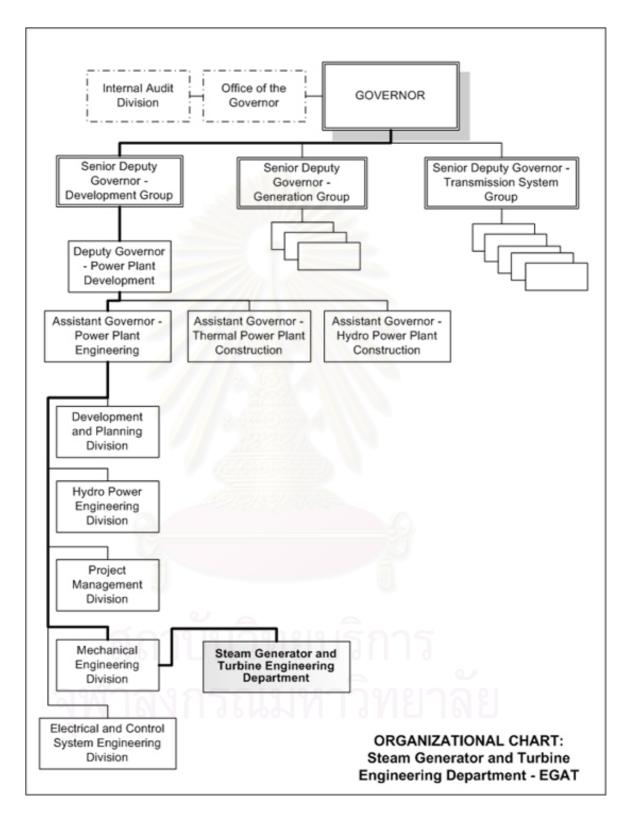


Figure 3.1 EGAT Organizational Chart

3.1.1 Mechanical Engineering Division

Mechanical Engineering Division (ME) is a division under Engineering Business Unit. The main responsibility of ME Division is to be responsible for the project proceeding of mechanical engineering, chemical engineering and pollution control, and nuclear power engineering from the very beginning including the preliminary study, technical feasibility study, preparation of technical specification, cost estimation, bids tendering, bidders' technical specifications evaluation, negotiation and contraction, design, engineering design consideration, and commissioning and performance tests. The goals of ME Division are;

- Controlling the management and operational cost to be financially effective.
- Improving the quality of mechanical engineering projects and controlling the projects to be conformed to the international standard and to be finished on time.
- Developing data for mechanical design analysis.
- Procuring and developing the technology which is best suited for each project.
- Increasing or maintaining the customer satisfaction level of the customers to be in good position.

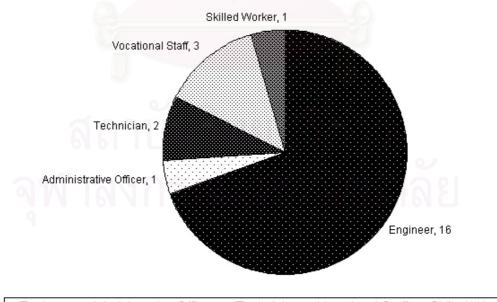
Mechanical Engineering Division is divided into 4 departments which are Steam Generator and Turbine Engineering Department, Nuclear Power Engineering Department, Chemical Engineering and Pollution Control Department, and Mechanical Equipment Engineering Department.

3.1.2 Steam Generator and Turbine Engineering Department

Steam Generator and Turbine Engineering Department is a part of the Mechanical Engineering Division. The responsibilities of the department cover the overall operational activities in mechanical engineering, steam generating system, steam turbine & gas turbine and auxiliary system, and other related equipments. The responsibilities include;

- The technical feasibility study and technical analysis of various equipment of the power plant.
- Preparation of the bidding documentation.
- Providing the technical advice on technical specifications, standard specification and much more for internal and external customers.
- The evaluation on the bidding documents before the transfer to the next related department.
- Manage and control the budget and expenses to be financially effective and fully utilized.
- The effective management on the responsibilities and also the conduction of the appropriate technology which be able to help the operations of the department.

There are 23 employees working in Steam Generator and Turbine Engineering Department. The Figure 3.2 shows the amount of employees classified by branch of knowledge.



Classification of Employees of Steam Generator and Turbine Engineering Department

Engineer Administrative Officer Technician Vocational Staff Skilled Worker

Figure 3.2 Classification of Employees of Steam Generator and Turbine Engineering Department

3.2 Background of the Case Study (The AT Biopower Project)

According to the huge impact of increased oil price in the countries worldwide has been increased and the increased demand of energy power, Ministry of Energy of Thailand decided to promote the utilization of renewable energy and the Bio-fuel production in the country. There are good responses from private companies and state enterprises to follow the government plan.

AT Biopower (ATB) is a Thai company developing power plants fueled by rice husk, the by-product of Thailand's largest agricultural industry. The ATB Company intends to construct a rice-husk fired electric energy generating plant in Pichit, Thailand. With a power production capacity of approximately 22 MWe (gross), the Generating Unit shall comprise one power block consisting of one biomass fired boiler, a single condensing steam turbine and a generator, and all necessary auxiliary equipment associated with this type of plant. The primary fuel will be rice husk, which will be supplied by the ATB Company, and electric power will be sold to the Electricity Generating Authority of Thailand (EGAT) under EGAT's Small Power Producer (SPP) Program.

The Figure 3.3 shows the model of the standard ATB rice husk fueled power plant. The actual power plan is the cluster of buildings in the center. In the back are stockpiles of rice husk.



Figure 3.3 Model of the Standard ATB Rice Husk Fueled Power Plant *Source: www.atbiopower.co.th* (2004)

The scope of work of EGAT to AT Biopower consists of Engineering and Field Service only. Steam Generator and Turbine Engineering Department is responsible for checking the drawings and technical information documents received from the contractor of AT Biopower (ELECTROWATT-EKONO Co. Ltd.). The contract between EGAT and ATB was signed on 4 March 2004. More details of the AT Biopower Project are shown in Table 3.1.

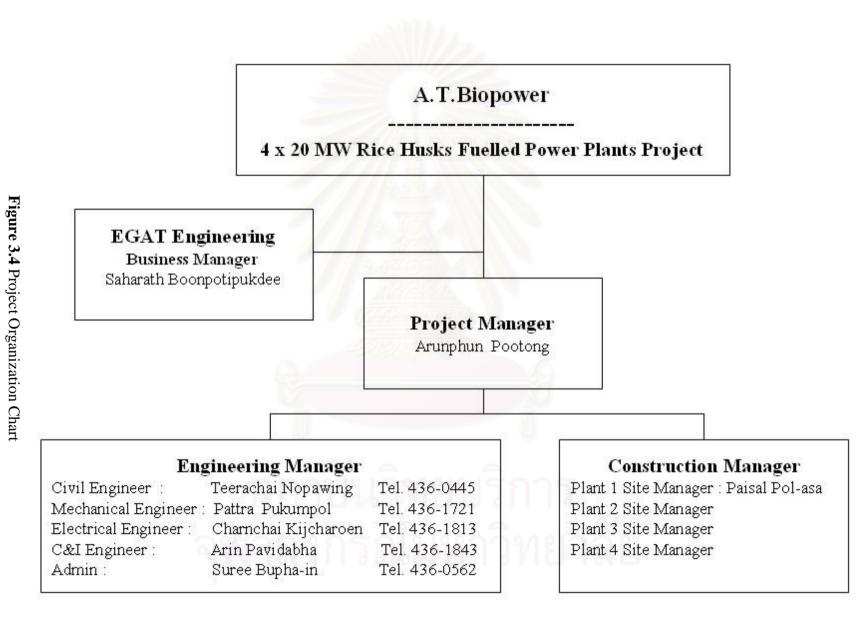
Location:	Central Thailand
Project description:	To build, own and operate thermal power plants fueled by rice husk
Plant technology:	Steam boilers specially modified to burn rice husk, based on technically mature and commercially proven technology
Fuel:	Rice husk
Transmission:	Through a 115 kV Provincial Electricity Authority (PEA) line connected to the national grid
Sales of electricity:	Through long-term Power Purchase Agreements (PPAs) with the Electricity Generating Authority of Thailand (EGAT) under the Small Power Producer (SPP) program
Sales of steam:	For paddy drying
Project company:	AT Biopower Co. Ltd.
Project sponsors:	Al Tayyar Energy Ltd., Private Energy Market Fund L.P., Finnish Fund for Industrial Cooperation Ltd., Flagship Asia Corp., Rolls-Royce Power Ventures Ltd.

 Table 3.1 AT Biopower General Information

The objectives of purchasing electricity from SPPs are

- 1. To encourage participation by SPPs in electricity generation
- 2. To promote the use of indigenous by-product energy sources and renewable energy for electricity generation.
- 3. To promote more efficient use of primary energy.
- 4. To reduce the financial burden of government investment in electricity generation and distribution.

4 x 20 MW Rice Husks Fired Power Plants Project: Owner Engineering Services



40

3.3 Current Product Data Management (PDM) System

In the past, Engineering Business Unit of EGAT typically encounters the problems about using stored information or knowledge as they were kept by various persons in various departments.

Engineering Business Unit has applied the concept of 'Product Data Management' (PDM) throughout the projects as it is capable of storing any kind of electronic documents and is the foundation of Knowledge Management (KM). The PDM system is used as the Engineering Document Management (EDM) in Engineering Business Unit. The system was developed under the Domino Document Manager Program as a *Central Server* and Lotus Notes Release 6.5 as a *Client* to manage the documents related to engineering works of several projects such as correspondence, electronic mail (e-mail), drawing, technical information, contract, minute of meeting, and etc.

The advantages of PDM system described above are as follows;

- The amount of documents in form of hardcopy can be reduced since all documents are stored in the server in form of electronic files instead.
- All documents are stored in the central server (Data Vault) which its hard disk can operate in RAID (Redundant Array of Independent Disks) mode. RAID system may contain several hard disk units working in conjunction with hardware controller and software. The benefits of RAID system are the increased speed and high reliability of document storage and retrieval. Normally, RAID system is capable of repairing failed hard disk automatically without interrupting main activity.
- Users can search for the documents from various projects easier.
- The duplication of document storage can be eliminated.
- The documents are more secured because all electronic documents were controlled by the Data Encryption process.

Item	Process	Contractor	Project Admin.	Discipline	IT Group
1.	Send E-Mail with attached documents				
2.	Storing E-mail and attached documents in EBU Library				
3.	Submit for reviewer				
4.	Detach the document for reviewing or editing.				
5.	Complete review			▼	
6.	Change the document's profile				
7.	Scan the document at size A0	-	Scan A0	Yes	•
8.	Scan the document at normal size (A4)	ารบาย เกิดเห	No V	2	
9.	Storing the document and outgoing E-mail in EBU Library	NI 19			
10.	Sending E-Mail with attached document back to contractor				

Whenever the Project Administrator (can be one person or a team) receives the electronic mail together with its attached documents such as technical specification, commercial contract, drawings, and so on from the contractor, the Project Administrator will classify the documents regarding to the 'Title' of the document and the 'Project Numbering System' submitted by the contractor that used to help the Project Administrator to store the document in PDM's database more accurately. Then the Project Administrator will store the electronic mail and attached document into the EBU Library and then the electronic mail and documents will be sent to the involved engineering group (Project Management Group, Mechanical Engineering Group, Electrical Engineering Group and Control & Instrument Engineering Group) so that they can review or edit those documents.

However, during the reviewing or editing process, the system will send the 'warning e-mail' to the one who has not submitted the reviewed/edited documents in time. After receiving the warning e-mail, the related engineering group must complete reviewing and editing process and must immediately submit the documents to the Project Administration in order to set the documents' profile and then scan all documents (in case of hardcopies) before sending the documents back to the contractor with outgoing e-mail. All incoming and outgoing e-mails, the attached documents from the contractor and the revised documents from engineering group will be stored into the database of Product Data Management System in EBU Library. The users can search for all stored documents which are already classified into proper project names and document types. More details of document storage will be discussed in next chapter.

จุฬาลงกรณมหาวทยาลย

CHAPTER IV

Product Data Management's Search System Analysis

In previous chapter, the background of the organization and the case study was studied. The existing Product Data Management of the Engineering Business Unit also was explained. There are a lot of benefits found from the Product Data Management. However, as mentioned earlier, there are some problems occurred in storage system and search system which cause the delay of the routine work and loss of the project.

In this Chapter, the document storage system and the PDM's search system were analyzed thoroughly. The current problems of both systems were also determined.

สถาบันวิทยบริการ จุฬาลงกรณ์มหาวิทยาลัย

4.1 Current Document Storage System

Currently, there are two main procedures to store the engineering documents used in the overall projects.

- For old projects, all the original engineering documents are mostly in the form of hardcopies. To save/store them into the PDM's server, all documents have to be scanned and saved in form of "PDF File" into EBU Library. The documents are classified into type of the document and field of the engineering to make it easier for users to find out.
- 2. For new projects, all engineering documents from the contractors are mostly in the form of electronic files. Due to new EGAT's regulation, the contractor shall submit all project documents in the form of electronic files instead of papers. Whenever the contractor sends the document via electronic mail, the document needs to have its own specific code (project numbering system). Project numbering system document generated by the contractor must be submitted to the project administrator before the contractor sends the first document. Project numbering system will help the project administrator to grouping the coded documents.

The current document storage system is shown by Figure 4.1.

สถาบันวิทยบริการ จุฬาลงกรณ์มหาวิทยาลัย

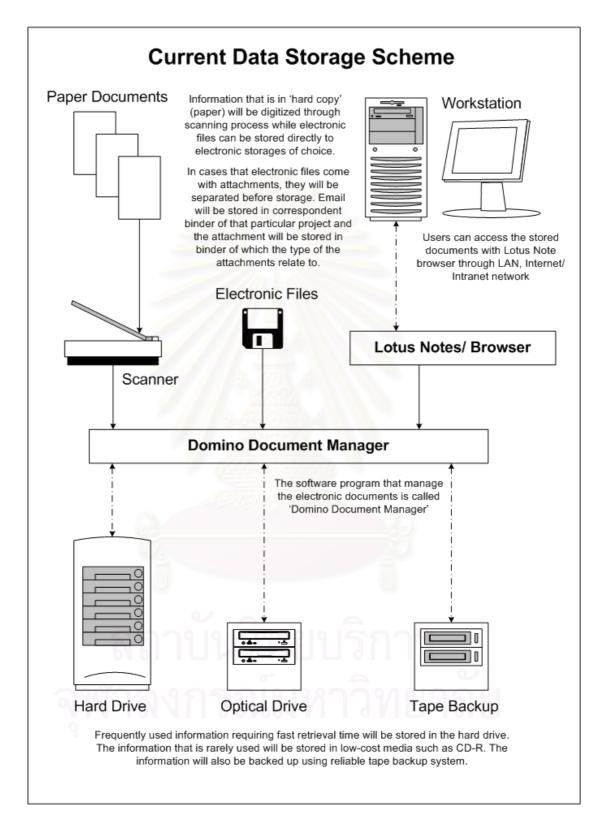


Figure 4.1 Current PDM's Document Storage System

However, the project administrators of each project are not from the Engineering Division but from the Project Management Division of Engineering Business Unit. Normally, the position of the project administrator is selected from the expertise of the English Language of an individual rather than the engineering background. Without engineering background, therefore, the management of document storage cannot be done effectively. Many problems found in many projects related to the ineffective storage system. The major problems of the PDM's document storage system are listed as follows;

- Some documents were not stored in the right place. (i.e. Mechanical Drawing is saved in ME/ Technical Specification binder).
- The details of the document inside are not match to the Title and Description of its document's profile.
- The latest version of document is not updated instantly and is not saved in the same binder of previous version. This causes a big problem when the user needs to use the latest version.

To store the documents from several projects, there must be a standard format of the document storage process. Presently, the Domino Document Manager is built on the familiar storage metaphor of a library or multiple libraries that are comprised of file rooms, file cabinets, binders, and documents. The library structure for the AT Biopower Project is illustrated in the following diagram. In this case, the AT Biopower Project is named as **'L77 Rice Husks Fired Power Plant'**.

จุฬาลงกรณมหาวิทยาลย

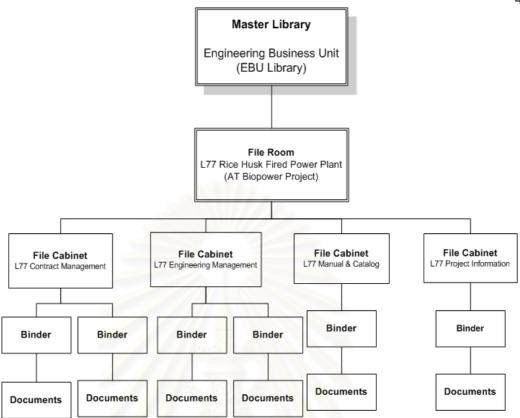


Figure 4.2 Library Chart for the AT Biopower Project

The documents of the AT Biopower Project have been classified into five main file cabinets (as shown in Figure 4.3) which are;

- Nakornpatom Site: Storage of documents for Nakornpatom Site
- Contract Management: Storage of contract documents.
- Engineering Management: Storage of engineering document such as correspondence, drawing, minute of meeting, technical information.
- Manual & Catalog: Storage of manual and standard catalog.
- **Project Information**: Storage of general documents about the project.



Figure 4.3 The Structure of AT Biopower File Cabinets

It is very important for the Project Administrators and users to understand the definition of PDM's document storage metaphor. Project Administrators needs to know where the right place to save each document is. Users must also understand the storage structure and its functions which can help the users to find the documents they need more precisely.

- Library: The Library is the entry point into Domino Document Manager. There can be multiple libraries within one domain. The library is the main view or home page, from which users can navigate the storage system, perform searches, list and override checked-out documents, and etc.
- File Room: File room provides a way to logically group individual file cabinets to facilitate navigation. All file cabinets are contained in a file room. In this case, file rooms are used for categorized documents.
- File Cabinet: File cabinets provide a way to logically organize and manage binders and documents.
- **Binder:** A Binder is a container within a file cabinet that logically groups related documents together. The binder points to a particular document database within the file cabinet and uses a view to show a listing of its associated documents. Profile data is associated with every binder to facilitate organization and retrieval of its associated documents. This type of data includes: Title, Description, Reference, Type, Issued Date, Returned Date, Revision, Status, and etc. However, profile data can be different for different binder.
- **Document:** A document is a container for the information that Domino Document Manager manages. The information stored can be a MS-Office file,

PDF file, AutoCAD file, and etc. Each document also has profile data that facilitates document organization and retrieval. Profile for different type of document can be different.

Currently, the documents of each project were stored into binders of each file cabinet. For example, the Engineering Management File Cabinet consists of 6 binders which are correspondence, drawing, minute of meeting, miscellaneous, technical information and not categorized as shown in Figure 4.4. In each binder, the documents are categorized by engineering discipline such as, C&I (control and instrument engineering), CE (civil engineering), EE (electrical engineering) and ME (mechanical engineering).

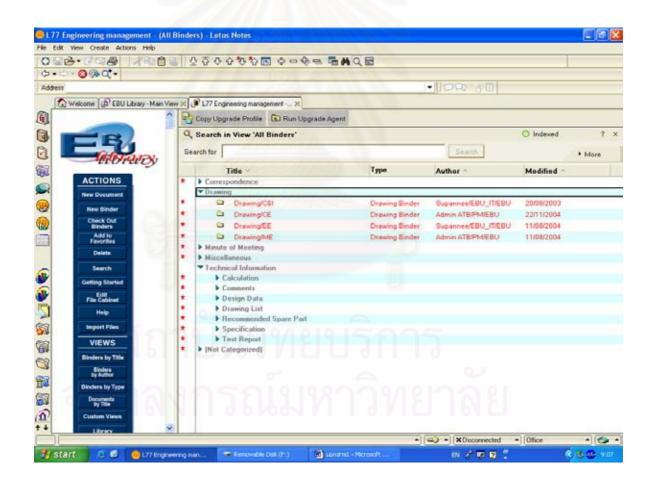


Figure 4.4 Document Binders of Engineering Management File Cabinet

However, this thesis will consider only the documents stored in Drawing/ME Binder and Technical Information Binders (Calculation/ME, Comments/ME, Design Data/ME, Recommended Spare Part/ME, Specification/ME, and Test Report/ME) of the AT Biopower Project as already proposed in the scope of the thesis.



สถาบันวิทยบริการ จุฬาลงกรณ์มหาวิทยาลัย

4.2 Current Product Data Management's Search System

Presently, there are 3 different modes available for users to perform search which are simple search, advanced search and search by keyword. Simple search and advanced search are the "Full-Text Search". Search by keyword, the user performs search manually by selecting the interested file room (project), file cabinet, binder, and then search for the documents. The functions of those three search methods are suitable for different type of users. However, the search system must work efficiently in any kind of situation.

According to Domino Document Manager Users' Guide (1999), full-text searching allows users to search the text of the document attachment (provided it is text-based) as well as the document profile. On the other hand, the user can search only the words written in the binder profile only such as title, description, issued date, and so on. Therefore, the search results from the full-text search are a lot more than a search by keyword. To narrow the field of results, the advanced search must be developed by increasing a new search option.

Before moving to the problems of the PDM's search system, the background and the functions of 3 search system of the PDM should be described.

4.2.1 Simple Search (Full-Text Search)

In a simple search, user provides a text string, or words, to search for the documents. To perform a simple search, user must select a "Search" button at the left-handed menu bar. If the user does not select the file room (project name) in library's main view, the system will ask the user to select the project. Users can search across multiple file cabinets they can access within the library and receive a single view of the results or they can select the project they are interested in. After select the file cabinets, users can perform a simple search by specify words or a text string. Every documents in the selected file cabinets whose detailed data, document profiles, binder profiles compose of the provided words will be shown in the search results. It can be

File Edit View			• • B	I≱∉≣⊞≣		2 M V I			not know where to search is not directly responsible	users who have	normally large.	search results. Unfortunately,
	n Query Save Query re to Search Search in all file cabine Search in selected file C Selected File C	Save As M Delete ts you can access (16; cabinets only	Ŋ.	nced 🕼 Start Sear	ch				not know where to search and the one who would like to search for the project he/she is not directly responsible for.	a limited time. It might be	Therefore, the functions	Unfortunately, the amount
	C Search in C Search in Limit the number of	documents only		8::*					o would like to search for t	useful for a new user or b	of the simple search are not suitable for the	the amount of search results from simple search is
1 2 1 ↓ ↓ ↓ ↓ ↓ ↓ ↓ ↓ ↓ ↓ ↓ ↓ ↓	Only search for these -No Type- Application Archive Sar	nple	<u>ตาสาร</u> 3	 ອຸ່ມລາກຣໃຫ້ 	A) (式 Adobe Acro	X Disconnected) [Office	▼ ▲ (🐼 ▲) ∢ 🐠 10:01	the project he/she	or beginner who does	suitable for the	ple search is

4.2.2 Advanced Search (Full-Text Search)

By using Advanced Search, user can reduce the number of hits by creating a very customized search string or words to narrow the field, as well as limiting the search to selected file cabinets. The method to select the file cabinet is similar to simple search. Users can select all file cabinets they can access or select only the interesting file cabinet.

Advanced search allows users to refine their search by specifying a list of words and a specific date for the document they are trying to locate. However, the Users Interface of advanced search is not friendly for the users. The system requires a good search background from the users. The beginner or new user cannot perform a search since they do not know how to start and where to start. Therefore, current advanced search are not popular among users. Advanced search is suitable for the one who has a good background of search engine or the one who already passed the training system of the PDM system.

When the search is completed, users are presented with a list of the documents that met the criteria. Users can then select any of those documents to work on – open, edit, check out, delete, move, and so on. The amount of search results of the advanced search is quite less than of the simple search. However, the amount of the results is still large (over a hundred). This is because of full-text search (search throughout the details in every document) and the constraints of the search (only search by word and search by date). The user cannot specify the type of the document that will help to locate the document more precisely and also help to narrow the field. This can point out that the advanced search system needs the improvement.

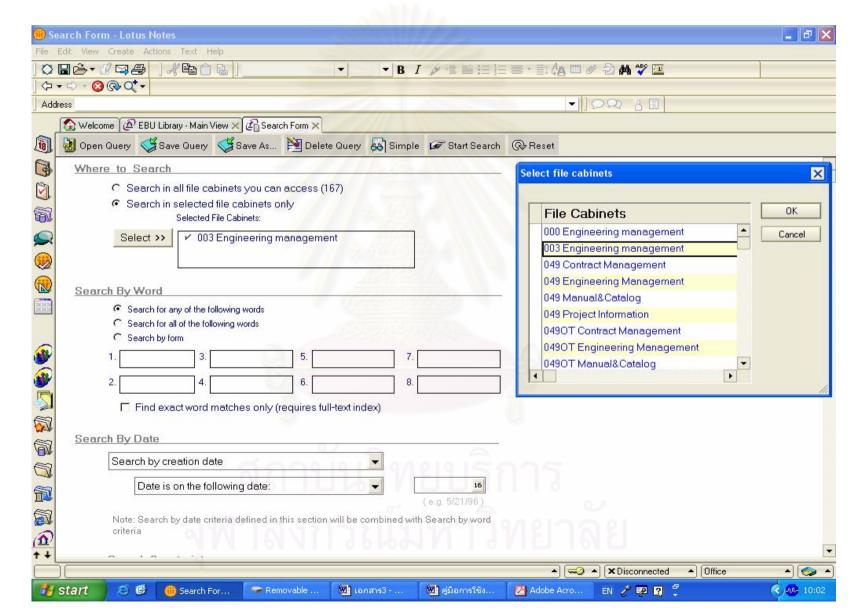


Figure 4.6 Advanced Search Users Interface

55

4.2.3 Search by Keyword

The last method is the search by keyword. This kind of search is quite easy to perform for anyone who knows well about the documents structure inside the project such as the engineer who directly works with that project or the user who is the project discipline. Users can select the file cabinet from the main view of the EBU library and then locate the binder where the document is belonged to. Users can provide a specific word, or words, or text string to specify the search results in "Search For" dialogue box. Then click "Search" button to start search.

Even though this kind of search seems so easy for the users, the users have to be sure about the location of the document they need to search for. Search by keyword cannot search inside the document details. It only searches on the document profiles. The search results will show the documents which met the criteria in the selected binder. The problem of this kind of search is that the document's description dose not contain the keyword that user provided. For example, user would like to search for the documents about "Boiler", the boiler document whose description does not contain 'Boiler' text will not be retrieved and shown in the search results. This problem leads to the inaccurate of the search system.

สถาบันวิทยบริการ จุฬาลงกรณ์มหาวิทยาลัย

~ · · · ·	Q@Q*+						
Address					Q 8 🗉		
🚺 🟠 We	elcome 🙆 EBU Library	• Main View 🗙 💷 L77 Engineering management	🗙 🗊 L77 Engineering manag	ement 🗙			
i) 🗐 🛛	lose Binder 📃 Bin	der Profile 😽 Edit/View 📑 New Documen	t 💩 Check Out Documen	its 🗙 Delete Docum	ents 🛐 Forward	Preview	
	earch in View 'Dra					O Indexed	
J ·	learch in view Dra	wing/ME				Undexed	
🗿 Sear	ch for				Search		• More
1	Title	Description	Reference N ^ Type	Plan E ^ Issued D 4	Returner	Status	Modified
*	PCT-001-204	91 T/HR Rice Hull Fired Boiler, P&I Diagram Fi	ETG-300315 PCT Review	30/09/2004	26/10/2004 F	No Exceptions	26/10/2004
* *	PCT-001-205	91 T/HR Rice Hull Fired Boiler, P&I Diagram B	ETG-300315 PCT Review	30/09/2004	26/10/2004 F	No Exceptions	26/10/2004
* ا	PCT-001-206	91 T/HR Rice Hull Fired Boiler, P&I Diagram B	ETG-300315 PCT Review	30/09/2004	26/10/2004 F	No Exceptions	26/10/2004
X	PCT-001-207	91 T/HR Rice Hull Fired Boiler, P&I Diagram B	ETG-300315 PCT Review	30/09/2004	26/10/2004 F	No Exceptions	26/10/2004
🕲 \star 🛛	PCT-001-208	Preliminary P&I Diagram Ash System	ETG-300315 PCT Review	30/09/2004	26/10/2004 B	Exceptions No	26/10/2004
*	PCT-001-209	P&I Diagram Atmospheric Blowdown Tank	ETG-300315 PCT Review	30/09/2004	26/10/2004 D	Exceptions No	26/10/2004
*	PCT-001-210	P&I Diagram Utility Service and Instrument Air	ETG-300315 PCT Review	30/09/2004	26/10/2004 C	No Exceptions	26/10/2004
*	PCT-032-941	General Arrangement for Rice Husk Grinder Sy	ETG-300315 PCT Review	30/09/2004	08/11/2004 B	Exceptions No	12/11/2004
🔬 📩 🗌	PCT-032-941	General Arrangement for Rice Husk Grinder (S	ETG-300315 PCT Review	30/09/2004	08/11/2004 B	Exceptions No	12/11/2004
*	PCT-032-941	General Arrangement for Rice Husk Grinder (S	ETG-300315 PCT Review	30/09/2004	08/11/2004 B	Exceptions No	12/11/2004
*	PCT-032-941	General Arrangement for Rice Husk Grinder (S	ETG-300315 PCT Review	30/09/2004	08/11/2004 B	Exceptions No	12/11/2004
	PCT-027-001	Fire Protection System, Site Plan Lay-out	ETG-300315 PCT Review	01/10/2004	08/11/2004 1	Exceptions No	08/11/2004
	PCT-027-001	Site Plan Layout (Sheet 2 of 2)	ETG-300315 PCT Review	01/10/2004	08/11/2004 1	Exceptions No	08/11/2004
A 1	PCT-027-003	Fire Protection System-Office, Canteen & Work	ETG-300315 PCT Review	01/10/2004	08/11/2004 1	Exceptions No	04/01/2005
a 📩	PCT-027-004	Fire Protection System-Electrical & Control Buil	ETG-300315 PCT Review	01/10/2004	08/11/2004 1	Exceptions No	04/01/2005
	PCT-027-006	Fire Protection System-Rice Husk 1Day Buildin	ETG-300315 PCT Review	01/10/2004	08/11/2004 0	Exceptions No	08/11/2004
3 *	PCT-027-007	Fire Protection System-Weighting Station, Gua	ETG-300315 PCT Review	01/10/2004	08/11/2004 1	Exceptions No	08/11/2004
sa 🗶 👘	PCT-027-008	Fire Protection System: Deluge System-Lube C	ETG-300315 PCT Review	01/10/2004	08/11/2004 0	Exceptions No	08/11/2004
S	PCT-027-009	Fire Protection System: 91 T/HR Rice Hull Fire	cETG-300315 PCT Review	01/10/2004	08/11/2004 0	Exceptions No	08/11/2004
a *	PCT-027-009	Fire Protection System: 91 T/HR Rice Hull Fire	cETG-300315 PCT Review	01/10/2004	08/11/2004 0	Exceptions No	08/11/2004
n *	PCT-028-001	Sanitary System-Site Plan Lay-out, Cold Water	ETG-300315 PCT Review	01/10/2004	08/11/2004 1	Exceptions No	04/01/200

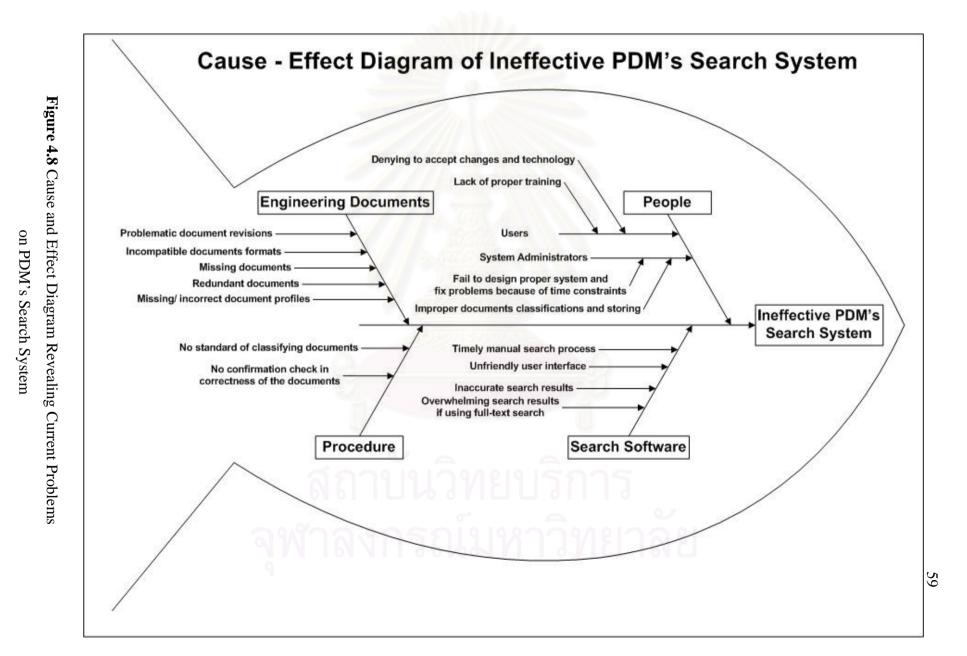
57

4.3 Current Problems of Product Data Management's Search System

Having analyzed the Document Storage System and the current Product Data Management' search system, the problems of the PDM's search system then can be summarized as follows:

- There is no standard for document storage system since the documents are classified by using only the project numbering system provided by the contractors.
- 2. The project administrators, who are responsible for storing the documents received from the contractor at the first stage, have no engineering background.
- 3. Some documents are stored in the wrong place and some are defined in the wrong document type which causes the misunderstanding of the users and the reduction of the effectiveness of the PDM's search system.
- 4. The training course for the PDM's users is not efficiently enough.
- 5. The search user interface is not user-friendly.
- 6. There is no search constrain for user to specify the document type to limit the results in advanced search.
- 7. Search by keyword is good to use to limit the search results but the results are quite inaccurate.

There are also many other factors related to the problem of the inefficient search system of the Product Data Management for Engineering Business Unit which can be demonstrated by the Ishikawa Diagram (Fishbone diagram).



To develop the PDM's search system for Engineering Business Unit, however, the requirement of the users of the unit must be determined. The users' problems must also be determined. In next chapter, the preparation of the questionnaires both pre-development questionnaire and post-development questionnaire will be discussed. The proposal of the solution to develop PDM's search system will be done after knowing the requirements, the problems and the satisfaction of the users. According to the scope of the thesis, the target users are the employees who work in the Steam Generator and Turbine Engineering Department only.



CHAPTER V

Users' Requirement and Satisfaction Analysis

In order to discover exactly what the target users of the PDM's search system concern, the survey instrument (Pre-Development Questionnaire) was prepared and administered to the target users of the search system. The outcome of the survey was then analyzed and the results of the analysis were used to develop a new search system and to complete the Post-Development Questionnaire, which was designed to test for the users' satisfaction after trying the new search system.



5.1 Survey Instrument Preparation

The survey instruments were prepared in two separate forms with different objectives. The first one, Pre-Development Questionnaire, was designed with the aim to identify the users' requirement of the search system as well as their satisfaction with the existing system. The latter, which is the Post-Development Questionnaire, was prepared for administration the users have tried the new search system for a week. This was to see if the solution proposed could actually fix the problems and finally satisfy the users.

The design of the questionnaire was actually an assimilation of quantitative and qualitative research design. That is; some questions in the questionnaire are closed-question while some others are open-ended depending on the depth of data required in that particular topic.

5.1.1 Pre-Development Questionnaire

The questions resided within the Pre-Development Questionnaire were ones regarding;

- 1. Personal information (for example, position and responsibility for the projects)
- 2. Awareness of PDM system
- 3. Frequency of use of various PDM's system functions
- 4. Experiences with PDM system's search function
- 5. Users' satisfaction of existing PDM system's search function
- 6. Frequency of specified types of document being searched
- 7. Possible improvement upon search system
- 8. etc.

For more information on how each question was worded and organized, please see the actual questionnaire in **APPENDIX 1**

At the time of constructing the Pre-Development Questionnaire, the contents of the Post version had, to some extent, already been assumed. However, the actual Post-Development Questionnaire was completed after the information regarding users' satisfactions, requirements and probably expectations were provided and the questionnaire was tailored to accurately test them. The questions in the Post-Development Questionnaire will be discussed shortly after determining the users' requirements and satisfactions from the Pre-Development Questionnaire.

5.1.2 Bias, Reliability, Validity and Ethical issues

Bias

The researcher had attempted to avoid various forms of bias previously discussed in Chapter 2 (Literature Review) by carefully selecting research procedure, studying in the way to create proper, unbiased and politically-correct questions and also having the questionnaire piloted once before the actual administration. However, there may be some unacknowledged bias existing in the revised versions of the Pre/ Post-Development Questionnaire.

Reliability

To obtain the maximum reliability, all of the reliability tests including *Testretest, Alternate form and Internal consistency* should be performed. However, this is quite difficult to achieve in practice unless time, budget and other necessary resources are allowed for.

In this research, *Test-retest reliability* was not measured as the questionnaire would be administered once. However, this could be possible if some other researchers decide to take this research further: administering the questionnaire to the same of very similar group of respondents. *Alternate form reliability*, which the type and/ or wording of questions are different but still have the same meaning, was not measured either because of the limitation of time undertaking the research project. On the other hand, according to Black, T.R. (1999), *Internal consistency reliability* could

be easily measured using various methods, for example, Spearman-Brown Splithalf, Cronbach or Kuder-Richardson KR20, 21, however, as there was only a single question per subject, it was impossible to carry out any type of Internal consistency reliability measurement, which requires at least 2 questions per the single subject.

As a result, there was no guarantee whatsoever in the reliability of questionnaire. Even though the researcher and the expert were subjectively agreed upon the appropriateness of the questions, they might not objectively measure the expected concept.

Validity

While the questionnaire has successfully passed the test for *Face validity* (i.e. close friends of the researcher all reported that the questionnaire look fine to them) and *Content validity* (i.e. the expert (IT manager/ programmer agreed upon the appropriateness and correctness of the questionnaire.), *Criterion validity* and *Construct validity* were fairly problematic. This was because the lack of access to the 'Gold Standard' survey instrument for assessing search system's user requirements and satisfaction (used for measuring *Criterion validity*) as well as the access to experienced investigators (who are able to assess the questionnaire's *Construct validity*).

Ethical Issues

Steps had been taken to ensure minimum ethical issues in this research project. For instance, the users had been properly informed about the research project, questions were asked based on the necessity, not the luxuriousness, an inclusion 'neutral' response in the questions indicating that this particular choice is essentially acceptable. And even if some user's personal information is required, it will only be used for educational purposes and kept cautiously.

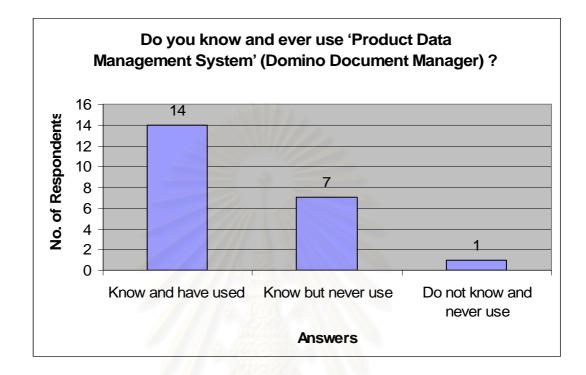


Figure 5.1 The Responses of the Users to the First Question - Do you know and ever use 'Product Data Management System' (Domino Document Manager)?

The first question on the first survey was asked to see the ratio of the persons who knew and have used the PDM system before to those who did know but never use as well as those who did not know and apparently never use the system. According to Figure 5.1, the results were that about two third of the target users (14 out of 22) did know the PDM system and have used it before. Only one person was not aware of and never used the search system.

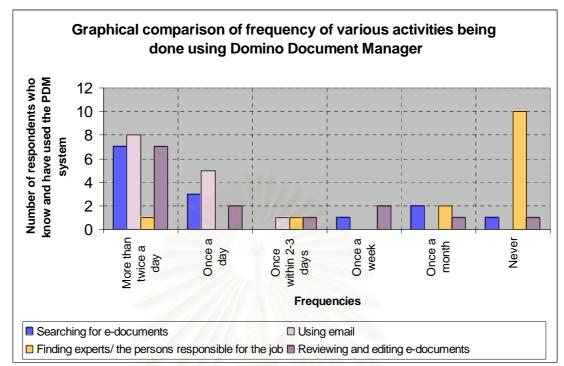


Figure 5.2 The Responses of the Users to the Second Question - If you do know and have used 'Product Data Management System' (Domino Document Manager), how often do you do the following activities?

The second question asked that if the users know and have used 'Product Data Management System' (Domino Document Manager), how often they do the following activities and specified ones if they were not included. The activities included in this question were;

- 1. Searching for electronic documents
- 2. Sending electronic documents through e-mail
- 3. Finding experts or persons who are responsible for the job
- 4. Reviewing and editing electronic documents
- 5. Others (specified by the users)

As shown in Figure 5.2, it appeared that searching for documents, e-mailing and reviewing and editing documents were the most frequently done activities with votes from more than half of the respondents who knew and have used PDM system. Note that the reason that e-mailing was the most frequently done activity may be that it was used in both personal and business affairs (from the observations made by the researcher and some qualitative data from the users). And while the frequencies of searching and reviewing/ editing were equal, the higher weighting somewhat goes into searching activity because to search for the documents is the main routine jobs of the users who use the PDM system. It relates to the quality of the engineering works.

According to the feedback from the users in this question, the activity that was rarely done was finding experts or persons who are responsible for the job. This was probably because majority of the population being surveyed are not in high profile positions such as project manager, division manager, etc., which this activity may be more important to them than employees with the lower positions. In addition, one user specified that some other activities that had been done were calendaring and checking project costs and man-hours calculation.

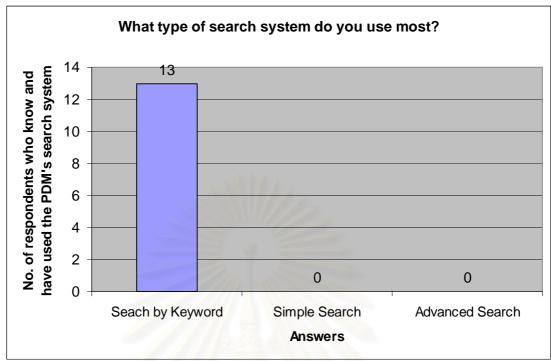


Figure 5.3 The Responses of the Users to the Third Question - If you have used 'Search' function of Product Data Management System (Domino Document Manager), which type of 'Search', have you use most often?

The third question was about the most frequently used type of search system. Noted here that this question only applied to 13 respondents who have used the PDM's search system as shown in Figure 5.2. According to Figure 5.3, the result was that all of 13 respondents used "Search by Keyword". This means that they basically search manually through file cabinets and binders until reaching the desired binder, then use 'Search by Keyword' function. It is undeniably that the time taken using this method can be less than using proper full-text search system if the users do know exactly where the documents are stored. However, the reverse is likely true; it can take much more time searching when the exact destination of file is unknown by using manual, try-and-error searching through binders and folders.

An informal interview with some of the users revealed that the reason that all of the respondents who know and have used the PDM's search system typically manually search for the intended documents was that either they knew exactly where

68

to find them (hence taking less time than using search system) or do not know exactly how to properly use search system.

Considering the responses from the second question in conjunction with the responses from this question, it can be noticed that while the users frequently search for the documents, they generally did that by manually searching through file cabinets and binders and used "Search by Keyword" function. Having mentioned earlier, the effectiveness of searching by this method depends largely whether the users know where to find what they want.

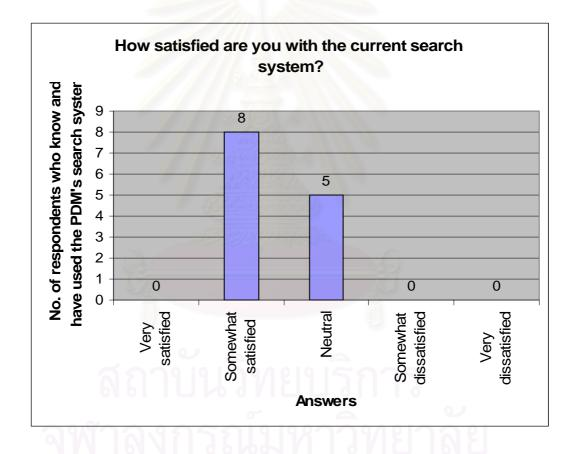


Figure 5.4 The Responses of the Users to the Fourth Question - If you have used 'Search' function of Product Data Management System (Domino Document Manager), how satisfied do you feel?

Questions 4 and 5 are continuous ones. The fourth question examines the users' satisfaction upon the current search system and the fifth question asks the reason behind the answer of the fourth question.

In terms of the fourth question, the findings were that more than half of the respondents who know and have used the PDM's search system are somewhat satisfied, while 5 from 13 have "neutral" feelings for the search function.

From the third question, all 13 respondents indicated that they most often manually search for desired documents. However, in the fourth question, according to Figure 5.4, more than half of them (8 persons) noted that they were somewhat satisfied with the current search function. This reflects that probably unless the documents can be found faster and more convenient by search system than manually searching in file cabinets and binders, there may still be no use of the PDM's search system at the end.

The results from the fifth question varied with attitude and experience of the respondents. The summarized answers from them are listed as followed;

For those who were somewhat satisfied with the system.

- 1. The existing system is not too hard to search for documents.
- 2. Advanced search is time consuming.
- 3. Simple search is very easy to use but it generates a thousand of search results.
- 4. Easy and convenient to use.

For those who were neither satisfied and nor dissatisfied (neutral).

- 1. Some works regarding, document storing and organizing must be improved first before smoother and easier search can be achieved.
 - 2. The data storage structure is complex and makes manual search a difficult task.
 - 3. Sometimes, the document cannot be found.
 - 4. The existence of search system does not result in any improvement on daily work.

The reasons behind the satisfaction/dissatisfaction of the search system clearly stress the fact that when the exact destination of the desired documents is unknown, manual search can be quite a difficult task. Also, the respondents pointed out the current search system still need some improvement to be practically useable.

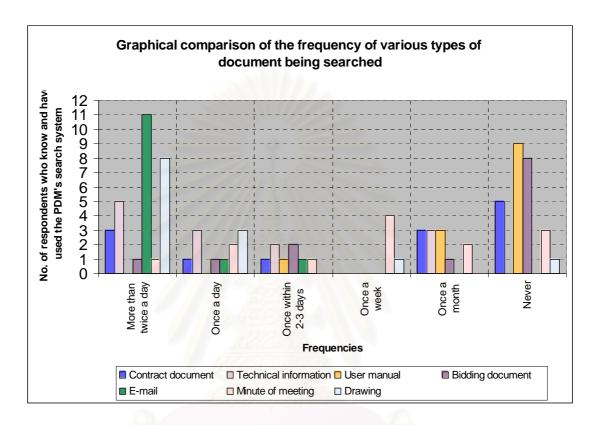


Figure 5.5 The Responses of the Users to the Sixth Question - Normally, how often do you search for the following documents?

The sixth question was designed to determine the types of document that the users often search for. There were 7 types of document specified in the question including;

- 1. Contract document
- 2. Technical information
- 3. User manual
- 4. Bidding document
- 5. E-mail

- 6. Minute of meeting
- 7. Drawing

As indicated in Figure 5.5, e-mail, drawing and technical information were the most frequently searched for documents, while user manual, bidding and contract document were rarely or never get searched.

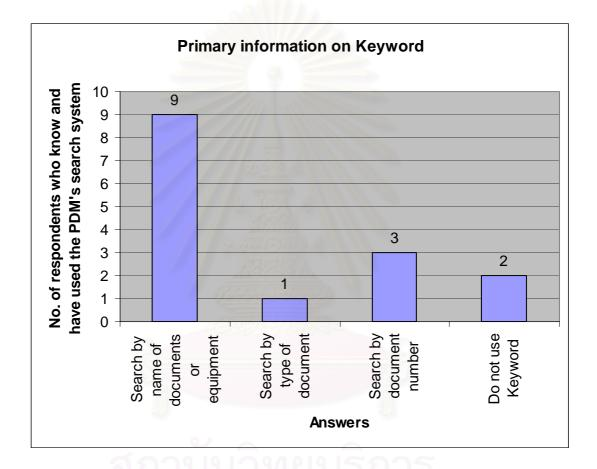


Figure 5.6 The Responses of the Users to the Seventh Question - Primary information regarding the respondent's use of keyword

The seventh question, which was open-ended, asked about the keywords the respondents use when searching for the desired documents. The outcomes, as illustrated in Figure 5.6, were that the majority of the respondents would use the name of document or equipment as a keyword. For example, Boiler, Turbine and Pump. However, for those who knows the document reference numbers, they would use them for the enhancement in precision of the search results. Sometimes, as reported

by one user, a type of document can be used as a keyword. However, this often results in large, overwhelming amount of search results. In addition, some respondents did not use any keywords. This was probably because either they did not use search function as often as others or they knew exactly where the desired documents located in the database.

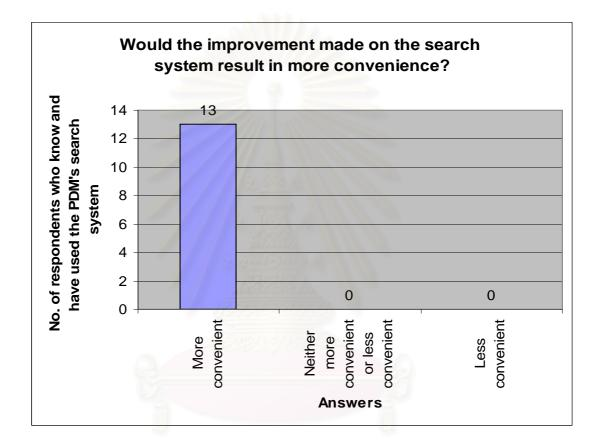


Figure 5.7 The Responses of the Users to the Eighth Question – Do you think that such improvements in the system will lead to any more convenience in using the system and why?

The eighth question asked if there are improvements made to the search system by providing lists of project names and document names, types of document as well as definition of each document in detail and the user can still use the old system to search for required document, would this result in any more convenience for the users. A brief reason for the answer selected was also required for this particular question. From Figure 5.7, it seems clear that all of the users agreed that improving the search system in such way would bring more convenience into the workflow, however, the reasons of the agreement may vary depending on their attitudes and experiences with the system.

The reasons by the respondents are listed as followed;

- More convenient, as the span/ amount of information being searched through is limited.
- More convenient, as the documents are properly categorized and this should reduce time searching for the documents.
- More convenient, although not much, as the users often know the documents' codes and where to find them.
- More convenient, as the accessibility to information is improved
- More convenient, as it is unnecessary to specify the binder before searching for documents like before.

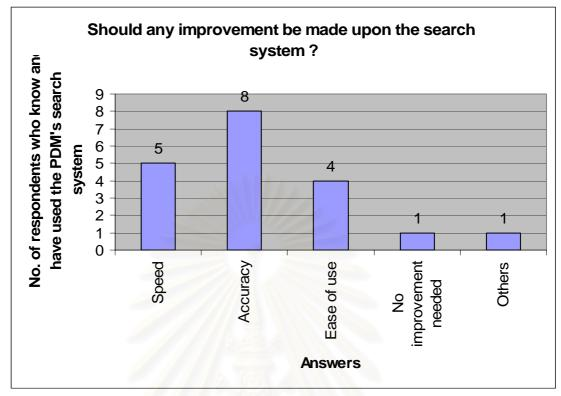


Figure 5.8 The Responses of the Users to the Ninth Question – Overall, do you think in which areas the 'Search' functions of Product Data Management (Domino Document Manager) should be improved?

The last question (the ninth one) asked the respondents if any improvement can be made to the search system given choices of answers including speed, accuracy, ease of use, no need for improvement and others (specified by the users).

According to figure 5.8, accuracy of the search system was a point to be improved agreed by more than half of the respondents followed by speed and ease of use respectively. One of the respondents felt quite satisfied with the existing system and commented that improvement was not necessary while the other user stressed on more specific problems regarding the speed of advanced search, the flexibility of the search function as well as the updating process of the documents. In conclusion, approximately 2/3 of targeted users know and have used the PDM system before (14 out of 22). The functions of the PDM system that have been mostly used were emailing, searching, reviewing and editing documents. While the users specified that they frequently searched for documents, they searched manually. This means the users have to know where to find that particular document first, then went through File Cabinets and Binders and typed in Keyword to search for documents within the desired Binder. Therefore, unless the rough destination of the documents were known, it could take several minutes or even hours trying to locate the desired documents.

In addition, according to the results from the questionnaire, the users usually type in name of the equipment or title of documents when performing search. And while many of the users were quite satisfied with the performance of search system (manual search), every single user still wanted a superior search system. Besides, they suggested that the accuracy, speed and ease of use should be the main areas for improvement.

5.3 Post-Development Questionnaire – Survey Instrument Design

After the prepared Post-Development Questionnaire was modified with the feedback from the first survey in consideration, the selected questions for the post-test include questions regarding;

- 1. Users' satisfaction regarding the convenience, accuracy and speed of search system
- 2. Essence and benefits of system code
- 3. Benefits of program orientation and user manual
- 4. Possible problems
- 5. Possible improvement upon search system
- 6. Suggestions from users

The Post-Development questionnaire was administered to the target users for a week after the introduction of the improved search system to them. During that week, the users were encouraged to use the search system as often as they can to increase the accuracy of the answers and feedback from the users as much as possible.

Findings from the Post-Development questionnaire would be discussed in Chapter 7. The actual Post-Development Questionnaire can be found in **APPENDIX 2**.

5.4 Proposal of Solution

Having analyzed the current PDM's search system, the documents storage system, the problems in current situation in Chapter 4, and the users' requirements in this Chapter, it is proposed that,

- The storage of mechanical drawings and technical information documents of the AT Biopower Project (as the thesis's scope) should be improved by increasing the accuracy during the document classification or grouping process to standardize the document storage system. This method, the appropriate system code will be used to group the equipment type for the specified documents. (The design of the document storage system will be discussed in Chapter 6)
- 2. The development of the search system which can provide the function that the users can specify the type of the document and the group of the document to narrow the amount of the search results with high accuracy. This function can be called "Search by Form" function. This type of search is more feasible than developing the list of keyword (as questioned in question 8). Because the users normally know the basic keyword to search. To provide a hundred lists of keyword would increase work-load and time to the users. (The development of PDM's search system (Search by Form) will be discussed in Chapter 6)
- **3.** The development of the search users interface to be friendly for all type of users' search background. (**Further Detail in Chapter 6**)
- 4. The measurement of the performance/effectiveness (accuracy and speed) of the developed search system would be carried out once after the researcher finished developing the new search system to see if the goals/ objectives of this thesis were well accomplished. (Further Detail in Chapter 6)

- 5. Questionnaire would be used to measure the users' satisfaction after they have tried the developed search system for a week.(Further Detail in Chapter 7)
- The development of developed search system manual for the target users to ensure that the users can use the developed search system more correctly and more efficiently. (Further Detail in Chapter 7)

By doing so, the specified users can improve their search efficiency and can reduce time spent during using the system which leads to the reduction of the overall project delay. The developed search system and its developed users interface are more friendly and easy to use for all type of users without regarding to the level of users' search background and the level of authority of the users. Moreover, the satisfaction of the users will be increased due to the increased search's accuracy, speed and convenience.

CHAPTER VI

Development of Product Data Management's Search System

According to the existing problems found in the document storage system, the Product Data Management's search system, and the problems and requirements of the Steam Generator and Turbine Engineering Department's users, the proper document storage system and the PDM's search system must be developed to reduce such problems and enhance the efficiency of the system itself.

In this chapter, the document storage system was developed by using the most appropriate system code as a standard classification system to group the document. The overall mechanical drawings and technical information documents were reclassified during this process. Next, the PDM's search system was designed to fulfill the users' needs and to increase its capability and its efficiency. The users interface of the new search option would be designed to be friendlier for the users. The old and new search results would also be compared in this Chapter.

6.1 Design of Document Storage System

According to the problems of the PDM's document storage system analyzed in previous Chapter, the document storage system requires a system that is capable to specify the group of the document more accurately. Apart from the document classification by the document type (i.e. drawing, correspondence, contract, and etc.), the documents must be classified by the power plant systems or the items of equipments. From the results of users' requirement and satisfaction analysis by using Pre-Development Questionnaire, almost all of the users use the name of the equipment as a keyword such as Boiler, Turbine, Pump, etc. Therefore, to develop the document storage system to locate the document by providing its group name would be helpful. These group names will be used as a **"Drawing Reference"** for drawing document and as a **"Document Reference"** for technical information documents both in the documents' profile and in the developed search users' interface.

Normally, the documents received from the contractors are mostly identified by "**Project Code**" or "**Project Numbering System**". The format of numbering system for different type of documents is different. For drawings and technical information document types, the documents are identified by "**System Code**". Being able to know and memorize the System Code is the best way to perform a search efficiently but it is very difficult to do. Moreover, the system code is different from project to project which definitely increases load and confusion to the users. Therefore, the most suitable system code must be selected to use as a standard system code for all projects.

In this thesis, three different system codes are taken into account for the classification of mechanical drawings and technical information documents of the AT Biopower Project. These codes consist of;

- 1. Original system code of AT Biopower Project developed by ELECTROWATT-EKONO Company.
- 2. System code developed by KKS (Kraftwerk-Kennzeichensystem)
- 3. System code developed by BVI (Black & Veatch International Company)

The reason that the researcher selected only those three systems is because presently, EGAT requires the contractors to supply all documents by using only either KKS or BVI Project Numbering System Code to use in the power plant project. However, for small projects such as biomass power plant project, to force the contractor (normally is small and medium company) to use international system or to upgrade the original system code to KKS or BVI system is very difficult and costly. Therefore, any system code is acceptable for biomass power plant project.

All of the three system codes mentioned earlier will be discussed in more details in the next section. The most appropriate system code will be selected to use to classify the documents into appropriate group which increases the efficiency of the document storage system and search system.

6.1.1 Selection of the System Code

6.1.1.1 <u>Original System Code of the AT Biopower Project Developed by</u> <u>ELECTROWATT-EKONO Company.</u>

After signing the contract between EGAT and the AT Biopower Co, Ltd. ("Owner"), the owner's contractors (ELECTROWATT-EKONO Company) shall submit the "Project Numbering System" as information to EGAT in order to know the documentation system. Drawing Numbering Format and Technical Information Numbering Format are the same as the followings;

Drawing/Technical Information Numbering Format

A + BC - D.dwg

А	=	Site locations (PCT = Pichit)
B	=	Two digit account number
С	=	One digit system number
D	=	Sequential number (3 digits)
dwg	=	Standard Code Extension

In this thesis, the code that can represent the document group or document classification of the numbering system is taken into consideration only. In this case there are two codes (account number and system number) represent how the drawing and technical information can be classified.

Two Digits Account Number (B) is described as follows;

Account	00	Process
Account	01	Civil
Account	02	Structural and buildings
Account	03	Boiler plant
Account	04	Turbine plant
Account	05	Vessels / Tanks
Account	06	Fuel handling system
Account	07	Piping
Account	08	Water treatment system
Account	09	Cooling water systems
Account	10	Electrical
Account	11	Instrumentation & Control systems
Account	12	Other equipment
Account	13	Erection works
Account	14	Painting and Insulation
Account	15	Start-up and commissioning
Account	16	Freight forwarding
Account	17	General

According to the results from Pre-Development Questionnaire, the users mainly search by using the name of equipment or system as a keyword, the 'Two Digits Account Number (B)' is not appropriate to be a standard system code for PDM's document storage system because the account number can be classified the documents into main equipments only. For "One Digit" System Number (C)', this system is also not appropriate to use as a standard system code. The system number only divides the main equipment into main engineering disciplines such as electrical, mechanical, civil which is difficult for the users to specify the document more accurately by using this system number.

The problems of Original System Code of the AT Biopower Project which is not proper to be used as a standard system code that going to be used for the development of existing document storage system are summarized as follows;

- The classification of the equipments/systems of the power plants is too broad.
- 2. Using digits to code the documents make the process cumbersome as the digits are difficult to memorize and are not literally related to the types of document.
- 3. The system code is specific to ATB project only; cannot be used with any other projects.

6.1.1.2 System Code Developed by KKS (Kraftwerk-Kennzeichensystem)

According to the Kraftwerk – Kennzeichensystem (1995, p.6), the Identification System for Power Stations "KKS" serves to identify plants, sections of plants and items of equipment in any type of power station according to task, type and location. It is to be used by all engineering disciplines for planning, licensing, construction, operation and maintenance.

Since 1991, there are three sections of the Identification System for Power Stations containing the keys for functions, equipment units, and components have been issued as a PC program as well as in printed form. In this thesis, only the system of the 4th edition (1995) will be discussed.

KKS standard code consists of types of code and breakdown levels such as process-related code, point of installation code, and location code. In this case, only the system code which is the second level code of the process-related code will be discussed. Because the equipment unit code and component code just classify the system into engineering disciplines (e.g. mechanical, electrical). To make it more understandable, the titles of the breakdown levels of the three types of code are shown as follows:

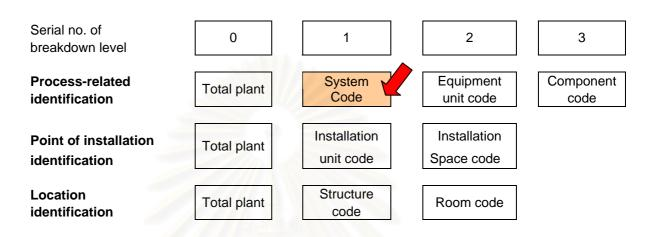


Table 6.1 Breakdown Levels of the Three Types of KKS Code

The system code of KKS comprises of the designation of data character and type of data character as shown in Figure 6.1.

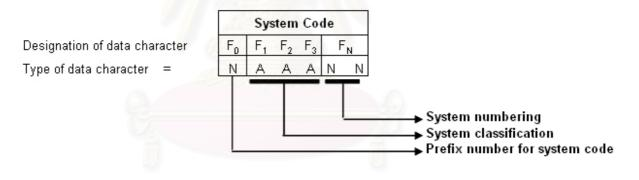


Figure 6.1 KKS System Code

• Prefix number for system code

Within the parts of a power station identified on breakdown level 0 the prefix number applies only to the system or plant which is classified in the subsequent alpha data characters.

• System classification

Coding letters and designations of the main groups F_1 as given in the Function

Key:

- A Grid and distribution system
- **B** Power transmission and auxiliary power supply
- **C** Instrumentation and control equipment
- **D** Instrumentation and control equipment
- **E** Conventional fuel supply and residues disposal
- **F** Handling of nuclear equipment
- G Water supply and disposal
- **H** Conventional heat generation

Etc.

The subdivisions in F_2 and F_3 are given in the applicable Function Key.

• System numbering

Numbering starts anew when one of the preceding code element changes. The F_N code element has no generally – applicable classification.

Having described the breakdown level of Identification System for Power Stations "KKS" and its system code, KKS serves to unambiguously identified plants, sections of plants, and items of equipment. It is also applicable for all engineering discipline which can be used for planning, construction, and maintenance. However, the system code of the KKS standard may be inappropriate to use as a standard system code for the development of document storage system for the AT Biopower Project. The concerned points are listed below:

- 1. The breakdown level of KKS system code is too complex to use as a system code for document storage system and for searching process.
- 2. The system classification of the KKS system code is not classified into the equipments or items of the power plant which does not conform to the normal search operation of the users. (Users are normally search by name of the equipments rather than their functions).

6.1.1.3 <u>System Code Developed by BVI (Black & Veatch International</u> <u>Company)</u>

According to the **"Equipment Numbering Procedure"** Document prepared by STONE & WEBSTER (THAILAND) LIMITED, BANGKOK, THAILAND (1997) which was quoted from the BVI Equipment Numbering Procedure Document, the methodology used in establishing component identification numbers assigned to equipment and devices for unique identification on drawings, equipment lists, labels, and other documents. The following is a representation of the identification numbering system. Groups (1), (2), and (3) collectively define the unique component identification number for each item:

(1)		(2)		(3)
XAAA	-	YYYY	-	ZZZZ

Where,

X – Unit Designation
AAA – System Code
YYYY – Component Function Code
ZZZZ – Component Sequence Number

As mention earlier, only the system code will be discussed. The system code identifies the system to which the equipment or device belongs. The BVI system codes are not to be confused with equipment names or their abbreviations, e.g., boiler feed pump (BFP). The list of the examples of System Codes and/or System Definitions for the power plant project is as follows.

	88
System Description	System Code
Circulating Water	HRC
Boiler Feed	FWA
Condensate	FWC
Steam Generator	SGA
Boiler Vents and Drains	SGF
Turbine System	TGA
Generator and Excitation	TGB
Chemical Waste Collection and Treatment	WWA
Service Water	WSC
Fire Protection Water Supply and Storage	WSE

The BVI Equipment Numbering System has been used in many projects of EGAT such as Ratchaburi Power Plant Project, District Cooling System and Power Plant Project for Suvarnabhumi Airport, and much more for several years, therefore, most of engineers who work with engineering documents are well familiar with these system codes. From the discussion with the Information Technology Group Manager and Engineers of Steam Generator and Turbine Engineering Department, the BVI Equipment Numbering System or Project Numbering System is the appropriate choice to use as a standard system code to locate the group of engineering documents (e.g. mechanical drawings and technical information). However, there are some problems found in the BVI system.

- The list of the BVI system shown in the BVI Equipment Numbering Procedure Document is a basic list of systems related to the reference design for coal generating plants and combustion turbine/combined cycle plants. Therefore, the present system codes cannot cover the overall systems in the biomass power plant like the AT Biopower Project.
- 2. The main system code starts with two alphabets (e.g. Steam Generation; SG-) and its sub-system consists of three alphabets (e.g. SGX). The first two alphabets of the sub-system identify the main system, therefore, the sub-system cannot exceed 26 systems because the third code runs from A to Z.

This can cause a problem when the main system consists of more than 26 sub-systems.

Having analyzed the available three system codes and their problems, the most appropriate system code which can be used as a standard system code for document storage system, document grouping that enhance the efficiency of search system is the BVI system. The BVI system provides system code that is more close to the users' requirement than the others. Moreover, BVI system codes are easy to memorize which is an advantage to the users to specify into the search process.

For the first problem of the BVI system, the author proposes that any systems which are not required for the AT Biopower Project design can be deleted (e.g. Coal Handling System). Additional systems required for a specific system may be added. For the second problem, this problem may not occur in this situation because the biomass power plant system is very small compared to coal plant system. In next section, the example of grouping the documents by using the BVI system code will be shown.

6.1.2 Example of Grouping the Documents by Using the Selected System Code

After selecting the appropriate international system code which is the BVI system to use to group documents, the mechanical drawings and mechanical information documents of the AT Biopower Projects must be grouped. However, there are some systems which are not required for this project listed in the "System Code Handbook" because the author would like to develop a handbook that can cover the equipments in various types of power plant. The developed System Code Handbook is shown in APPENDIX 3. There are two systems were added into the original system which are,

- Fuel Handling System (FHA), and
- Raw Water System (WSA).

For mechanical drawings, the system code will be used as a drawing reference. In this case, the drawing reference field is needed to be added into the current drawing document profile. Document classification of mechanical drawings by using the system code can be done by opening each drawing and check out the document to edit its profile. During the editing process, the appropriate system code will be filled into the drawing reference field of that drawing document. Figure 6.2 is illustrated the document profile of mechanical drawing.

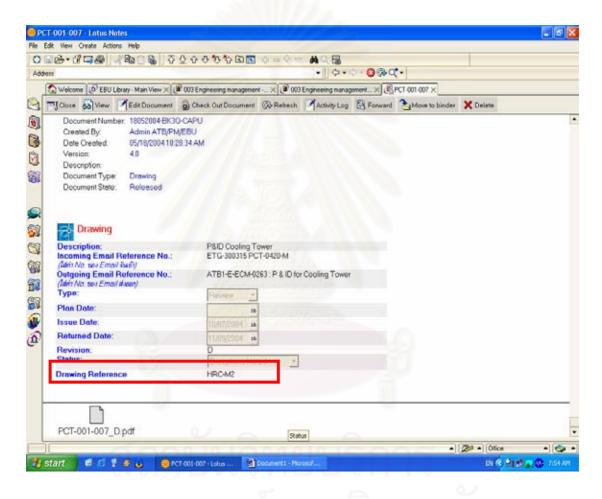


Figure 6.2 Mechanical Drawing's Developed Document Profile.

The drawing reference field (**Drawing Ref.**) is also added into the existing drawing binder profile. The binder profile will show the overall drawing document profiles. Table 6.2 shows the binder profile of drawing document. The overall mechanical drawings will be shown in this "View".

Table 6.2 Mechanical Drawing Document's Profile

Title	Description	Reference No.	Туре	Plan Date	Issued Date	Returned Date	Rev.	Status	Drawing Ref.	Modified

The next table shows the example of the mechanical drawings which are already classified into its system group.

Table 6.3 Example of Mechanical Drawings Grouping by using System Code

Drawing Ref.
FHA
HRC
FPA
WWB
SGA
FHA
CCE
TGB

The overall mechanical drawings have to be checked to ensure that the attached documents (if presented) are conformed to document's description and the system code used must also correctly identify the documents. There are 440 documents in mechanical drawing binder required for grouping as illustrated in Figure 6.3.

91

		/⊑# _/≌(@a*•	30 27779999	ф = '	<i>\$ ≈ ™ M</i> Q E	3						
1011	-							1-1100	D A	001		
0.00	la com	- COTOLIAN MA	n View 🔀 🔎 003 Engineering manageme		C M mar			- 1124 Land	1.0			
1	1000	which the party of the local division of the	designed the second state of the second state	and the second second	TAXABLE INCOME.	surplusing in	and the second			(and the second second		
1.8	_	100	rofile 🔯 EditView 🛄 New Docu	ament	D Check Out Docu	ments	× De	lete Documen/	tr (ES)	Forward	Preview	
9,8	ear	ch in View 'Drawing	p/ME*								O Indexed	
Searc	th fo	r						6	- ineresta			* More
												* More
		Title 👻	Description	test to se	sorth for I ~ Type	- Issue	d D	Returned	Rev.	Statur	Drawing Ref.	Modifie
*~		PCT-001-001 (Shee	P & ID Sysbols & Abbreviations (Shee	16.ET	0-300315 PC Review	01/10	2004	10/11/2004	8	No Exception	and the second	20/12/20
-		PCT-001-003	P&ID Diesel Fuel	ET	0-300315 PC Review	01/10	2004	10/11/2004	D	Exceptions	FOA-M2	21/12/2
10)	▶ PCT-001-004	P&ID BYpass System	ET	G 300315 PC Review	01/10	/2004	10/11/2004	D	No Excepti	M2	22/12/2
~		PCT-001-005	P&ID Demin Water Supply System	ET	0-300315 PC Review	01/10	/2004	10/11/2004	8	Exceptions	WTD-M2	21/12/2
1		PCT-001-006	P&ID Steam Turbine Drain System	ET	0-300315 PC Review	01/10	/2004	10/11/2004	8	Exceptions	TGC-M2	21/12/2
-		PCT-001-007	P&ID Cooling Tower	ET	0-300315 PC Review	07/10	/2004	09/11/2004	D	Exceptions	HRC-M2	21/12/2
-		PCT-001-008	P&ID Cooling Water Distribution Syste	em ET	0-300315 PC Review	01/10	/2004	10/11/2004	D	Exceptions	HRC-M2	21/12/2
1		PCT-001-009	P&ID Service Air Distribution	ET	3-300315 PC Review	01/10	/2004	10/11/2004	D	Exceptions	CAA-M2	22/12/2
~		PCT-001-010	P&ID Instrument Air Distribution	ET	0-300315 PC Review	01/10	2004	10/11/2004	D	Exceptions	CAB-M2	22/12/2
-		PCT-001-011	P&ID Compressed Air System	ET	3-300315 PC Review	01/10	/2004	10/11/2004	D	Exceptions	CAX-M2	21/12/2
-		PCT-001-012	P&ID River Water Intake	ET	0-300315 PC Review	01/10	/2004	10/11/2004	D	No Excepti	WSC-M2	21/12/2
1		PCT-001-013	P&ID Service Air Distribution	ET	3-300315 PC Review	01/10	/2004	10/11/2004	D	Exceptions	CAA-M2	22/12/2
1		PCT-001-014	P&ID Fire Water Supply	ET	3-300315 PC Review	01/10	/2004	10/11/2004	D	Exceptions	WSE-M2	21/12/2
-		PCT-001-015	P&ID Fire Water Distribution	ET	0-300315 PC Review	01/10	2004	10/11/2004	D	Exceptions	WSE-M2	21/12/2
-		PCT-001-016	P&ID Nitrogen System	ET	3-300315 PC Review	01/10	2004	10/11/2004	8	Exceptions	CGD-M2	21/12/2
1		PCT-001-017	P&ID Utility Service Water	ET	0-300315 PC Review	01/10	2004	10/11/2004	8	Exceptions	WSC-M2	21/12/20
-		PCT-001-018	Sanitary System Service Water Schen	nati ET	3-300315 PC Review	01/10	/2004	10/11/2004	1	Exceptions	WWB-M2	21/12/2
-		PCT-001-021	Piping & Instrument Diagram for Oil S	but ET	0-300315 PC Review	24/00	/2004	28/09/2004	D	No Excepti	TGD-M2	22/12/2
-		PCT-001-022	Piping & Instrument Diagram for Oil U	Init ET	3-300315 PC Review	12/11	/2004	13/12/2004	D	No Excepti	TGD-M2	22/12/2
-		PCT-001-023	Piping & Instrument Diegram for Stea	miET	0-300315 PC Review	12/11	/2004	13/12/2004	E	No Excepti	SGF-M2	22/12/2
1		PCT-001-024	Piping & Instrument Diagram for Con	den ET	0-300315 PC Review	12/11	/2004	13/12/2004	E	Exceptions	FWC-M2	22/12/2
1									-	-		
20000		ents selected					_				Office	-

Figure 6.3 View of Mechanical Drawing Binder

For technical information, the system code will be used as a document reference. In this case, the document reference field is needed to be added into the current technical information document profile. Document classification of technical documents by using the system code can be done by opening each technical document and check out the document to edit its profile. During the editing process, the appropriate system code will be put into the document reference field of that technical document. Figure 6.4 shows the document profile of technical information.

92

011	20000000			· 0@0	•-1		
			Colline Colline		-		
Welcome @ EBU Library - Main View X @ TI Close Wiew Actin Document	Check Out Document					¥ 0.111	
Document Number: 20042004-TVFE- Created By: Admin ATB/FM/ Date Created: 04/20/2004 10:26 Version: 2.0 Description: Document Type: Technical Inform Document State: Released	7AZK EBU 20 AM	1.					
Technical Information Description: Reference No.: (Emer Ret/No. orthis document) Outgoing Email Reference No.: (Mer No. ser Email Assen)	Celculation Sheet for ETG-300315 PCT-013 ATB1-E-ECM-0105		Mud Drum				
	Revenue *						
Type:							
Plan Date:	10						
	04/20/2004 16						
Plan Date: Issue Date:	- Loss	-					
Plan Date: Issue Date: Returned Date: Revision:	04/23/2004 16 05/12/2004 16 B	-					
Plan Date; Issue Date; Returned Date; Revision; Status;	04/20/2004 14 05/12/2004 16 B Exceptions Noted						

Figure 6.4 Mechanical Calculation's Developed Document Profile

The document reference (**Document Ref.**) is also added into the existing technical information profile. The next table shows the binder profile of technical information. The overall documents of the selected technical information binder will be shown in this "View".



Table 6.4 Technical Information Document's Profile

		Reference	-	Plan	Issued	Returned		<i>a</i>	Document	
Title	Description	No.	Туре	Date	Date	Date	Rev.	Status	Ref.	Modified

However, the technical information is classified into 6 binders which are:

- 1. Calculations (54 documents)
- 2. Comments (3 documents)
- 3. Design Data (30 documents)
- 4. Recommended Spare Part (2 documents)
- 5. Specification (73 documents)
- 6. Test Report (18 documents)

Only the mechanical technical information documents are considered in this thesis. To group the technical information is very similar to grouping the mechanical drawings. All documents of the technical information in mechanical field have to be grouped using the system code. All documents also have to be checked whether the attached documents are stored into the right document profile.

As mentioned above, the technical information binder consists of 6 subbinders. To avoid confusion and to increase the search accuracy, technical information document should be grouped by document type. The abbreviation of the document type will be used as a document code as shown in Table 6.5.

94

Table 6.5 Document Code of	Technical Information Documents
----------------------------	---------------------------------

Document Type	Code
Technical Information	Т
Calculations	TC
Comments	ТО
Design Data	TD
Recommendation	TR
Specification	TS
Test Report	TT

These codes will be added into the document's system code. The users can specify the document reference by typing the system code (XXX) with comma (,) and follow with the required document type (XX). The examples of the technical specification documents with their document codes are shown below.

Table 6.6 Example of Mechanical Specification Grouping by using System Code

Description	Document Ref.
Economizer Performance Data	SGA, TS
Test & Inspection Procedure for Steam Turbine	TGA, TS
Painting Procedure at Shop for Surface Condenser	HRC, TS
Water Treatment System Specification for Water Pumps	WTD, TS

Now, the document storage system of the PDM system has been developed. Both mechanical drawings and technical information documents were grouped into their equipment system group using the BVI's system code as a standard. In next section, the PDM's search system will be developed to increase the search accuracy and users' satisfaction.

6.2 Development of Product Data Management's Search System (Search by Form)

After the development of PDM's document storage system, the PDM's search system which must work aligning to the storage system will be developed. It means that the developed search system must be able to search everything stored in the document storage system including the group of the document. In this case, the development will be done only on the Advanced Search System because it is not necessary to develop in Simple Search System to be more complicated than it used to be.

Since the users interface of the advanced search system is not friendly enough to the users and the search results are overwhelming because of the full-text search which was already mentioned in Chapter 4, the users interface of the advanced search should be developed as well. It would be better to add a new option for advanced search rather than improve the existing one. This is because there may be someone is familiar with the old system and do not want to try a new system, someone who does not like to change.

Search by Form is a search option provided by the Domino Document Manager for the designer to customize the template to include SearchByForm as a custom subform. The users can choose the "Search by Form" option to select the appropriate form. More details of "Search by Form" will be described in next section.

จุฬาลงกรณมหาวทยาลย

6.2.1 Advanced Search (Search by Form: Drawing Form)

Advanced search allows users to refine their search by specifying a list of words and a specific date for the document they are trying to locate. To perform an advanced search, the user can click search and then advanced search from the Domino Document Manager Library. The following figure shows the search options which allow user to specify the file cabinets to search (Where to search). After selecting the file cabinet, the user must choose one option from the Search by Word. Search by form is a new option developed in this thesis to satisfy the users and to increase the efficiency of the search system. In this section, the drawing form will be considered only. In Search by Form option, the users can not only specify the type of the document but the users can also select the filed (description, revision, drawing reference, etc.) to perform search.

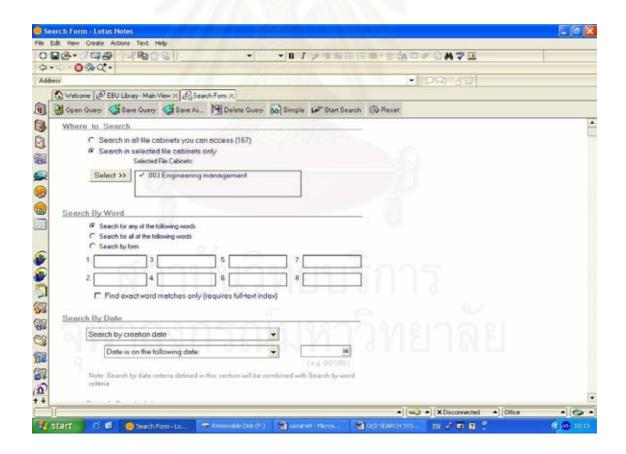


Figure 6.5 View of Advanced Search

The different document forms are listed and shown up when the user select the Search by Form option. Not only the drawing and technical information forms were prepared in this list, there are other important forms were listed for the future use such as, commercial, contract, and etc as illustrated in Figure 6.6. However, there are only drawing and technical information forms that were designed to use as a pilot project in this case.

0 26 · 7 28 / 7 20 0 2	 B / ジョ重三日本・計協口が沿め学区 	
Addecs	 一〇〇一百日 	
Welcome @ EBU Library - Main View 30 @ Search For		
Den Query Save Query Save As	Delete Query 🔊 Simple 🕼 Start Search 🛞 Reset	
Where to Search	And the second s	
C Search in all file cabinets you can acco Search in selected file cabinets only Selecta File Cabinets Select >> OO3 Engineering mana Search By Word C Search for any of the following words C Search for all of the following words C Search for all of the following words Search by form Forn Name: Page	Select Keywords	
Search by creation date	•	
Date is on the following date:	55	
Search By Date Search by creation date Date is on the following date: Note: Search by date criteria defined in this as criteria Search Constraints Search in documents only	(# 1) 5/21/06) sction will be combined with Search by word	
Search in documents only		
D Search in binders only		12
t+ C Search is designed and		

Figure 6.6 Forms Name of Search by Form

According to Frakes (1992, p.1), the queries are the formal statements of information needs – to document stored in a database. Therefore, the query used in the new search option should be formal and easy for users to proceed. The next figure shows the drawing form queries which are quite similar to the drawing document profile because the users are almost familiar with the document profile and the document profile is the most general information to represent the attached document.

The more the queries are filled in, the more the accurate search results are displayed. As mentioned earlier, the users can search in any field they need to locate the required document.

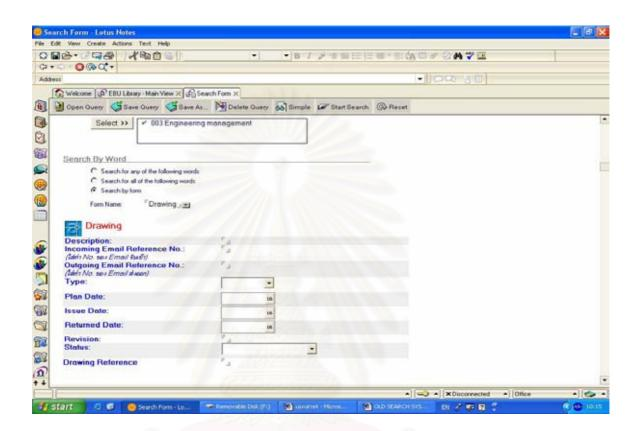


Figure 6.7 Search by Drawing Form's Users Interface

And the example of the search results view display is shown in Figure 6.8.

Control Contret Control Control Control Control Control Control Con		en l						
Weissen Die Ettu Library - Main View ≫ Die Obspression nursagement> Chief Search Flore ≫ Die Search Flore ≫ Tale Refts Author Type Date/Time Crea 1000000000000000000000000000000000000			- 1000 AT				011	dress
Title Ref% Author Type Date/Time Crea Distribution 81% Advin ATL994/ULL Document 90/2547120-005 C1:001-006 81% Advin ATL994/ULL Document 90/2547120-005 RC1:001-006 81% Advin ATL994/ULL Document 270/2547125-005 RC1:001-241 64% Advin ATL994/ULL Document 270/2547125-005 RC1:002-241 64% Advin ATL994/ULL Document 270/2547125-005 RC1:002-241/2 64% Advin ATL994/ULL Document 260/11/254716-015 RC1:002-2421 64% Advin ATL994/ULL Document 260/11/254716-015 RC1:002-2421 64% Advin ATL994/ULL Document 270/254716-01-31 RC1:002-2421 64% Advin ATL994/ULL Document 270/254716-01-31 RC1:002-2421 64% Advin ATL994/ULL Document 270/254716-01-31 RC1:002-2422 64% Advin ATL994/ULL Document 270/254716-01-31 RC1:002-2422 64% Advin ATL994/ULL <t< th=""><th>Tell Ref% Author Type Date/Time Crea 10:10:10:10:00 11:5: Advant All (MERLA) Document 10/01/04/10:14:01 0:10:00:00 01:5: Advant All (MERLA) Document 10/01/04/10:14:01 0:10:00:00 01:5: Advant All (MERLA) Document 21/01/05/71 0:10:00:00 01:5: Advant All (MERLA) Document 21/01/05/71 0:10:00:00:00 01:5: Advant All (MERLA) Document 21/01/05/71 0:10:00:00:00:00:00:00:00:00:00:00:00:00</th><th>1911</th><th>and the second se</th><th></th><th></th><th>1 10 miles</th><th>A</th><th>100</th></t<>	Tell Ref% Author Type Date/Time Crea 10:10:10:10:00 11:5: Advant All (MERLA) Document 10/01/04/10:14:01 0:10:00:00 01:5: Advant All (MERLA) Document 10/01/04/10:14:01 0:10:00:00 01:5: Advant All (MERLA) Document 21/01/05/71 0:10:00:00 01:5: Advant All (MERLA) Document 21/01/05/71 0:10:00:00:00 01:5: Advant All (MERLA) Document 21/01/05/71 0:10:00:00:00:00:00:00:00:00:00:00:00:00	1911	and the second se			1 10 miles	A	100
Title Ref% Author Type Date/Time Crea., INCENDESCO B1% Admin AERSMULL Document 90/(AcXA Sciete 0) PCT-001-066 B1% Admin AERSMULL Document 41/(CSAF 12:04-05 PCT-001-066 B1% Admin AERSMULL Document 27/(CSAF 12:04-05 PCT-0021-241 B4% Admin AERSMULL Document 27/(CSAF 12:04-05 PCT-0021-241 B4% Admin AERSMULL Document 27/(CSAF 12:04-05 PCT-0023-241/1 B4% Admin AERSMULL Document 27/(CSAF 12:04-05 PCT-024-241/2 B4% Admin AERSMULL Document 27/(CSAF 12:04-05 PCT-024-241/2 B4% Admin AERSMULL Document 27/(CSAF 12:04-05 PCT-024-242 B4% Admin AERSMULL Document 27/(CSAF 12:04-05 PCT-024-242 B4% Chaovierg Varume Document 27/(CSAF 12:04-05 PCT-024-242 B4% Chaovierg Varume Document 27/(CSAF 12:04-05 PCT-024-242 B4% Chaovierg Varume	Title Heft% Author Type Date/Time Crea INC1001-200 011% AdvantAll(MEU) Document 10/07/54/15(14:01) PC1-001-006 011% Chaoving Varuna Document 41/02/547/15/64:05 PC1-001-006 011% AdvantAT(MEU) Document 27/42/547/15/64:05 PC1-001-023 01% AdvantAT(MEU) Document 27/42/547/15/64:05 PC1-002-024/1/1 60% AdvantAT(MEU) Document 25/11/2547/10:64:07 PC1-023-24/1/2 65% AdvantAT(MEU) Document 25/11/2547/10:64:07 PC1-024-24/1 60% AdvantAT(MEU) Document 25/11/2547/10:64:07 PC1-024-24/1 60% AdvantAT(MEU) Document 23/12/2547/10:64:03 PC1-024-24/1 60% Chaoving Varune Document 13/9(2547/10:44:14 PC1-024-24/1 60% Chaoving Varune Document 13/9(2547/10:46:10 PC1-024-24/2 60% AdvantATR/MEU Document 13/9(2547/10:46:10 PC1-024-24/2 60% AdvantATR		Search Results ×	Search Form > [U]	ing management	< Car con Evolveeu	C. weicome [10, EDD Detaily - Wain Alem x [0]	وكل
Discretion USE Occurrent Opcurrent Opcurent Opcurent <thopcure< th=""><th>Discription III Form Addres All NATIONAL For All NATIONAL For All NATIONAL For All Not All Not All National All Not A</th><th></th><th></th><th></th><th></th><th></th><th>Close</th><th>12</th></thopcure<>	Discription III Form Addres All NATIONAL For All NATIONAL For All NATIONAL For All Not All Not All National All Not A						Close	12
PCT-001-006 01% Chaovierg Varum Document 4/10/2547 15:04:05 PCT-001-241 68% Adem ATR/PM/EUL Document 27/4/2547 15:58:22 PCT-002-241/1 64% Adem ATR/PM/EUL Document 27/4/2547 15:58:22 PCT-002-241/1 64% Adem ATR/PM/EUL Document 27/4/2547 15:64:21 PCT-002-241/2 64% Adem ATR/PM/EUL Document 20/1/1/2547 10:59:43 PCT-002-2424 64% Adem ATR/PM/EUL Document 20/1/2547 13:45:41 PCT-024-241 64% Adem ATR/PM/EUL Document 13/0/2547 13:45:16 PCT-024-241 64% Chaovierg Varum Document 13/0/2547 13:45:16 PCT-024-241 64% Chaovierg Varum Document 13/0/2547 13:46:16 PCT-024-242 64% Chaovierg Varum Document 13/0/2547 13:46:16 PCT-024-243 64% Adem ATR/PM/EUL Document 13/0/2547 13:46:16 PCT-024-245 64% Adem ATR/PM/EUL Document 13/0/2547 13:46:16 PCT-024-245 64% </th <th>PCT-001-006 01% Charvery Varunt Document 41/0(2547) 12/0-005 PCT-001-241 06% Adm ATRIMUEU Document 27/4/2547 15/65-22 PCT-001-241 66% Adm ATRIMUEU Document 27/4/2547 15/65-22 PCT-001-241 66% Adm ATRIMUEU Document 20/11/2547 16/65-17 PCT-003-241/2 66% Adm ATRIMUEU Document 20/11/2547 16/64-17 PCT-003-242 66% Adm ATRIMUEU Document 20/12/247 16/64-17 PCT-004-241 66% Adm ATRIMUEU Document 13/8/267 13/4/267 PCT-004-241/2 66% Charving Varunt Document 13/8/267 13/4/265 PCT-004-241/2</th> <th></th> <th>Date/Time Crea</th> <th>Туре</th> <th>Author</th> <th>Retto</th> <th>Title</th> <th>D</th>	PCT-001-006 01% Charvery Varunt Document 41/0(2547) 12/0-005 PCT-001-241 06% Adm ATRIMUEU Document 27/4/2547 15/65-22 PCT-001-241 66% Adm ATRIMUEU Document 27/4/2547 15/65-22 PCT-001-241 66% Adm ATRIMUEU Document 20/11/2547 16/65-17 PCT-003-241/2 66% Adm ATRIMUEU Document 20/11/2547 16/64-17 PCT-003-242 66% Adm ATRIMUEU Document 20/12/247 16/64-17 PCT-004-241 66% Adm ATRIMUEU Document 13/8/267 13/4/267 PCT-004-241/2 66% Charving Varunt Document 13/8/267 13/4/265 PCT-004-241/2		Date/Time Crea	Туре	Author	Retto	Title	D
PCT-022-241 68% Adm ATEPRYERU Document 271/0567 15:58:22 PCT-022-241/1 68% Adm ATEPRYERU Document 271/0567 15:58:22 PCT-022-241/1 68% Adm ATEPRYERU Document 261/17:247 10:59:43 PCT-022-241/2 68% Adm ATEPRYERU Document 261/17:247 10:59:43 PCT-022-242 68% Adm ATEPRYERU Document 261/17:247 10:59:43 PCT-024-241 68% Adm ATEPRYERU Document 271/2547 16:04:33 PCT-024-241 68% Chaovierg Varue Document 130/2547 13:45:14 PCT-024-242 68% Chaovierg Varue Document 130/2547 13:45:14 PCT-024-242 68% Chaovierg Varue Document 130/2547 13:46:16 PCT-024-242 68% Chaovierg Varue Document 130/2547 13:46:16 PCT-024-242 68% Chaovierg Varue Document 130/2547 13:46:16 PCT-024-243 68% Adm ATEPRYERU Document 130/2547 13:46:16 PCT-024-245 68% Adm	PCT-022-241 OP/ Adm ATQMEEU Document 27/4/247 (5:58:22 PCT-022-241/1 OP/ Adm ATQMEEU Document 27/4/247 (5:58:22 PCT-022-241/1 OP/ Adm ATQMEEU Document 25/11/257 (1:59:13) PCT-022-241/2 OP/ Adm ATQMEEU Document 25/11/257 (1:59:13) PCT-022-242 OP/ Adm ATQMEEU Document 25/11/257 (1:0:0:0) PCT-022-242 OP/ Adm ATQMEEU Document 25/11/257 (1:0:0:0) PCT-024-241 OP/ Adm ATQMEEU Document 13/92/397 (1:0:4:0:0) PCT-024-242 OP/ Chaoverng Varum Document 13/92/397 (1:0:4:0:0) PCT-024-242 OP/ Adm ATQMEEU Document 13/92/397 (1:0:4:0:0) PCT-024-243 OP/ Adm ATQMEEU			Document	Admin ATD/FM/EDU			
PCT-023-241 60% Adm ATE/94/ULU Document 271/42547 16.021/2 PCT-023-241/1 60% Adm ATE/94/ULU Document 26/11/2547 10.1547 PCT-023-241/2 60% Adm ATE/94/ULU Document 26/11/2547 10.1547 PCT-023-241/2 60% Adm ATE/94/ULU Document 20/11/2547 10.150 PCT-024-241 60% Adm ATE/94/ULU Document 20/12547 13.04.0547 PCT-024-241 60% Chaorieng Varum Document 13.04.0547 13.44.14 PCT-024-241 60% Adm ATE/94/ULU Document 20/12547 13.44.14 PCT-024-242 60% Adm ATE/94/ULU Document 13.04.0547 13.44.14 PCT-024-243	PCT-022-241 Offs Advan AFI(MUEU Document 27/4/26/97 16:02:12 PCT-022-241/1 Offs Advan AFI(MUEU Document 20/11/25/97 10:676:177 PCT-022-241/2 Offs Advan AFI(MUEU Document 20/11/25/97 10:676:177 PCT-022-241/2 Offs Advan AFI(MUEU Document 20/11/25/97 10:676:177 PCT-022-241 Offs Advan AFI(MUEU Document 20/12/26/97 11:676:177 PCT-022-241/1 Offs Advan AFI(MUEU Document 20/12/26/97 11:676:137 PCT-022-242 Offs Chaoving Varum-, Document 20/22/97 11:676:02 PCT-022-242 Offs Advan AFI(MUEU Document 21/22/97 11:676:02 PCT-022-243 Offs Advan AFI(MUEU Document 11/22/97 11:67:056 PCT-022-245 Offs Advan AFI(MUEU Document 11/22/97 11:67:056 PCT-022-245 Offs Advan AFI(MUEU Document 11/22/97 11:67:056 PCT-022-016 Offs Advan AFI(MUEU Document 11/22/97 11:67:056 PCT-022-016 Offs		4/10/2547 17:04:05	Document	Chaovieng Varune	01%		
PCT-022-241/1 6P% Adm ATD/PNULU Document 20/11/2547 10:54:57 PCT-022-241/2 6P% Adm ATD/PNULU Document 26/11/2547 10:59:43 PCT-022-242 6P% Adm ATD/PNULU Document 26/11/2547 10:59:43 PCT-024-241 6P% Adm ATD/PNULU Document 27/42547 16:04:33 PCT-024-241 6P% Chaorleng Varum Document 13/02547 13:45:05 PCT-024-242 6P% Chaorleng Varum Document 13/02547 13:45:06 PCT-024-242 6P% Chaorleng Varum Document 13/02547 13:45:16 PCT-024-242 6P% Chaorleng Varum Document 13/02547 13:45:16 PCT-024-242 6P% Chaorleng Varum Document 13/02547 13:46:16 PCT-024-242 6P% Chaorleng Varum Document 13/02547 13:46:16 PCT-024-243 6P% Adm ATD/PNULU Document 13/02547 13:46:16 PCT-024-243 6P% Adm ATD/PNULU Document 13/02547 13:46:16 PCT-024-245 6P%	PCT-022-241/1 66% Adm ATQMEEU Document 20/11/25/97 10:61:67 PCT-022-241/2 66% Adm ATQMEEU Document 20/11/25/97 10:61:67 PCT-022-242 66% Adm ATQMEEU Document 20/11/25/97 11:01:50 PCT-022-242 66% Adm ATQMEEU Document 22/12/25/97 16:06:05:31 PCT-024-241/1 66% Chaovierg Varum Document 13/92:597 13:42:05 PCT-024-242 66% Chaovierg Varum Document 13/92:597 13:44:14 PCT-024-242 66% Chaovierg Varum Document 13/92:597 13:44:61:0 PCT-024-242 66% Chaovierg Varum Document 13/92:597 13:44:61:0 PCT-024-242 66% Chaovierg Varum Document 13/92:597 13:46:16 PCT-024-242 66% Adm ATQMEEU Document 13/92:597 13:46:16 PCT-024-242 66% Adm ATQMEEU Document 13/92:597 13:46:16 PCT-024-243 66% Adm ATQMEEU Document 13/92:597 11:46:51 PCT-024-245 66%							
PC1023-241/2 68% Adm ATE/94(EU) Document 20/11/2547 10:59:43 PC1023-242 69% Adm ATE/94(EU) Document 20/11/2547 10:159 PC1023-242 69% Adm ATE/94(EU) Document 130/2547 13:42:06 PC1024-241/1 69% Chaovierg Varum Document 130/2547 13:42:06 PC1024-241/2 69% Chaovierg Varum Document 130/2547 13:42:06 PC1024-242 69% Adm ATE/94(EU) Document 130/2547 13:40:10 PC1024-242 69% Chaovierg Varum Document 130/2547 13:40:10 PC1024-242 69% Adm ATE/94(EU) Document 130/2547 13:40:10 PC1024-242 69% Adm ATE/94(EU) Document 130/2547 13:40:10 PC1024-243 69% Adm ATE/94(EU) Document 140/2547 11:40:51 PC1024-244 69% Adm ATE/94(EU) Document 127/2547 16:51:40 PC1024-245 69% Adm ATE/94(EU) Document 127/2547 16:51:40 PC1040-201 01% Adm ATE/94(EU)	PC1023-281/2 68% Adm ATQMEEU Document 20(1)/287 10:59:13 PC1023-282 68% Adm ATQMEEU Document 20(1)/287 10:59:13 PC1023-282 68% Adm ATQMEEU Document 20/1/287 16:04:31 PC1024-281/1 68% Chaovierg Varument Document 13/8257 13:44:14 PC1024-281/2 68% Adm ATQMEEU Document 13/8257 13:44:14 PC1024-282 66% Adm ATQMEEU Document 13/8257 13:46:16 PC1024-282 66% Adm ATQMEEU Document 13/8257 13:46:16 PC1024-282 66% Adm ATQMEEU Document 13/8257 13:46:16 PC1024-282 66% Adm ATQMEEU Document 13/8257 11:46:51 PC1024-284 66% Adm ATQMEEU Document 13/8257 11:46:51 PC1024-284 66% Adm ATQMEEU Document 13/8257 11:46:51 PC1024-284 66% Adm ATQMEEU Document 13/8257 11:46:51 PC1040-201 61% Adm ATQMEEU Document 13/8257 11:46:51<							
PCT-022-282 6Ph Adm ATR/PN(EU) Document 20/11/254 7 10:01:00 PCT-024-281 6Ph Adm ATR/PN(EU) Document 27/42547 16:04:31 PCT-024-281/1 6Ph Charvierg Varum Document 13/02547 13:41:06 PCT-024-281/2 6Ph Adm ATR/PN(EU) Document 13/02547 13:41:06 PCT-024-282 6Ph Adm ATR/PN(EU) Document 13/02547 13:41:06 PCT-024-282 6Ph Charvierg Varum Document 13/02547 13:41:06 PCT-024-282 6Ph Charvierg Varum Document 13/02547 13:41:06 PCT-024-282 6Ph Adm ATR/PN(EU) Document 13/02547 13:40:01 PCT-024-283 6Ph Adm ATR/PN(EU) Document 13/02547 13:40:01 PCT-024-284 6Ph Adm ATR/PN(EU) Document 14/02547 11:40:51 PCT-024-285 6Ph Adm ATR/PN(EU) Document 14/02547 13:40:51 PCT-024-285 6Ph Adm ATR/PN(EU) Document 14/02547 13:40:51 PCT-024-285 6Ph Adm ATR	PCT-023-282 6H% Advan AFQMVERU Document 20/31/28/9 11:01:00 PCT-024-241 6H% Advan AFQMVERU Document 29/31/28/9 11:01:00 PCT-024-241 6H% Advan AFQMVERU Document 13/82/89/11:04:05 PCT-024-241/2 6H% Chaovierg Varum. Document 13/82/89/11:04:05 PCT-024-242 6H% Advan AFQMVERU Document 13/82/89/11:04:05 PCT-024-242 6H% Advan AFQMVERU Document 13/82/89/11:04:05 PCT-024-242 6H% Chaovierg Varum. Document 13/82/89/11:04:05 PCT-024-242 6H% Advan AFQMVERU Document 13/82/89/11:04:05 PCT-024-242 6H% Advan AFQMVERU Document 13/82/89/11:04:05 PCT-024-243 6H% Advan AFQMVERU Document 13/82/89/11:04:05 PCT-024-245 6H% Advan AFQMVERU Document 13/82/89/11:04:05 PCT-024-245 6H% Advan AFQMVERU Document 29/42/89/16:05:140 PCT-040-201 0H% Advan AFQMVERU <td></td> <td></td> <td></td> <td></td> <td></td> <td></td> <td></td>							
PCT-024-241 66% Adm ATDPN(DU) Document 27/4/5547 15:0-01:31 PCT-024-241/1 66% Chaowing Varum Document 138/0547 13:4:2:06 PCT-024-241/2 66% Adm ATDPN(DU) Document 138/0547 13:4:2:06 PCT-024-242 66% Adm ATDPN(DU) Document 27/4/547 15:0:0:26 PCT-024-242 66% Chaowing Varum Document 138/0547 13:4:0:0 PCT-024-242 66% Chaowing Varum Document 138/0547 13:4:0:0 PCT-024-243 66% Adm ATDPN(DU) Document 138/0547 13:4:0:0 PCT-024-244 66% Adm ATDPN(DU) Document 148/0547 13:4:0:1 PCT-024-245 66% Adm ATDPN(DU) Document 27/4/547 15:1:0:10 PCT-024-245 66% Adm ATDPN(DU) Document 27/4/547 15:1:0:10 PCT-024-245 66% Adm ATDPN(DU) Document 27/4/547 15:1:0:10 PCT-040-201 01% Adm ATDPN(DU) Document 19/5/547 15:1:0:0 PCT-041-203 01% Adm ATDPN(DU) <td>PCT-024-241 6fth Adm ATI[MUEU Document 2274(2347 16:04:31 PCT-024-241/1 6fth Charvierg Varume Document 138(2547 13:44:14 PCT-024-241/2 6fth Adm ATI[MUEU Document 138(2547 13:44:14 PCT-024-242 6fth Adm ATI[MUEU Document 238(2547 13:44:14 PCT-024-242 6fth Adm ATI[MUEU Document 138(2547 13:46:10 PCT-024-242 6fth Adm ATI[MUEU Document 138(2547 13:46:10 PCT-024-243 6fth Adm ATI[MUEU Document 139(2547 13:46:10 PCT-024-243 6fth Adm ATI[MUEU Document 139(2547 13:46:10 PCT-024-244 6fth Adm ATI[MUEU Document 139(2547 13:46:51 PCT-024-245 6fth Adm ATI[MUEU Document 139(2547 13:46:51 PCT-024-245 6fth Adm ATI[MUEU Document 139(2547 15:16:51 PCT-040-201 0115 Adm ATI[MUEU Document 139(2547 15:16:51 PCT-040-202 015 Adm ATI[MUEUU <t< td=""><td></td><td></td><td></td><td></td><td></td><td></td><td></td></t<></td>	PCT-024-241 6fth Adm ATI[MUEU Document 2274(2347 16:04:31 PCT-024-241/1 6fth Charvierg Varume Document 138(2547 13:44:14 PCT-024-241/2 6fth Adm ATI[MUEU Document 138(2547 13:44:14 PCT-024-242 6fth Adm ATI[MUEU Document 238(2547 13:44:14 PCT-024-242 6fth Adm ATI[MUEU Document 138(2547 13:46:10 PCT-024-242 6fth Adm ATI[MUEU Document 138(2547 13:46:10 PCT-024-243 6fth Adm ATI[MUEU Document 139(2547 13:46:10 PCT-024-243 6fth Adm ATI[MUEU Document 139(2547 13:46:10 PCT-024-244 6fth Adm ATI[MUEU Document 139(2547 13:46:51 PCT-024-245 6fth Adm ATI[MUEU Document 139(2547 13:46:51 PCT-024-245 6fth Adm ATI[MUEU Document 139(2547 15:16:51 PCT-040-201 0115 Adm ATI[MUEU Document 139(2547 15:16:51 PCT-040-202 015 Adm ATI[MUEUU <t< td=""><td></td><td></td><td></td><td></td><td></td><td></td><td></td></t<>							
PCT-024-241/1 68% Chaovieg Varum Document 13/02547 13/42547 13/42547 PCT-024-242 68% Chaovieg Varum Document 13/02547 13/42547 <td>PCT-024-241/1 Offser Charverg Varume Document 13/9/2547 13:42-05 PCT-024-242 Offser Advin ATE/PMERU Document 12/9/2547 13:44-14 PCT-024-242 Offser Advin ATE/PMERU Document 12/9/2547 13:46-10 PCT-024-242 Offser Advin ATE/PMERU Document 13/9/2547 13:46-10 PCT-024-242 Offser Charverng Varume Document 13/9/2547 13:46-10 PCT-024-242 Offser Advin ATE/PMERU Document 13/9/2547 13:46-10 PCT-024-243 Offser Advin ATE/PMERU Document 13/9/2547 13:46-10 PCT-024-245 Offser Advin ATE/PMERU Document 14/9/2547 11:46-51 PCT-024-245 Offser Advin ATE/PMERU Document 13/9/2547 15:16-51 PCT-024-245 Offser Advin ATE/PMERU Document 12/9/2547 15:16-51 PCT-024-245 Offser Advin ATE/PMERU Document 13/9/2547 15:16-51 PCT-040-201 015 Advin ATE/PMERU Document 10/9/2547 15:16:15 PCT-040-202<!--</td--><td></td><td></td><td></td><td></td><td></td><td></td><td></td></td>	PCT-024-241/1 Offser Charverg Varume Document 13/9/2547 13:42-05 PCT-024-242 Offser Advin ATE/PMERU Document 12/9/2547 13:44-14 PCT-024-242 Offser Advin ATE/PMERU Document 12/9/2547 13:46-10 PCT-024-242 Offser Advin ATE/PMERU Document 13/9/2547 13:46-10 PCT-024-242 Offser Charverng Varume Document 13/9/2547 13:46-10 PCT-024-242 Offser Advin ATE/PMERU Document 13/9/2547 13:46-10 PCT-024-243 Offser Advin ATE/PMERU Document 13/9/2547 13:46-10 PCT-024-245 Offser Advin ATE/PMERU Document 14/9/2547 11:46-51 PCT-024-245 Offser Advin ATE/PMERU Document 13/9/2547 15:16-51 PCT-024-245 Offser Advin ATE/PMERU Document 12/9/2547 15:16-51 PCT-024-245 Offser Advin ATE/PMERU Document 13/9/2547 15:16-51 PCT-040-201 015 Advin ATE/PMERU Document 10/9/2547 15:16:15 PCT-040-202 </td <td></td> <td></td> <td></td> <td></td> <td></td> <td></td> <td></td>							
PCT-024-241/2 68% Chaoverg Verume Document 130/2547 13-44:14 PCT-024-242 66% Adam ATRPM(EU Document 27/4547 15:06:26 PCT-024-242 66% Chaoverg Verume Document 130/2547 13:46:18 PCT-024-242 66% Chaoverg Verume Document 130/2547 13:46:10 PCT-024-243 66% Adam ATRPM(EU Document 130/2547 13:46:10 PCT-024-243 66% Adam ATRPM(EU Document 140/2547 13:46:51 PCT-024-245 66% Adam ATRPM(EU Document 140/2547 13:46:51 PCT-024-245 66% Adam ATRPM(EU Document 27/4547 15:65:46 PCT-024-245 66% Adam ATRPM(EU Document 27/4547 15:65:46 PCT-040-201 01% Adam ATRPM(EU Document 19/5247 15:19:46 PCT-040-202 01% Adam ATRPM(EU Document 19/5247 15:19:46 PCT-041-203 01% Adam ATRPM(EU Document 19/5247 15:19:46 PCT-041-201 01% Adam ATRPM(EU <td< td=""><td>PCT-024-241/2 68% Charveng Varunt Document 13/9/25/7 13-4614 PCT-024-242 66% Advan ATUPMEU Document 23/9/25/7 13-4618 PCT-024-242/ 66% Charveng Varunt Document 13/9/25/7 13-4618 PCT-024-242/ 66% Charveng Varunt Document 13/9/25/7 13-4618 PCT-024-243 66% Advan ATUPMEU Document 13/9/25/7 11-46-51 PCT-024-243 66% Advan ATUPMEU Document 13/9/25/7 11-46-51 PCT-024-243 66% Advan ATUPMEU Document 13/9/25/7 11-46-51 PCT-024-245 66% Advan ATUPMEU Document 13/9/25/7 11-46-51 PCT-024-245 66% Advan ATUPMEU Document 13/9/25/7 11-46-51 PCT-040-201 81% Advan ATUPMEU Document 13/9/25/7 115-16-54 PCT-040-202 81% Advan ATUPMEU Document 13/9/25/7 115-16-54 PCT-041-201 81% Advan ATUPMEU Document 13/9/25/7 115-17-55 PCT-041-201 81% Advan ATUPMEU Document</td><td></td><td></td><td></td><td></td><td></td><td></td><td></td></td<>	PCT-024-241/2 68% Charveng Varunt Document 13/9/25/7 13-4614 PCT-024-242 66% Advan ATUPMEU Document 23/9/25/7 13-4618 PCT-024-242/ 66% Charveng Varunt Document 13/9/25/7 13-4618 PCT-024-242/ 66% Charveng Varunt Document 13/9/25/7 13-4618 PCT-024-243 66% Advan ATUPMEU Document 13/9/25/7 11-46-51 PCT-024-243 66% Advan ATUPMEU Document 13/9/25/7 11-46-51 PCT-024-243 66% Advan ATUPMEU Document 13/9/25/7 11-46-51 PCT-024-245 66% Advan ATUPMEU Document 13/9/25/7 11-46-51 PCT-024-245 66% Advan ATUPMEU Document 13/9/25/7 11-46-51 PCT-040-201 81% Advan ATUPMEU Document 13/9/25/7 115-16-54 PCT-040-202 81% Advan ATUPMEU Document 13/9/25/7 115-16-54 PCT-041-201 81% Advan ATUPMEU Document 13/9/25/7 115-17-55 PCT-041-201 81% Advan ATUPMEU Document							
PCT-024-242 6FM Adam ATR/PMULU Document 271/4547 16.06.26 PCT-024-242/1 6FM Chaovierg Varum Document 130/0547 13.46.18 PCT-024-242/2 6FM Chaovierg Varum Document 130/0547 13.46.18 PCT-024-242/2 6FM Adam ATR/PMULU Document 130/0547 13.46.18 PCT-024-243 6FM Adam ATR/PMULU Document 130/0547 13.46.18 PCT-024-245 6FM Adam ATR/PMULU Document 140/0547 11.46.51 PCT-024-245 6FM Adam ATR/PMULU Document 140/0547 11.46.57 PCT-024-245 6FM Adam ATR/PMULU Document 271/0547 15.63.140 PCT-024-245 6FM Adam ATR/PMULU Document 190/0547 15.14.65 PCT-040-201 81% Adam ATR/PMULU Document 190/0547 15.14.65 PCT-040-202 81% Adam ATR/PMULU Document 190/0547 15.14.65 PCT-040-203 81% Adam ATR/PMULU Document 190/0547 15.14.65 PCT-040-203 81% Adam ATR/PMULU	PCT-024-242 6f% Advan ATE/PMUEU Document 22/4/2947 16:06:26 PCT-024-242/1 6f% Chaoving Varume Document 13/8/2947 13:46:10 PCT-024-242/1 6f% Chaoving Varume Document 13/8/2947 13:46:10 PCT-024-242/2 6f% Advan ATE/PMUEU Document 13/8/2947 13:46:10 PCT-024-243 6f% Advan ATE/PMUEU Document 13/8/2947 11:46:51 PCT-024-245 6f% Advan ATE/PMUEU Document 14/8/2947 11:46:51 PCT-024-245 6f% Advan ATE/PMUEU Document 22/4/2947 16:63:40 PCT-024-245 6f% Advan ATE/PMUEU Document 22/4/2947 16:63:40 PCT-040-201 81% Advan ATE/PMUEU Document 22/4/2947 16:63:40 PCT-040-202 81% Advan ATE/PMUEU Document 10/2/2947 15:16:16:4 PCT-040-203 81% Advan ATE/PMUEU Document 10/2/2947 15:21:55 PCT-040-203 81% Advan ATE/PMUEU Document 10/2/2947 15:21:55 PCT-040-203 81%							
PCT-024-242/1 66% Cheoremy Varues Document 13/02547 13-46.10 PCT-024-242/2 66% Advan ATR/PARU Document 13/02547 13-46.10 PCT-024-242/2 66% Advan ATR/PARU Document 13/02547 13-46.10 PCT-024-243 66% Advan ATR/PARU Document 13/02547 13-46.51 PCT-024-245 66% Advan ATR/PARU Document 14/02547 13-46.51 PCT-024-245 66% Advan ATR/PARU Document 14/02547 13-46.51 PCT-024-245 66% Advan ATR/PARU Document 27/02547 15-46.51 PCT-040-201 01% Advan ATR/PARU Document 19/02547 15-16-54 PCT-040-202 01% Advan ATR/PARU Document 19/02547 15-16-54 PCT-040-203 01% Advan ATR/PARU Document 19/02547 15-16-54 PCT-041-201 01% Advan ATR/PARU Document 19/02547 15-13.51 PCT-041-203 01%	PCT-024-252/1 66% Charverng Varuna Document 1.30/0247 (23-618) PCT-024-252/2 66% Charverng Varuna Document 1.30/0247 (23-618) PCT-024-252/2 66% Advin ATEVMERU Document 1.30/0247 (23-618) PCT-024-2543 66% Advin ATEVMERU Document 1.30/0247 (13-65.1) PCT-024-2545 66% Advin ATEVMERU Document 1.40/0247 (13-65.1) PCT-024-265 66% Advin ATEVMERU Document 2.70/0247 (16-51.40) PCT-024-265 66% Advin ATEVMERU Document 2.70/0247 (16-51.40) PCT-040-201 81% Advin ATEVMERU Document 1.97/0247 (16-16-51.40) PCT-040-202 81% Advin ATEVMERU Document 1.97/0247 (15-16-51.40) PCT-041-203 81% Advin ATEVMERU Document 1.97/0247 (15-17-45) PCT-041-201 81% Advin ATEVMERU Document 1.97/0247 (15-71-45) PCT-041-201 81% Advin ATEVMERU Document 1.97/0247 (15-71-45) PCT-041-201 <t< td=""><td></td><td></td><td></td><td></td><td></td><td></td><td></td></t<>							
PCT-024-242/2 68% Chaoverg Varum Document 13/8/2547 13-8/010 PCT-024-243 68% Advin ATR/94/000 Document 12/9/2547 16:50-56 PCT-024-244 68% Advin ATR/94/000 Document 14/9/2547 11:46:51 PCT-024-245 66% Advin ATR/94/000 Document 14/9/2547 11:46:57 PCT-024-245 66% Advin ATR/94/000 Document 27/9/2547 16:57 PCT-024-245 66% Advin ATR/94/000 Document 27/9/2547 16:57 PCT-024-201 61% Advin ATR/94/000 Document 27/9/2547 15:51:40 PCT-040-202 61% Advin ATR/94/000 Document 109/2547 15:19:46 PCT-040-203 61% Advin ATR/94/000 Document 109/2547 15:19:46 PCT-041-201 61% Advin ATR/94/000 Document 109/2547 15:19:46 PCT-041-201 61% Advin ATR/94/000 Document 109/2547 15:19:46 PCT-041-201 <td< td=""><td>PCT-024-242/2 68% Charverng Varuns Document 138/2547 (13-80-40) PCT-024-240 68% Advin ATR/MEEU Document 148/2547 (11-65.5) PCT-024-245 68% Advin ATR/MEEU Document 148/2547 (11-65.5) PCT-024-245 66% Advin ATR/MEEU Document 148/2547 (11-66.5) PCT-024-245 66% Advin ATR/MEEU Document 27/42547 (16.5)-40 PCT-024-245 66% Advin ATR/MEEU Document 27/42547 (16.5)-40 PCT-040-201 81% Advin ATR/MEEU Document 197/2547 (15.1)-40 PCT-040-202 81% Advin ATR/MEEU Document 197/2547 (15.1)-40 PCT-040-203 81% Advin ATR/MEEU Document 197/2547 (15.1)-40 PCT-041-201 81% Advin ATR/MEEU Document 197/2547 (15.1)-40 PCT-041-201 81% Advin ATR/MEEU Document 197/2547 (15.2)-45 PCT-041-201 81% Advin ATR/MEEU Document 197/2547 (15.2)-45 PCT-041-201 81% Advin ATR</td><td></td><td></td><td></td><td></td><td></td><td></td><td></td></td<>	PCT-024-242/2 68% Charverng Varuns Document 138/2547 (13-80-40) PCT-024-240 68% Advin ATR/MEEU Document 148/2547 (11-65.5) PCT-024-245 68% Advin ATR/MEEU Document 148/2547 (11-65.5) PCT-024-245 66% Advin ATR/MEEU Document 148/2547 (11-66.5) PCT-024-245 66% Advin ATR/MEEU Document 27/42547 (16.5)-40 PCT-024-245 66% Advin ATR/MEEU Document 27/42547 (16.5)-40 PCT-040-201 81% Advin ATR/MEEU Document 197/2547 (15.1)-40 PCT-040-202 81% Advin ATR/MEEU Document 197/2547 (15.1)-40 PCT-040-203 81% Advin ATR/MEEU Document 197/2547 (15.1)-40 PCT-041-201 81% Advin ATR/MEEU Document 197/2547 (15.1)-40 PCT-041-201 81% Advin ATR/MEEU Document 197/2547 (15.2)-45 PCT-041-201 81% Advin ATR/MEEU Document 197/2547 (15.2)-45 PCT-041-201 81% Advin ATR							
PCT-024-243 6H% Advin ATR/PMERU Document 17/9/2547 18:50:56 PCT-024-245 6H% Advin ATR/PMERU Document 14/0/2547 13:40:57 PCT-024-245 6H% Advin ATR/PMERU Document 14/0/2547 13:40:57 PCT-024-245 6H% Advin ATR/PMERU Document 27/0/2547 15:10:40 PCT-020-016 6H% Advin ATR/PMERU Document 27/0/2547 15:10:40 PCT-040-201 01% Advin ATR/PMERU Document 19/0/2547 15:10:46 PCT-040-202 01% Advin ATR/PMERU Document 19/0/2547 15:10:46 PCT-040-203 01% Advin ATR/PMERU Document 19/0/2547 15:10:46 PCT-041-203 01% Advin ATR/PMERU Document 19/0/2547 15:30:45 PCT-041-201 01% Advin ATR/PMERU Document 19/0/2547 15:30:45 PCT-041-202 01% Advin ATR/PMERU Document 19/0/2547 15:31:51 PCT-041-203 01% Advin ATR/PMERU Document 19/0/2547 15:31:51 PCT-041-203 01% Advin	PCT-024-243 6H% Advan ATE/PMERU Document 12/P/24711.65.056 PCT-024-243 6H% Advan ATE/PMERU Document 14/R254711.46.51 PCT-024-245 6H% Advan ATE/PMERU Document 14/R254711.46.51 PCT-024-245 6H% Advan ATE/PMERU Document 21/R254711.46.51 PCT-024-245 6H% Advan ATE/PMERU Document 21/R2547115.16.51 PCT-040-201 8H% Advan ATE/PMERU Document 19/R2547115.16.54 PCT-040-202 8H% Advan ATE/PMERU Document 19/R2547115.16.54 PCT-040-203 8H% Advan ATE/PMERU Document 19/R2547115.16.54 PCT-041-203 8H% Advan ATE/PMERU Document 19/R2547115.17.55 PCT-041-201 8H% Advan ATE/PMERU Document 19/R2547115.17.45 PCT-041-202 8H% Advan ATE/PMERU Document 19/R2547115.41.51 PCT-041-203 8H% Advan ATE/PMERU Document 19/R2547115.41.51 PCT-041-203 8H% Advan ATE/PMERU							
PCT-024-244 68% Advan ATE/PKULU Document 149/c267 1146/51 PCT-024-245 66% Advan ATE/PKULU Document 149/c267 1146/57 PCT-024-245 66% Advan ATE/PKULU Document 271/c267 164/57 PCT-024-245 66% Advan ATE/PKULU Document 271/c267 164/57 PCT-024-2016 66% Advan ATE/PKULU Document 271/c267 151/65 PCT-040-201 01% Advan ATE/PKULU Document 195/c267 151/65 PCT-040-202 01% Advan ATE/PKULU Document 195/c267 151/65 PCT-041-203 01% Advan ATE/PKULU Document 195/c267 151/26 PCT-041-203 01% Advan ATE/PK	PCT-024-244 6FM Advan ATUMUEU Document 14/8/2547 11:46-51 PCT-024-245 6FM Advan ATUMUEU Document 14/8/2547 11:46-51 PCT-024-245 6FM Advan ATUMUEU Document 27/9/2547 16:51:40 PCT-024-245 6FM Advan ATUMUEU Document 27/9/2547 16:51:40 PCT-024-2016 6FM Advan ATUMUEU Document 27/9/2547 15:16:54 PCT-040-202 81% Advan ATUMUEU Document 19/9/2547 15:16:44 PCT-040-202 81% Advan ATUMUEU Document 19/9/2547 15:21:55 PCT-040-202 81% Advan ATUMUEU Document 19/9/2547 15:21:56 PCT-041-201 81% Advan ATUMUEU Document 19/9/2547 15:21:56 PCT-041-202 81% Advan ATUMUEU Document 19/9/2547 15:21:56 PCT-041-202 81% Advan ATUMUEU Document 19/9/2547 15:21:57 PCT-041-202 81% Advan ATUMUEU Document 19/9/2547 15:21:58 PCT-041-202 81% Advan ATUMUEUU							
PCT-024-245 64% AdmA RUPP/URU Document 14%/C547 14%/C547 PCT-029-016 64% AdmA RUPP/URU Document 27/4/C547 14%/C547 PCT-029-016 64% AdmA RUPP/URU Document 27/4/C547 15%/C547 PCT-040-021 01% AdmA RUPP/URU Document 19%/C547 15%/C547 PCT-040-023 01% AdmA RUPP/URU Document 19%/C547 15%/C547 PCT-040-023 01% AdmA RUPP/URU Document 19%/C547 15%/C547 PCT-041-203 01% AdmA RUPP/URU Document 19%/C547 15%/C547 PCT-041-201 01% AdmA RUPP/URU Document 19%/C547 15%/C547 PCT-041-203 01% AdmA RUPP/URU	PCT-024-245 6fth Admn ATUMUEU Document 14/02147 (1-40.57) PCT-022-016 6fth Admn ATUMUEU Document 27/42547 (16.51-40) PCT-022-016 6fth Admn ATUMUEU Document 27/42547 (16.51-40) PCT-042-021 81% Admn ATUMUEU Document 19/52547 (15.16.54) PCT-040-022 81% Admn ATUMUEU Document 19/52547 (15.16.54) PCT-040-023 81% Admn ATUMUEU Document 19/52547 (15.16.54) PCT-041-203 81% Admn ATUMUEU Document 19/52547 (15.17.55) PCT-041-201 81% Admn ATUMUEU Document 19/52547 (15.19.42) PCT-041-201 81% Admn ATUMUEU Document 19/52547 (15.19.42) PCT-041-203 81% Admn ATUMUEU Document 19/52547 (15.19.42) PCT-041-203 81% Admn ATUMUEU Document 19/52547 (15.19.43) PCT-041-203 81% Admn ATUMUEU Document 19/52547 (15.19.43) PCT-049-203 80% Admn ATUMUEUU							
PCT-029-016 66% Admn ATD/%102U Document 271/(2547 16:01:40 PCT-029-016 66% Admn ATD/%102U Document 271/(2547 16:01:40 PCT-040-010 01% Admn ATD/%102U Document 271/(2547 16:01:40 PCT-040-021 01% Admn ATD/%102U Document 195/2547 15:19-06 PCT-040-023 01% Admn ATD/%102U Document 195/2547 15:19-16 PCT-040-023 01% Admn ATD/%102U Document 195/2547 15:19-16 PCT-041-020 01% Admn ATD/%102U Document 195/2547 15:15 PCT-041-020 01% Admn ATD/%102U Document 195/2547 15:15 PCT-041-020 01% Admn ATD/%102U	PCT-029-016 68% Admn ATUMVERU Document 27/4/CMT 16/31-00 PCT-029-016 68% Admn ATUMVERU Document 27/4/CMT 16/31-00 PCT-040-021 01% Admn ATUMVERU Document 27/4/CMT 15:16-54 PCT-040-021 01% Admn ATUMVERU Document 10%2547 15:19-46 PCT-040-023 01% Admn ATUMVERU Document 10%2547 15:19-46 PCT-040-023 01% Admn ATUMVERU Document 10%2547 15:19-46 PCT-041-021 01% Admn ATUMVERU Document 10%2547 15:19-46 PCT-041-021 01% Admn ATUMVERU Document 10%2547 15:19-47 PCT-041-021 01% Admn ATUMVERU Document 10%2547 15:41-51 PCT-041-020 01% Admn ATUMVERU Document 10%2547 15:41-51 PCT-041-021 00% Admn ATUMVERU Document 10%2547 15:41-51 PCT-049-020 00% Admn ATUMVERU Document 10%2547 15:41-51 PCT-049-020 00% Admn ATUMVERU Document							
PCT-0429-016 68% Admn ATB/94/08J Document 27/4/2547 16:51-40 PCT-040-202 81% Admn ATD/94/08J Document 19/2/2547 15:16:54 PCT-040-202 81% Admn ATD/94/08J Document 19/2/2547 15:16:54 PCT-040-202 81% Admn ATD/94/08J Document 19/2/2547 15:19:46 PCT-041-203 81% Admn ATD/94/08J Document 19/2/2547 15:19:46 PCT-041-201 81% Admn ATD/94/08J Document 19/2/2547 15:39:46 PCT-041-202 81% Admn ATD/94/08J Document 19/2/2547 15:39:42 PCT-041-203 81% Admn ATD/94/08J Document 19/2/2547 15:41:51 PCT-041-203 81% Admn ATD/94/08J Document 19/2/2547 15:41:51 PCT-041-203 81% Admn ATD/94/08J Document 19/2/2547 15:41:51 PCT-045-201 00% Admn ATD/94/08J Document 1/1/2/2547 16:12:55 PCT-049-207 0	PCT-029-016 66% Admn ATMMERU Document 22/4/2547 16/51-40 PCT-040-202 81% Admn ATMMERU Document 19/5247 15:16-654 PCT-040-202 81% Admn ATMMERU Document 19/5247 15:16-654 PCT-040-202 81% Admn ATMMERU Document 19/5247 15:15-654 PCT-040-202 81% Admn ATMMERU Document 19/5247 15:57-45 PCT-041-201 81% Admn ATMMERU Document 19/5247 15:73-45 PCT-041-201 81% Admn ATMMERU Document 19/5247 15:73-45 PCT-041-202 81% Admn ATMMERU Document 19/5247 15:73-45 PCT-041-203 81% Admn ATMMERU Document 19/5247 15:43-41 PCT-041-203 81% Admn ATMMERU Document 19/5247 15:10:31 PCT-045-201 80% Chaowing Varum Document 19/5247 15:10:31 PCT-049-207 80% Chaowing Varum Document 19/10/2547 19:10:23 PCT-049-201 80% Chaowing Varum Document <td></td> <td></td> <td></td> <td></td> <td></td> <td></td> <td></td>							
PCT-040-201 B1% Admin ATE(PMUBL) Document 197/2547 151:654 PCT-040-202 B1% Admin ATE(PMUBL) Document 197/2547 151:654 PCT-040-203 B1% Admin ATE(PMUBL) Document 197/2547 151:946 PCT-040-203 B1% Admin ATE(PMUBL) Document 197/2547 151:946 PCT-041-201 B1% Admin ATE(PMUBL) Document 197/2547 151:947 PCT-041-201 B1% Admin ATE(PMUBL) Document 197/2547 151:91:91 PCT-041-202 B1% Admin ATE(PMUBL) Document 197/2547 151:91:91 PCT-041-203 B1% Admin ATE(PMUBL) Document 197/2547 151:91:91 PCT-041-203 B1% Admin ATE(PMUBL) Document 197/2547 151:91:91 PCT-049-205 B0% Chaoverng Varum Document 111/2547 150:021 PCT-049-205 B0% Chaoverng Varum Document 111/2547 154:125 PCT-0492-207	PCT-040-201 01% Advan ATUMMERU Document 19/72/84/15/16/34 PCT-040-202 01% Advan ATUMMERU Document 19/72/84/15/16/34 PCT-040-203 01% Advan ATUMMERU Document 19/72/84/15/16/34 PCT-040-203 01% Advan ATUMMERU Document 19/72/84/15/16/34 PCT-041-201 01% Advan ATUMMERU Document 19/72/84/15/37/45 PCT-041-203 01% Advan ATUMMERU Document 19/72/84/15/37/45 PCT-045-200 27% Advan ATUMMERU Document 19/72/84/15/37/45 PCT-045-201 00% Advan ATUMMERU Document 19/72/84/15/37/45 PCT-045-201 00% Advan ATUMMERU Document 10/12/84/16/12/85 PCT-045-201 00% Advan ATUMMERU <							
PCT-040-202 B1% Advan ATD/PV(EUL) Document 19/2/2547 15:19:46 PCT-040-203 B1% Advan ATD/PV(EUL) Document 19/2/2547 15:21:55 PCT-041-203 B1% Advan ATD/PV(EUL) Document 19/2/2547 15:21:55 PCT-041-203 B1% Advan ATD/PV(EUL) Document 19/2/2547 15:21:55 PCT-041-201 B1% Advan ATD/PV(EUL) Document 19/2/2547 15:32:942 PCT-041-203 B1% Advan ATD/PV(EUL) Document 19/2/2547 15:43:1 PCT-041-203 B1% Advan ATD/PV(EUL) Document 19/2/2547 15:43:1 PCT-041-203 B1% Advan ATD/PV(EUL) Document 19/2/2547 15:43:1 PCT-045-201 D0% Advan ATD/PV(EUL) Document 2/4/2547 15:00:31 PCT-049-207 D0% Advan ATD/PV(EUL) Document 1/11/2547 16:12:35 PCT-049-207 D1% Advan ATD/PV(EUL) Document 1/11/2547 16:12:35 PCT-049-200 D0% Chaovierg Verument 1/11/2547 16:12:35 ECT-075-010 PCT-049-201 B	PCT-040-202 B1% Advan ATUMUEU Document 19/2047 15:19:46 PCT-040-203 B1% Advan ATUMUEU Document 19/2047 15:17:45 PCT-041-203 B1% Advan ATUMUEU Document 19/2047 15:17:45 PCT-041-203 B1% Advan ATUMUEU Document 19/2047 15:17:45 PCT-041-201 B1% Advan ATUMUEU Document 19/2047 15:19:42 PCT-041-203 B1% Advan ATUMUEU Document 19/2047 15:19:42 PCT-041-203 B1% Advan ATUMUEU Document 19/2047 15:10:43 PCT-041-203 B1% Advan ATUMUEU Document 19/2047 15:40:11 PCT-045-201 B0% Advan ATUMUEU Document 2/2047 15:10:43 PCT-049-207 B1% Advan ATUMUEU Document 1/1/2047 16:12:25 PCT-049-207 B1% Advan ATUMUEU Document 1/1/2047 16:12:35 PCT-049-207 B1% Advan ATUMUEU Document 1/1/2047 16:12:35 PCT-049-201 B1% Advan ATUMUEUU Document							
PCT-040-203 01% Admin AftpMyEBU Document 19/0/2547 15:32:45 PCT-041-201 01% Admin AftpMyEBU Document 19/0/2547 15:32:45 PCT-041-201 01% Admin AftpMyEBU Document 19/0/2547 15:32:45 PCT-041-201 01% Admin AftpMyEBU Document 19/0/2547 15:32:45 PCT-041-202 01% Admin AftpMyEBU Document 19/0/2547 15:43:41 PCT-041-203 01% Admin AftpMyEBU Document 19/0/2547 15:43:41 PCT-041-203 01% Admin AftpMyEBU Document 19/0/2547 15:43:41 PCT-045-201 00% Admin AftpMyEBU Document 26/0/2547 15:43:41 PCT-045-205 00% Chaowing Yarum Document 10/0/2547 15:25 PCT-045-205 00% Chaowing Yarum Document 10/0/2547 10:40:25 PCT-045-206 00% Chaowing Yarum Document 10/0/2547 10:40:15 PCT-045-207 01% Admin AftpMyEBU Document 10/0/2547 10:40:15 PCT-045-208 00% Ch	PCT-040-203 01% Advan AT&IMMERU Document 19%2547 15:21-35 PCT-041-201 01% Advan AT&IMMERU Document 19%2547 15:37-45 PCT-041-201 01% Advan ATMIMERU Document 19%2547 15:37-45 PCT-041-201 01% Advan ATMIMERU Document 19%2547 15:37-45 PCT-041-202 01% Advan ATMIMERU Document 19%2547 15:07-45 PCT-041-203 01% Advan ATMIMERU Document 19%2547 15:07-43 PCT-045-201 00% Advan ATMIMERU Document 19%2547 15:07-31 PCT-045-201 00% Advan ATMIMERU Document 19%2547 15:07-31 PCT-045-205 00% Chaving Varume. Document 111/2547 16:07-31 PCT-045-207 01% Advan ATMIMERU Document 111/12547 16:17-35 PCT-045-207 01% Advan ATMIMERU Document 111/12547 16:17-35 PCT-045-207 01% Advan ATMIMERU Document 111/12547 16:17-35 PCT-047-040 01% Advan ATMIMERU <td< td=""><td></td><td></td><td></td><td></td><td></td><td></td><td></td></td<>							
PCT-041-200 01% Advins ATR/PM/ERD Document 19/02547 15:32-46 PCT-041-201 01% Advins ATR/PM/ERD Document 19/02547 15:32-46 PCT-041-201 01% Advins ATR/PM/ERD Document 19/02547 15:32-46 PCT-041-203 01% Advins ATR/PM/ERD Document 19/02547 15:43-14 PCT-041-203 01% Advins ATR/PM/ERD Document 19/02547 15:43-14 PCT-045-200 70% Advins ATR/PM/ERD Document 2/02547 15:43-14 PCT-045-201 00% Advins ATR/PM/ERD Document 2/02547 15:43-14 PCT-045-201 00% Advins ATR/PM/ERD Document 2/02547 15:15:43 PCT-049-207 01% Advins ATR/PM/ERD Document 10/102547 9:04:02 PCT-049-200 00% Chaovierg Varume Document 10/102547 9:04:02 PCT-049-200 01% Advins ATR/PM/ERD Document 10/102547 9:04:02 PCT-049-200 01% Advins ATR/PM/ERD Document 10/102547 9:04:02 PCT-049-200 01%	PCT-041-200 B1% Advar. AFI(PMERU Document 10%2047 15:57:45 PCT-041-201 B1% Advar. AFI(PMERU Document 10%2047 15:57:45 PCT-041-203 B1% Advar. AFI(PMERU Document 10%2047 15:57:45 PCT-041-203 B1% Advar. AFI(PMERU Document 10%2047 15:57:45 PCT-041-203 B1% Advar. AFI(PMERU Document 10%2047 15:47:15:43 PCT-045-200 20% Advar. AFI(PMERU Document 7/42547 15:00:31 PCT-045-201 80% Advar. AFI(PMERU Document 2/42547 15:12:54 PCT-045-201 80% Chaovierg Varuma. Document 1/12/247 17:15:143 PCT-045-203 80% Chaovierg Varuma. Document 1/12/247 17:15:143 PCT-045-201 80% Advar. AFI(PMERU Document 1/12/247 11:16:12:35 PCT-045-203 80% Advar. AFI(PMERU Document 1/11/247 11:16:13 PCT-045-201 81% Advar. AFI(PMERU Document 1/11/247 11:16:13 PCT-045-201 81% Ad							
PCT-041-201 01% Admin ATB/PMURU Document 19//2547 15:30-42 PCT-041-202 01% Admin ATB/PMURU Document 19//2547 15:31-31 PCT-041-202 01% Admin ATB/PMURU Document 19//2547 15:41-31 PCT-041-203 01% Admin ATB/PMURU Document 19//2547 15:41-31 PCT-041-203 01% Admin ATB/PMURU Document 74//2547 15:41-31 PCT-045-201 00% Admin ATB/PMURU Document 74//2547 15:40-31 PCT-049-205 00% Chemotyper 04//2547 15:40-31 PCT-049-207 01% Admin ATB/PMURU Document 14/10/2547 14/10/2547 16:20-35 PCT-049-207 01% Admin ATB/PMURU Document 14/10/2547 16:20-35 PCT-049-201 01% Admin ATB/PMURU Document 14/10/2547 15:26:46 PCT-075-010 01% Admin ATB/PMURU Document 14/11/2547 15:26:46 PCT-075-010 01%	PCT-041-201 01% Admin ATR/MREU Document 197(2471 15:39-42 PCT-041-202 01% Admin ATR/MREU Document 197(2471 15:39-42 PCT-041-203 01% Admin ATR/MREU Document 197(2471 15:37-41 PCT-041-203 01% Admin ATR/MREU Document 197(2471 15:37-41 PCT-045-200 27% Admin ATR/MREU Document 742747 15:00:31 PCT-045-201 00% Admin ATR/MREU Document 242/32547 12:15:43 PCT-049-205 00% Charver ATR/MREU Document 14125547 16:00:31 PCT-049-205 00% Charver MUREU Document 14125547 16:00:31 PCT-049-205 00% Charver MUREU Document 1410(2547 9:04:02 PCT-049-205 00% Charver MUREU Document 1410(2547 14:01:53 PCT-049-205 00% Charver MUREU Document 1410(2547 14:01:53 PCT-049-201 01% Admin ATR/MREU Document 1411(2547 15:10:39 PCT-075-010 01% Admin ATR/MREU <			Document		83%	PCT-041-200	PC
PCT-041-203 B1% Adem ATR/MEDU Document 19/2/2547 15:00:1 PCT-045-200 70% Adem ATR/MEDU Document 7/4/2547 15:00:1 PCT-045-201 80% Adem ATR/MEDU Document 2/6/2547 15:00:1 PCT-045-205 80% Observent 2/6/2547 15:00:1 PCT-045-205 80% Observent 1/1/2547 16:00:1 PCT-049-207 81% Adem ATR/MEDU Document 1/1/2547 16:00:1 PCT-049-207 81% Adem ATR/MEDU Document 1/1/12547 16:00:1 PCT-049-207 81% Adem ATR/MEDU Document 1/1/12547 16:00:1 PCT-049-207 81% Adem ATR/MEDU Document 1/1/12547 16:00:1 PCT-042-201 81% Adem ATR/MEDU Document 1/1/12547 15:26:46 PCT-075-001 81% Adem ATR/MEDU Document 1/1/12547 19:92:01 PCT-075-010 81% Adem ATR/MEDU Document 1/1/12547 19:92:01 PCT-075-010 81% Adem ATR/MEDU Document 1/1/12547 19:92:01	PCT-041-203 B1% Advan AFN/MERU Document 19/2047 15-13-41 PCT-045-200 27% Advan AFN/MERU Document 7/42747 15:00:31 PCT-045-201 00% Advan AFN/MERU Document 24/32547 12:15:43 PCT-045-201 00% Charver AFN/MERU Document 24/32547 12:15:43 PCT-049-205 00% Charver AFN/MERU Document 11/32547 16:12:35 PCT-049-207 01% Advan AFN/MERU Document 11/32547 16:12:35 PCT-049-207 01% Advan AFN/MERU Document 10/102547 14:01:53 PCT-049-207 01% Advan AFN/MERU Document 10/102547 14:01:53 PCT-049-207 01% Advan AFN/MERU Document 10/102547 14:01:53 PCT-072-001 01% Advan AFN/MERU Document 10/112547 19:22:01 PCT-075-010 01% Advan AFN/MERU Document 11/12547 19:10:39 PCT-075-010 01% Advan AFN/MERU Document 17/12249 9:31:33 PCT-075-010 01% Advan AFN/MERU			Document	Admin ATE/PM/EEU	03%	PCT-041-201	PC
PCT-045-200 70% Advan ATD/PM(RUU Document 7/4/214/21500:31 PCT-045-201 00% Advan ATD/PM(RUU Document 26/21547 27:15:43 PCT-045-201 00% Chaovierg Varume Document 1/1/(2547 12:15:43 PCT-045-203 00% Chaovierg Varume Document 1/1/(2547 12:15:43 PCT-049-207 01% Advan ATD/PM(RU Document 1/1/(2547 12:15:43 PCT-049-207 01% Advan ATD/PM(RU Document 1/1/(2547 12:16:43 PCT-049-200 01% Advan ATD/PM(RU Document 1/1/(2547 12:16:43 PCT-075-010 01% Advan ATD/PM(RU Document 1/1/(2547 12:16:47 PCT-075-010 01% Advan ATD/PM(RU Document 1/1/(2547 12:16:47 PCT-075-010 01% Advan ATD/PM(RU Document 1/1/(2547 12:19:19) PCT-075-010 01% Advan ATD/PM(RU Document 1/1/(2547 12:19:19) PCT-075-010 01% Advan ATD/PM(RU Document 1/1/(2547 12:19:19) PCT-075-010 01%	PCT-045-200 29% Advan ATQMVERU Document 7/4/2547 7/4/2547 7/1/2547 PCT-045-201 00% Advan ATQMVERU Document 20/2547 17/1543 PCT-045-201 00% Chaoving Varuma. Document 1/1/2547 16/12-25 PCT-049-205 00% Chaoving Varuma. Document 1/1/2547 16/12-25 PCT-049-207 01% Advan ATQMVERU Document 1/1/2547 16/12-25 PCT-049-207 01% Advan ATQMVERU Document 1/1/12547 16/12-25 PCT-049-2001 01% Advan ATQMVERU Document 1/1/12547 16/12-26 PCT-049-201 01% Advan ATQMVERU Document 1/1/12547 16/12-26 PCT-075-010 01% Advan ATQMVERU Document 1/1/12547 16/12-20 PCT-075-010 01% Advan ATQMVERU Document 1/1/12547 16/12-20 PCT-075-010 01% Advan ATQMVERU Document 1/1/12547 16/10-29 PCT-075-010		19/5/2547 15:41:51	Document				
PCT-045-201 00% Admn AftpMMERUJ Document 2/b/2547 12:15:43 PCT-049-205 00% Chemovery 1/1/2547 16:12:05 PCT-049-207 01% Admn AftpMMERUJ Document 1/1/2547 16:12:05 PCT-049-207 01% Admn AftpMMERUJ Document 1/0/12547 16:12:05 PCT-049-207 01% Admn AftpMMERUJ Document 1/0/12547 16:12:05 PCT-049-208 00% Chemovery 1/0/12547 16:12:05 1/0 PCT-049-209 00% Chemovery 1/0/12547 16:12:05 1/0 PCT-049-201 01% Admn AftpMMERUJ Document 1/0/12547 16:12:05 PCT-049-201 01% Admn AftpMMERUJ Document 1/1/12547 15:12:01 PCT-075-010 01% Admn AftpMMERUJ Document 1/1/12547 19:19:09 PCT-075-010 01% Admn AftpMMERUJ Document 1/1/12547 19:19:09 PCT-075-010 01% Admn AftpMMERUJ Document 1/1/12547 19:19:09 PCT-075-010 01% Admn AftpMMERUJ Document 1/1	PCT-045-201 00% Admin ATS/MREU Document 24/32547 12:15:43 PCT-049-205 00% Charvier ATS/MREU Document 11/32547 16:12:35 PCT-049-205 01% Admin ATS/MREU Document 11/32547 16:12:35 PCT-049-207 01% Admin ATS/MREU Document 10/302547 14:01:35 PCT-0475-001 01% Admin ATS/MREU Document 11/32547 15:02:01 PCT-075-010 01% Admin ATS/MREU Document 17/32547 15:02:01 PCT-075-010 01% Admin ATS/MREU Document 17/32547 15:02:09 PCT-075-010 01% Admin ATS/MREU Document 17/32547 9:31:03 PCT-075-010 01% Admin ATS/MREU Document 17/32547 9:31:03 PCT-075-010 01% Document <		19/5/2547 15:43:41	Document				
PCT-049-205 B0% Cheoremy Varum Document 1/11/2547 15-12:25 PCT-049-205 B0% Admin ATEPP4(EU Document 14/12/2547 9-04:02 PCT-049-205 B0% Cheoremy Varum Document 10/10/2547 9-04:02 PCT-049-206 B1% Admin ATEPP4(EU Document 24/62/847 33:254-66 PCT-075-001 B1% Admin ATEPP4(EU Document 24/62/847 33:254-66 PCT-075-010 B1% Admin ATEPP4(EU Document 1/11/2547 19:19:19:09 PCT-075-010 B1% Admin ATEP94(EU Document 1/11/2547 19:19:19:09 Ream Infilms (The Thin Admin	PCT-049-205 B0% Charverog Variantin. Document 11/12/547 16:12:25 PCT-049-205 01% Advin ATEVMEDU Document 19/10/2547 9:04:02 PCT-049-205 00% Charvierog Variantin. Document 19/10/2547 9:04:02 PCT-049-205 01% Advin ATEVMEDU Document 19/10/2547 9:04:02 PCT-049-205 01% Advin ATEVMEDU Document 29/9/2547 13:26:46 PCT-076-001 01% Advin ATEVMEDU Document 1/11/2547 19:22:01 PCT-076-010 01% Advin ATEVMEDU Document 1/11/2547 19:29 PCT-076-010 01% Advin ATEVMEDU Document 1/11/2547 19:09 PCT-076-010 01% Advin ATEVMEDU Document 1/11/2547 19:01 PCT-076-010 01% Document							
PCT-049-207 01% Admin ATR/PM/EUU Document 14/10/2547 9404:02 PCT-049-207 00% Chaosivery 100/10/247 14140/53 PCT-049-200 00% Chaosivery 100/10/247 14140/53 PCT-049-200 01% Admin ATR/PM/EUU Document 10/12/247 14140/53 PCT-075-001 01% Admin ATR/PM/EUU Document 1/11/2547 157:25:01 PCT-075-001 01% Admin ATR/PM/EUU Document 1/71/12547 157:25:01 PCT-075-001 01% Admin ATR/PM/EUU Document 1/71/12547 157:29 PCT-075-010 01% Admin ATR/PM/EUU Document 1/71/12547 157:29 PCT-075-010 01% Admin ATR/PM/EUU Document 1/71/12547 157:99 PCT-075-010 01% Admin ATR/PM/EUU Document 1/71/12547 157:97 PCT-075-010 01% Admin ATR/PM/EUU Document 1/71/12547 157:97 PCT-075-011 01% Admin ATR/PM/EUU Document 1/71/12547 157:97	PCT-049-207 01% Admin AFI[MIELU Document 14/30/2547 9.04-02 PCT-049-200 00% Charving Varumation Document 10/30/2547 14/40/13 PCT-049-200 01% Admin AFI[MIELU Document 10/30/2547 14/40/13 PCT-049-200 01% Admin AFI[MIELU Document 248/2547 13:25:46 PCT-075-001 01% Admin AFI[MIELU Document 1/11/2547 13:25:46 PCT-075-001 01% Admin AFI[MIELU Document 1/11/2547 15:10:39 PCT-075-000 01% Admin AFI[MIELU Document 1/11/2547 15:10:39 PCT-075-001 01% Admin AFI[MIELU Document 1/11/2547 15:10:39 PCT-075-010 01% Admin AFI[MIELU Document 1/11/2547 15:10:39 PCT-075-010 01% Admin AFI[MIELU Document 1/11/2547 15:10:39 PCT-075-010 01% Admin AFI[MIELU Document 1/11/2547 16:10:39 PCT-075-010 01% Admin AFI[MIELU Document 1/11/2547 16:00:38 Determ Infilment Witerus Procumen							
PCT-049-200 00% Chaovierg Varum Document 10/10/254/14/00/53 PCT-072-001 01% Admin ATB/94/EUL Document 24/6/254713-22-01 PCT-072-001 01% Admin ATB/94/EUL Document 24/6/254713-22-01 PCT-075-010 01% Admin ATB/94/EUL Document 1/11/2547151-1919 PCT-075-010 01% Admin ATB/94/EUL Document 1/21/2547191-19199 PCT-075-010 01% Admin ATB/94/EUL Document 1/21/254719-19199 PCT-075-010 01% Admin ATB/94/EUL Document 1/21/254719-191-1919	PCT-049-200 00% Charvierg Variant. Document 10/10/2547 14140153 PCT-072-001 01% Advin ATR/MEU Document 29/2547 13:26-16 PCT-072-001 01% Advin ATR/MEU Document 11/12/547 17:22-01 PCT-075-010 01% Advin ATR/MEU Document 17/12/247 17:22-01 PCT-075-010 01% Advin ATR/MEU Document 17/12/247 97:22:01 PCT-075-010 01% Advin ATR/MEU Document 17/12/247 97:22:01 PCT-075-010 01% Advin ATR/MEU Document 17/12/247 97:31:33 PCT-075-010 01% Advin ATR/MEU Document 17/12/247 97:31:03 PCT-075-010 01% Advin ATR/MEU Document 17/12/247 97:31:03							
PCT-022-001 B11% Advm: AFE(MVLEUJ Document 2416/2547 3-26-46 PCT-025-004 01% Advm: AFE(MVLEUJ Document 1/11/2547 1/12/2547 1/1	PCT-072-001 B1% Admin ATB/MREU Document 249/258/7 3::56-46 PCT-075-010 B1% Admin ATB/MREU Document (11/559/2):222-01 PCT-075-010 B1% Admin ATB/MREU Document (11/559/2):222-01 PCT-075-010 B1% Admin ATB/MREU Document 17/11/254/7 15(19):39 PCT-075-010 B1% Admin ATB/MREU Document 17/11/254/7 15(10):39 PCT-075-010 B1% Admin ATB/MREU Document 17/11/254/7 15(10):39 PCT-075-010 B1% Admin ATB/MREU Document 17/11/254/7 15(10):39 PCT-075-010 B1% Chancher Minine Witement PCI-1020-011 17/11/254/7 15(10):39							
PCT-074-004 01% Admin AFD/PM/EBU Document 1/11/2547 17:22:01 PCT-075-010 01% Admin AFD/PM/EBU Document 17/11/2547 15:19:39 PCT-102-009 01% Admin AFD/PM/EBU Document 7/12/2547 9:11:33 Steam behine When 2Minor 04 01% Chemisern Variane Document 7/12/2547 9:01:33	PCT-074-004 01% Admin ATE\PM\EBU Document 1/11/2547 17:22:01 PCT-075-010 01% Admin ATE\PM\EBU Document 17/31/2547 15:19:39 PCT-102-009 01% Admin ATE\PM\EBU Document 7/21/2247 9:31:33 Steam behine When Stites DH 81% Chamiero Varue Document 99(310547 16:50:38							
PCT-025-010 01% Admin ATD/PM/DEU Document 17/11/2547 15:19:39 PCT-102-009 01% Admin ATD/PM/DEU Document 7/12/2547 9:31:33 Chamba Minus Witcher Minus ATD/PM/DEU Document 7/12/2547 9:31:33 Chamba Minus Witcher Minus ATD/PM/DEU Document 7/11/2547 16:01:28	PCT-027-010 01% Admin ATE(PMUERU Document 17/11/2547 15:19:39 PCT-102-009 01% Admin ATE(PMUERU Document 7/12/2547 9:51:03 Schwan before Waters 21% Character Marcine 7/12/2547 9:51:03							
PCT-102-009 81% Admin ATB/IPV(EBU Document 7/12/2547 9:31:33 Shaws turbine iRhos 298ms Dit	PCT-102-009 81% Admin ATD/IPV/EBU Document 7/12/2547 9-31:33 Sham turbine When 2016 04 81% Chamdren Varune Document 20131/2547 14-50:38							
Steam Indiane Winn 20000 DN 8135 Characterist Variane Processed 20011054716-50-28	Steam hubble Wrinn 20000 194 81% Changing Varues Dog weet 2901 12547 16-50-28							
			20011200710-00220	Treiner.	The second s	and the second s		
					nts Loaded	rieved All Docume	36 documents retrieve	29.

Figure 6.8 View Display of Search Results when use Search By Drawing Form

Table 6.7 shows the search results comparison between not searching by system code and using system code to search. When the user performs search by specify only the keyword "Steam Turbine", as a full-text search the system will retrieve the drawing documents whose document's description contains "Steam Turbine" text, as a result, the amount of documents retrieved are abundant. But when the user performs search by specify the keyword and the system group of that keyword (System Code) as known as "Drawing Reference", the system will search only the documents that contains "Steam Turbine" in their description and their drawing references must be in the group of "TGA- Turbine System". By doing so, the amount of documents retrieved is reduced dramatically. If the user specify in much details, the search results are more accurate.

100

Table 6.7 Search Results Comparison between Non-Using and Using SystemCode of Search by Drawing Form

Description	Revision	Drawing	Amount of
		Reference	Documents Retrieved
Steam Turbine	-	-	36
Steam Turbine	-	TGA	3
Steam Turbine	A	TGA	1



6.2.2 Advanced Search (Search by Form: Technical Information Form)

The process of search by technical information form is similar to the drawing form. The users can choose the file cabinets before choose the search by form option. To search the technical information, the users must select "Technical Information" from the search by form list. Figure 6.9 illustrates the technical information form queries which are quite similar to the technical information document profile. It is very convenience for the users who know the document information. However, the use can limit the search results and perform search effectively by specifying the group of the equipment system.

	orm - Lotus Notes	- F X
File Edit Vi	ew Create Actions Text Help	
4.0.	0@q*•	
Address		
(Qw	elcome @ EBU Library Man View × @ Search Form ×	
1 20	oen Query 🥰 Save Query 🥰 Save As. 📴 Delete Query 💩 Simple 🕼 Start Search @ Reset	
	Select >> 003 Engineering management	
窗 Se	arch By Word	
 (a) (b) (c) (c)	C Search for any of the following words C Search for all of the following words C Search by form Form Name: "Tochnical Information	
	Technical Information secription: forence No.: forence No	
5 T	/pe:	
ST P	an Date:	
a 18	sue Date: 16	
C R	eturned Date: 36	
Pop R	evision:	
De De	icument Reference	
++ -	0	
	• Constructed	• Office • 🐼 •
1 start	😂 💋 🥌 Search Form - Lo 🖉 Removable Disk (Fr.) 😒 Jainstriet - Micros 😒 OLD SEARCH SYS Di 🖌 🕫 🖉	R 😬 10:15

Figure 6.9 Search by Technical Information Form's Users Interface

Search results comparison between not searching by system code and using system code to search is shown in Table 6.8.

Table 6.8 Search Results Comparison between Non-Using and Using SystemCode of Search by Technical Information Form

Description	Revision	Drawing	Amount of
		Reference	Documents Retrieved
Steam Turbine	-	-	40
Steam Turbine	-	TGA; TS	5
Steam Turbine	0	TGA; TS	1

From table above, the user can find the required document by specifying only description, revision and drawing reference. To ensure that the document found is right to the requirement, Figure 6.10 shows the attached document of the document retrieved. This document is the mechanical specification which is about the test & inspection procedure for steam turbine, zero revision. This can enhance the reliability and accuracy of the new search system to the users.

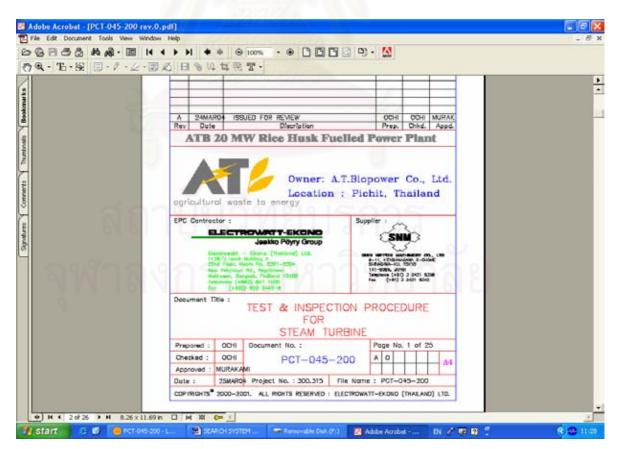


Figure 6.10 Document Retrieved by Developed Search System

6.2.3 Search by Keyword

As mentioned earlier in Chapter 4 that Search by Keyword is not a Full-Text Search. Search by Keyword, the system will search the keyword requested by the users only in the document profile. This kind of search cannot search the keyword inside the attached document's details. To increase the effectiveness, the users can add the system code of the required system into the search dialogue box.

To start searching by keyword, the users must choose the file cabinet (003 Engineering Management), and specify the binder (e.g. Drawing/ME) as shown by the figure below.

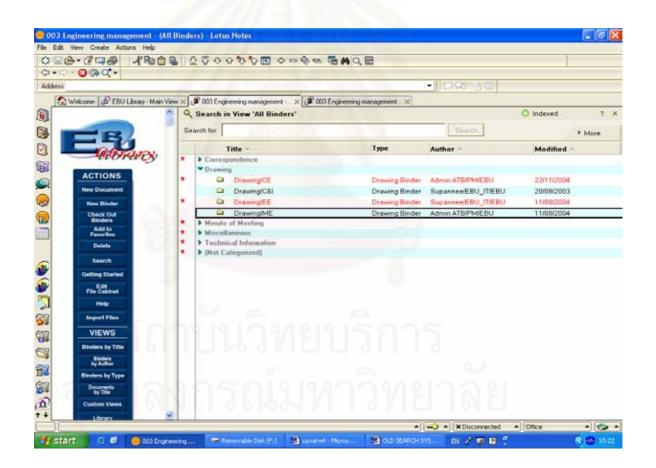


Figure 6.11 All Binders in 003 Engineering Management Profile

When the users have already specified the location to search, the view of the search will be shown in Figure 6.12. All document profiles are listed in this page.

		日田一川日	20 U 12 E 4 B	120028	<u>.</u>						
•15	· 🔞 🕼	¢Q*•						_			
ress							1	u 8			
1	Welcome	(EBU Library - 1	Main View 🗶 🔎 003 Engine	ering management	🗶 🍠 003 Engineering m	anagement X					
100	Close E	Sinder 🔲 Binde	er Profile 😽 Edit/View	New Documen	Check Out Docur	ments X	elete Documer	# B	Forward	Preview	
-	-	h in View 'Draw	and the production of the			1000001 95550		101 100		O Indexed	Ŷ
14	Search	h in view Draw	ang/ME							O indexed	<u>,</u>
84	arch for						15	Said:			* More
-	1	itle ~	Description	d	Reference Type	- Issued D	Returned	Real	Status	Drawing Ref.	Modified
		PCT-000-001	Overall Process Flow I	and the second s	TG-300315 PC Review	01/10/200		2	Exceptions		21/12/200
		PCT-000-002			TG-300315 PC Review	01/10/200		2	Exceptions		21/12/20
		PCT-000-003	PFD - Service Water To		TG-300315 PC Review	11/10/200		c	Exceptions		21/12/20
		PCT-000-004	PFD : Demineralizer		TG-300315 PC Review	11/10/200		8	Exceptions		21/12/20
		PCT-000-200			ETG-300315 PC Review	13/10/200		E	No Excepti		21/12/20
		PCT-000-201	the second se		TG-300315 PC Review	04/10/200		D	Exceptions		21/12/200
		PCT-000-202	PROSPERING STORES	and the second second second	TG-300315 PC Review	13/10/200	ALL SALAN SALARS	E	No Excepti		21/12/200
		PCT-000-203	Process Flow Diagram	Air, Flue gas Asht B	TG-300315 PC Review	04/10/200	4 10/11/2004	D	Exceptions	SGB-M2	21/12/200
		PCT-000-204	Process Flow Diagram	Steam&Condens B	TG-300315 PC Review	13/10/200	4 15/11/2004	F	No Except	SGG-M2, FWC-M	21/12/200
		PCT-000-205	Process Flow Diagram	Air, Flue gas, Ash E	TG-300315 PC Review	04/10/200	4 10/11/2004	E	Exceptions	SGB-M2	22/12/20
		PCT-000-205	Process Flow Diagram	Fuel System Des B	ETG-300315 PC Review	27/09/200	4 06/10/2004	0	Exceptions	FOA-M2	21/12/200
		PCT-000-210	Fuel Gas Velocity Profi	le Chart@Boiler ME	TG-300315 PC Review	04/08/200	4 23/08/2004	A	No Excepti	SGA-M2	21/12/200
		PCT-001-001 (SI	hee P&I Symbols & Abbrev	iations (Sheet 1 of E	TG-300315 PC Review	01/10/200	4 10/11/2004	в	No Excepti	M2	21/12/200
*		PCT-001-001 (SI	hee P & ID Symbols & Abb	reviations (Sheet 2 B	TQ-300315 PC Review	01/10/200	4 10/11/2004	8	No Exception		20/12/200
*		PCT-001-001 (S)	hee P & ID Symbols & Abb	reviations (Sheet 3 E	TG-300315 PC Review	01/10/200	4 10/11/2004	A	No Excepti		20/12/200
*			her P & ID Symbols & Abbi	Contraction of the second s		01/10/200	4 10/11/2004	8	No Excepti		20/1 2/200
More	Bookmark:	5 PCT-001-001 (SI	her P & ID Symbols & Abb	reviations (Sheet 5 B	TG-300315 PC Review	01/10/200	4 10/11/2004	8	No Exception		20/12/20
*		the state of the s	hee P & ID Sysbols & Abbri	And the second states are the second states are set	the local sector is the sector	01/10/200		8	No Excepti		20/12/20
	-	PCT-001-003	P&ID Diesel Fuel		ETG-300315 PC Review	01/10/200		D	Exceptions		21/12/20
	٥,	PCT-001-004	P&ID BYpass System		ETG 300315 PC Review	01/10/200		D	No Excepti		22/12/20
		PCT-001-005	P&ID Demin Water Su	PPP - 2	ETG-300315 PC Review	01/10/200		В	Exceptions	WTD-M2	21/12/20
1						*******	* ********		15 50		

Figure 6.12 All Documents in Drawing/ME Binder of 003 Engineering Management Profile

The users can perform search by filling in the keywords into the "Search for" dialogue box. The keyword can be anything that the users think that they would be appeared in the document profile of the required document. Moreover, the users can enter a query consisting of a set of keywords connected by Boolean operators (are not (!), and (&), accrue (,), and or (|)). The query is parsed into its constituent term and Boolean operators. The user can use either the keyword or symbol.

Even though, the search by keyword are not developed, the user can specify the system group of the required by document by using the system code. This is because the system code (Drawing Reference, Document Reference) of each document has been added into all drawing document profile and technical information document profile already. Therefore, the user can limit their search results by using system code in "Search by Keyword" as well.

As illustrated in Figure 6.13, the searched results by using "Search by Keyword" in Drawing/ME binder of 003 Engineering Management Profile.

6-80	and the second se								
· · · @@	Q.•				a diaman				
655					· 00	E B B			
C Welcome	EBU Library	Main View 🗶 🕞 L77 Engineering management	× L77 Engineering mana	sgement×					
Close B	inder 🔄 Bind	er Profile 😽 EditView 📑 New Docume	nt Deck Out Docume	ants X De	lete Documents	Forwa	rd 🕻	Preview	
Q 49 da	ourments in Vie	w 'Drawing/ME' matched your search.					0	Indexed	-
		w orawinghise matched your search.							
Search for	Boiler				Se	arch Clea	Resu		+ More
and the	Title	Description	Reference N Type	Plan E	Issued D	Returner	Rev.	Status	Modifi
* -	Draft (5.1)								A
**	PCT-030-301	91 T/HR Rice Hull Fired Boiler, Boiler Arran	gen ETG-300315 PC1 Revi	ew	08/11/2004	13/12/2004	2	No Exceptions	17/12/2
*~	PCT-030-303	91 T/HR Rice Hull Fired Boiler, Boiler Arran	gen ETG-300315 PCT Revi	ew	08/11/2004	13/12/2004	2	No Exceptions	17/12/2
**	Draft (3.1)								
**	Draft (3.1)								
**	PCT-030-300	91 TIHR Rice Hull Fired Boiler, Boiler Arran	gen ETG-300315 PCT Revi	ew	08/11/2004	13/12/2004	2	No Exceptions	17/120
**	PCT-032-220	91 TiHR Rice Hull Fired Boiler, Flue - Boile	r Ou ETG-300315 PCT Revi	ew	20/12/2004		0		28/12/2
* 1	PCT-030-304	91 T/HR Rice Hull Fired Boiler : Boiler Arra	nger ETG-300315 PC1 Revi	ew	08/11/2004	13/12/2004	2	No Exceptions	17/12/2
**	Draft (2.1)								
* -	PCT-030-302	91 TiH Rice Hull Fired Boiler, Boiler Arrang	emi ETG-300315 PCT Revi	ew	08/11/2004	13/12/2004	2	No Exceptions	17/12/2
*~	Draft (3.1)								
• -	PCT-030-202	91 T/HR Rice Hull Rired Boiler, General Ar	rang ETG-300315 PCT Reve	ew	15/10/2004	07/12/2004	2	Exceptions No	07/1 2/2
**	PCT-000-200	Process Flow Diagram for Steam&Conden	sate ETG-300315 PCT Revi	ew.	13/10/2004	15/11/2004	E	No Exceptions	18/11/2
**	PCT-001-200	91 TiHR Rice Hull Fired Boiler, P&I Diagram	m BrETG-300315 PCT Revi	alui -	30/09/2004	26/10/2004	F	No Exceptions	26/10/2
* -	PCT-030-201	91 T/HR Rice Hull Fired Boiler, General An	ang ETG-300315 PCT Revi	ew	10/09/2004	15/10/2004	3	Exceptions No	15/10/2
* -	PCT-030-203	91 T/HR Rice Hull Fired Boiler, General An	ang ETG-300315 PCT Revi	ew	07/09/2004	15/10/2004	2	Exceptions No	15/10/2
• •	PCT-030-200	91 T/HR Rice Hull Fired Boiler, General An	ang ETQ-300315 PCT Revi	ew	07/09/2004	15/10/2004	2	Exceptions No	15/10/2
	Working Copy								
*~	PCT-032-260	91 TiHR Rice Hull Fired Boiler, Expansion	Join ETG-300315 PCT Revi	ew.	28/12/2084		0		28/12/2
**	PCT-075-071	Piping Isometric Drawing - 3D View for Boil	ler F ETG-300315 PCT Revi	ew	29/11/2004		A		30/11/2
**	PCT-032-505	91 TiHR Rice Hull Fired Boiler - Atmospher	tic B ETG-300315 PCT Revi	ew.		13/12/2004	в	Exceptions No.	16/12/2
1									

Figure 6.13 View of Searched Results by using Search by Keyword

Search results comparison between not searching by system code and using system code to search is shown in Table 6.9.

Table 6.9 Search Results Comparison between Non-Using and Using SystemCode of Search by Keyword

Search For	Amount of Documents Retrieved
Boiler	49
Boiler & SGA	21
Boiler SGA	50
Raw Water	9
Raw Water & WSA	3
Raw Water WSA	15

Search Comparison (Drawing/ME)

Search Comparison (Technical Information: Calculations/ME)

Search For	Amount of Documents Retrieved
Steam Drum	10
Steam Drum & SGA	8

In summary, the overall mechanical drawings and technical information documents of the AT Biopower Project have been already classified into several groups by using the BVI's System Code developed by the Black & Veatch International Company. Some system codes were deleted because those systems are not required in the AT Biopower Project and some systems were added to cover the overall systems in the AT Biopower Project. However, as shown in APPENDIX 3, all system codes are listed because the author would like to use this handbook in every project.

The overall document profiles of both mechanical drawings and technical information documents have been designed to support the system code by adding drawing reference field into drawing profile and adding document reference field into technical information profile.

The PDM's search system also was developed by increase one search option which is "Search by Form" option into the Search by Keyword. Search by form, the users can choose the document form they would like to find. The data queries of drawing form search are similar to drawing document profile and the data queries of technical information form search are similar to technical information profile since the information of the profile is the basic requirement of document and the users are also familiar with the profile structure.

The search results comparison from three different search option can shows the increasing of the search performance and the accuracy of the search by specifying the system code into the search queries. However, this is just an example done by the author only. To determine the developed search system performance, this new system must be implemented to the target users (Steam Generator and Turbine Engineering Department's users). The post-development questionnaire also should be used to determine the users' satisfaction and the developed system's efficiency.

6.3 Effectiveness/Performance Test

There were 2 parameters of effectiveness/performance of search system being measured, which were accuracy and speed. Since some of the users were quite busy with their routine works, there were only two persons volunteered for the test. The method was that the researcher specified keywords and search criteria and let these two users performed search by using the new search system (Advanced Search: Search by Form function) and the existing search system (Advanced Search: Search all of following words) in comparison. The search results from both users would then be averaged and compared. In terms of accuracy measurement, the researcher compared the usable results (results that actually related to the keywords) with all the results found using both existing and new search system in percentage. The outcomes of the test were shown in the table below.

		and the second s			· · · · · · · · · · · · · · · · · · ·
Keywords and	Existing	New system	<u>A</u> Existing	<u>B</u> New	<u>C</u> Percentage
Criteria	system	(usable	system	system	of
	(usable	results: all	(usable	(usable	improvement
	results: all	results -	results: all	results: all	
	results -	Averaged)	results) in	results) in	= (B - A)
	Averaged)		percentage	percentage	
File protection			12		
system,	4:14	10:10	28.6%	100%	71.4%
mechanical,	4.14	10.10	20.070	10070	/ 1.4 /0
drawing	0	_			
Rice hull fired	22919	12976	9159	25	
boiler,	1:14	16:16	7.1%	100%	92.9%
mechanical,	1.14	10.10	7.170	100%	92.970
drawing	0.006		0000		5.1
Turbine,	6 N L L	666			
mechanical,	3:32	5:5	9.4%	100%	90.6%
specification					
Steam drum,					
mechanical,	0:5	10:10	0%	100%	100%
calculation					
Boiler feed					
water,	1:7	6:7	14.3%	85.7%	71.4%
mechanical,	1./	0.7	14.3%	03.1%	/1.4%
design data					
Average			11.9%	97.1%	85.3%

Table 6.10 Result of Search System Accuracy Measurement

As indicated in Table 6.10, the average accuracy of the developed search system (Search by Form) was significantly better than that of the existing system (Advanced Search: Full-Text Search) with 85.3% of improved accuracy. It should also be noted that the new search system was quite reliable; getting the results the users needed almost every time. Partly, this was probably because the researcher monitored and ensured each the keyword was typed correctly. Meanwhile, the existing search system performed quite disappointing by displaying too many unrelated results, hence having only 11.9 % of accuracy of the searched results.

Another measurement taken was the speed of search system. This was done similarly to the aforementioned accuracy measurement; the researcher specified keywords and search criteria and measured the time spent before the users can find what they needed. The time spent by the two users were then averaged and compared to see if there was any improvement. The outcomes of the speed test were listed below in Table 6.11.

Keywords and Criteria	<u>A</u> Existing system (Time spent in seconds - Averaged)	B New system (Time spent in seconds - Averaged)	$\frac{\mathbf{C} \text{ Percentage of}}{\text{improvement}}$ $= ((\mathbf{A}/\mathbf{B})-1)$ $\mathbf{x} \mathbf{100\%}$
Sanitary system, mechanical, drawing, revision 0	50	25	100%
Cooling tower, mechanical, drawing, revision 3	90	15	500%
Steam drum, mechanical, calculation, revision B	73	25	192%
Fire pump, mechanical, specification, revision A	40	14	185%
Compressed air, mechanical, calculation, revision C	62	21	195%
Average			234.4%

 Table 6.11 Result of Search System Speed Measurement

According to Table 6.11, the speed of the new search system was approximately two times faster than the existing system. In other words, the users would have to spend only about 50 % of the time they used to do when searching for documents using the existing search system. This was probably due to the outstanding accuracy of the new search system that helped reduce the number of results shown for users as well as the proper infrastructure and co-operation of search and BVI coded storage systems.

In summary, the developed search system (Search by Form) had proven its effectiveness or its performance in terms of accuracy and speed by being 85.3% more accurate and 234.4 % faster than the existing search system. It was expected that such improvements would help the workflow of routine jobs and the projects and finally satisfied the users. However, it must be pointed out that, these improvements are not the improvements of the whole PDM's search system. The developed search system can be operated effectively whenever it is used to search the developed documents specified in the thesis's scope only. Therefore, to improve the PDM's search system effectiveness thoroughly, the overall documents stored in the database must be reclassified and store into the right location.

CHAPTER VII

Implementation and Evaluation

This chapter involves implementation process and evaluation of the user's feedback after trying the new option of the PDM's search system for a specific period of time. Implementation processes can be divided into several sub-processes, which will be explained in detail later. However, before the implementation processes can start, there must also be some preparation steps to ensure that the system was ready for the trial.

Evaluation took users' responses to the improved search system into consideration. The feedbacks from users were critically analyzed and summarized in graphical representations and this would lead to the findings of this thesis.



7.1 Implementation Process

There were 11 steps of implementation process as followed;

- Development of the document storage system: Before the documents could be searched, they must be stored in a way that they would be found easily. BVI's System Codes were used to classify various types of documents into proper categories. Noted that, in this thesis, the coding and classification only applied for drawings and technical information documents of the AT Biopower Project.
- 2. Development of the PDM's search system: "Search by Form" option was added to advanced search mode allowing the coded documents to be found effortlessly. Using Search by Form option, user can search the document in specific type of document form and the data queries of this option are similar to the document profile. This developed system is suitable for the users who know some of the information of document profile they would like to find and for the users who do not know the information but they can increase accuracy by specifying the system code.
- **3. Test and compare results with existing search system:** The newly completed search system was test against the existing search system to see if the performance of the new one was better. All problems were fixed before the next step was taken.
- 4. Preparation of the user manual and attached documents: After testing the new search system and feeling confident that it would outperform the existing system, the researcher started to prepare user manual and attached documents (System Code Handbook, for example).
- **5.** Allow the targeted users to test the system: At the phase the system, as Notes/ Domino software environment was much secured, accessibility without

permission was impossible. Administrator would have to permit the targeted users to access the system before the process could continue.

- 6. Briefly explain the users about search and storage systems: The users were briefly explained about the search and storage systems so that they had basic knowledge and understanding of how these two systems cooperated.
- 7. Briefly explain the users about system codes: The users were briefly explained about the BVI's System Code so that they had basic knowledge and understanding of how the documents were classified and how that affected the search process.
- 8. Begin training and give the users the user manuals: The training was begun after all users received user manual and system code handbook and had basic knowledge and understanding about how the system came and worked together.
- **9.** Check for comprehension of the users: During the training, the researcher asked questions, established conversations and allowed the users to ask questions to check if all users understood the subject in the same way and had no problem using the new search system.
- **10.** Allow the users to try the system for 1 week: The researcher allowed 1 week for the search system to be tested by the users. During this 1 week, questions and any problems occurred would be directed to the researcher through phone call and/ or email.
- **11. Check for the users' satisfaction and efficiency of the system:** After the completion of test period, the researcher administered the Post-Development Questionnaire to the users who have tried the new search system. The Post-Development Questionnaire was designed to collect information regarding users' satisfaction after using the new search system as well as the performance of the system itself.

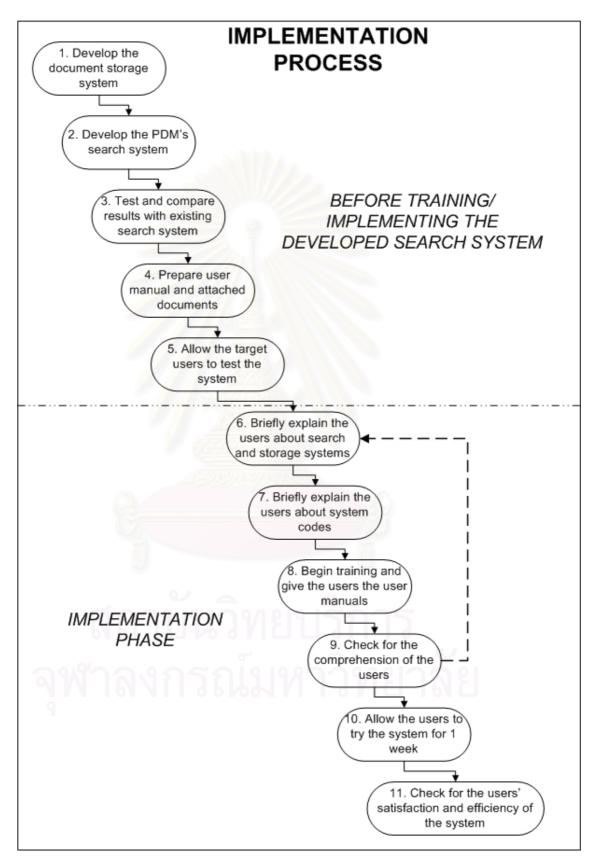


Figure 7.1 The Implementation Process

7.2 Survey Instrument Preparation

At the time of constructing the Pre-Development Questionnaire, the Post-Development version was also prepared to some extent. After the data collected by Pre-Development Questionnaires was analyzed thoroughly, the information regarding users' satisfactions, requirements and probably expectations were used to develop the search system and to create the additional questions to complete the Post-Development Questionnaire.

7.2.1 Post-Development Questionnaire

The questions reside within the Post-Development Questionnaire include questions regarding;

- 1. Users' satisfaction in terms of convenience, accuracy and speed of the improved search system.
- 2. Users' opinions about system code
- 3. Users' opinions about the benefits of 'Search by Form' function
- 4. Users' opinions about the researcher's implementation method.
- 5. Problems found by users
- 6. User's opinions in the appropriateness of taking this research project further.
- 7. Users' suggestions upon the improved search system.

For more information on how each question was worded and organized, please see the actual questionnaire in **APPENDIX 2**

7.2.2 Bias, Reliability, Validity and Ethical Issues

Bias, reliability, validity and ethical issues were managed exactly like ones in the Pre-Development Questionnaire (the first survey). For more information, please see Section 5.1.2.

7.3 Survey for Users' Satisfaction and Opinion upon the Developed Search System

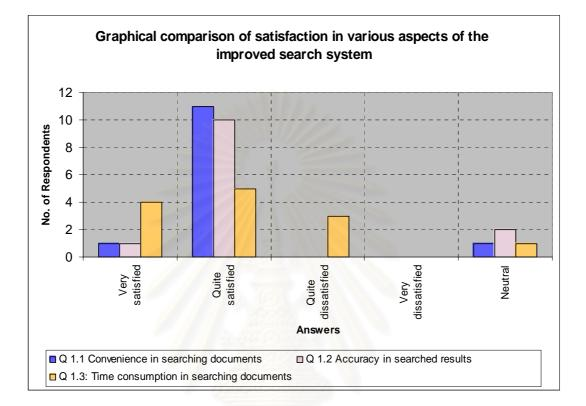


Figure 7.2 The Responses of the Users to the First Question – After you have tried the improved version of search system which has the improved storage system (utilizing system code) and the 'Search by Form' function, are you satisfied with the system in terms of convenience, accuracy and time consumption comparing with the existing system?

The first question (with 3 sub-questions) on the survey was asked to see if the users were satisfied with the following areas in the improved search system featuring "Search by Form" and the use of system code.

- 1. Convenience in searching for documents
- 2. Accuracy in searching for documents
- 3. Time spent searching for documents

As seen in Figure 7.2, the results were that almost every user filling this questionnaire was quite satisfied with the convenience when using the new search system (comparing to the existing one) and found that the accuracy of the search results were better than the existing system.

One third of the respondents were very satisfied with time consumption in searching document which was significantly improved (reduced) while one fourth of the respondents conversely felt that the new system is somewhat slower than the existing one. However, as mentioned earlier in Effectiveness/Performance Test section, the speed of the new search system was much faster than the existing system, therefore, the reason that some of the respondents felt the new system was slower was probably because the they were still new to the developed search system. By the way, a couple of users felt that there was neither improvement nor degradation made to the new search system in terms of accuracy of the search results.

Noted that the reasons that some users were not quite satisfied with the new search system could be that these users had not use the system much during the test time, therefore they were not very familiar with the system. More accurate results may be expected providing more time to test the system is available as well as assigning some document search homework to the users. However, most of the time, the latter was not very practical choice as the users were usually busy with their own work.

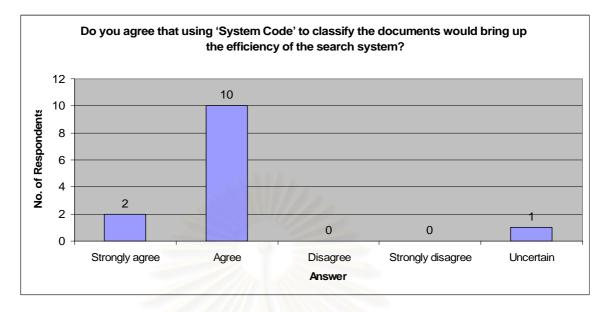


Figure 7.3 The Responses of the Users to the Second Question - Do you agree that using 'System Code' to classify the documents would bring up the efficiency of the search system?

The second question asked that whether or not the users agree that the use of system code make the search system more effective and the reasons behind their answers. The results, according to Figure 7.3, appeared that almost every user agreed that using system code would make the search system more effective to varying. There was only one user that thought using system code would make no attribution to the performance of the search system. The reasons given by the users who agreed of using system code included;

- 1. System code would allow technical documents and drawing to be classified and therefore reduce the amount of unrelated documents.
- 2. System code allows the area of search to be limited. Therefore, the documents can be found easier and more precisely.
- 3. System code enhances convenience and speed of the search system.
- 4. Using system code to classify documents would result in more accurate search result. Sometimes some documents are not in text format (i.e. PDF files) and they cannot be found by search system.
- 5. etc.

However, according to the response from the only one user that had uncertain feeling about enhancing the search system with system code, since system code would need someone with expertise in both programming and engineering in every concerned field to fill in information to ensure correct documents classification. At this moment, the problem was being that EGAT was unable to fill in codes for every single document kept digitally in the storage system. In addition, as contractor would not likely be familiar with system code used by EGAT, it was impossible for them to fill in correct system code.

Noted that it may be true that it is impossible to coding all existing documents EGAT has now because of the lack of human resources and knowledge. However, the future documents stored in the system should not be a problem. By the way, as may be noticed that the objective and scope of this research was actually to make improvement on the storage and search system of the future documents, left the existing documents intact.

In addition, it should be pointed out here that the System Code used by EGAT has nothing to do with the document code/ reference of the contractors as concerned by one of the users. The contractors can code the documents any way they see appropriated and the administrative staffs who look after the use of System Code would find a proper code for each type of document supplied by the contractors.

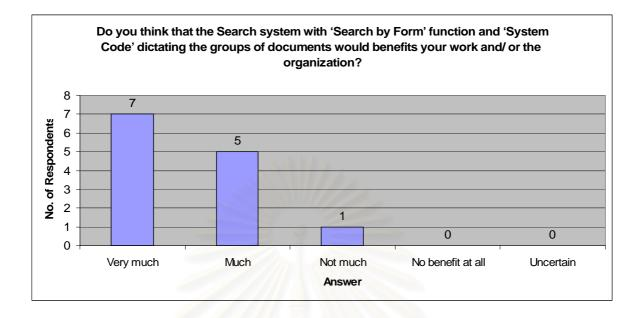


Figure 7.4 The Responses of the Users to the Third Question - Do you think that the Search system with 'Search by Form' function and 'System Code' dictating the groups of documents would benefit your work and/ or the organization?

The third question was asked to see whether the users see the improved search system with "Search by Form" function and the use of system code benefited their works and the organization in conjunction with the reason from each user. Illustrated in Figure 7.4, the responses to this question were that about half of the targeted users thought that the improved search system would benefit them and their organization very much. Meanwhile there was one person noted that the improved search system would not benefit much to the work and the organization, and there was no one thinking that the system has no benefit at all or feeling uncertain.

The reasons behind the positive responses in this particular question were that

- 1. The improved search system would help speed up the searching of document and help the users know who is responsible for the desired documents.
- 2. However, noted that the improved search system will be beneficial only when system code works properly as indicated in the answer in question 2.

- 3. The improved search system makes access to the information of the project easier.
- 4. The improved search system helps reduce time searching for documents by being more specific about them.

The only user that felt the improved search would not benefit much to the work and the organization gave the reason that because the new system can only help users who are not in the project. For those who are currently working in that particular project, the system may not help much as they already knew where to find the required information about the project. The author is strongly agree to this comment because the new search system was developed to help the users who do not know how to search, where to start search including the users who need to search the documents in the project they are not responsible for.

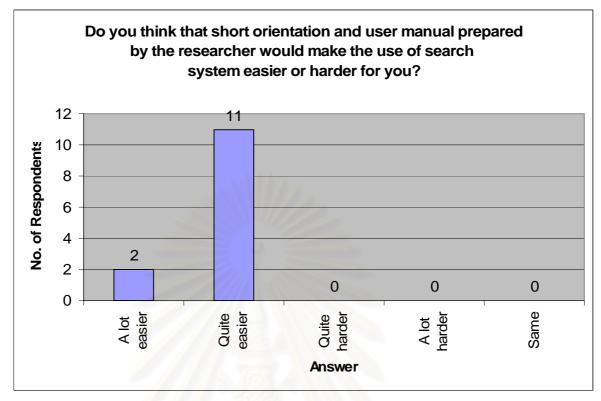
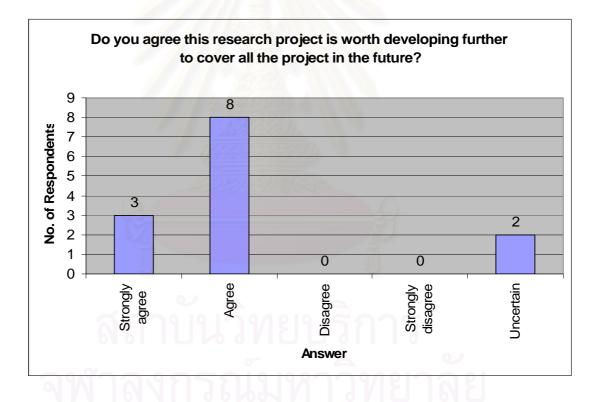
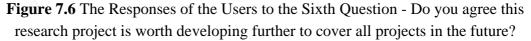


Figure 7.5 The Responses of the Users to the Fourth Question - Do you think that short orientation and user manual prepared by the researcher would make the use of search system easier or harder for you?

The fourth question being asked in the Post-Development Questionnaire was about the users' opinions regarding the preparation of user manual and short orientation provided by the researcher in order to see if these would make the use of the improved search system easier. According to the feedbacks from the users shown in Figure 7.5, all of them thought that user manual and short orientation course would made the use of search system easier, with 11 out of 13 respondents thought that the use of the search system was quite easier and 2 of them thought that it was a lot easier to use the system after being given the user manual and short orientation about the new search system. The fifth question was designed to be open-ended and asked about the problems that the users have encountered during the test period and expected to be found in the future use. The responses from the users were quite varied. About one fourth of the users reported no specific problem found while some users concerned about the classification of the documents which if done incorrectly, would reduce the search system's performance. Noted that there was one user claimed that the client PC was frozen when viewing the search results and recommended that the number of search results per page should be limited to what was under the limitation of the available server-client power. However, the cause of this problem could possibly be that the user use 'Full-Text' search mode in simple or advanced search and did not use the "Search by Form" function as recommended.





The sixth question, which was the last close-ended one in this questionnaire, asked if the users agree that this research project was worth developing further to cover all projects in the future. The outcomes, as indicated in Figure 7.6, were that the majority of the respondents agreed that the project should be taken further. They commented that the development should cover all projects as it makes storing documents more systematic and possible to know the person who is responsible for the desired documents. In addition, it also provides better accuracy, speed and convenience of work than the existing system.

However, there were 2 users that felt uncertain about this; one claimed that since system code would need someone with expertise in both programming and engineering in every concerned field to fill in information to ensure correct documents classification, another did not fill in the reason.

The last, seventh question was open-ended. It asked for any suggestions the users may have upon the search system after using it for a week. The responses from the users were listed as followed;

- For this system to work, 1. Contractor must use the specified system code and
 2. if the contractor resists to use our system code, EGAT must have someone that can identify and classify the documents and assign proper EGAT system code for them.
- 2. The developers who classify the documents should have some basic knowledge of engineering if correct classification is to be obtained.
- It should be cautious that the classification of document is very important. Wrongly classified documents would result in difficulties when searching for documents.
- 4. The developer should list all of the main systems (for engineering) or provide tick boxes and indicate what the codes of the system are so that the users who do not know the codes can use the search system.

In summary, as it can be seen so far, large proportion of the users were quite satisfied with the convenience when using the system and the accuracy of the search results while some users were not quite satisfied with the speed of the system. However, this may be due to the personal familiarization with the system of each individual. According to the results from the questionnaire, almost every user agreed to varying degrees that System Code contributed to better performance shown by the new system. Again, almost of them also agreed that the improved search system would benefit their works and organization.

In terms of the effectiveness of user manual and short orientation, it appeared to help make the use of search system somewhat easier. There was a report of a problem with the system which was frozen PC when the program display too many results per a single page. However, the results shown per page can actually be adjusted in the software. The major concern with the search system was, in fact, the classification of documents which if done incorrectly, could reduce the search system's performance.

In addition, the majority of the users agreed that this project should be taken further to cover all projects in the future and suggested that the classification of documents was very important, whoever classified the documents should have basic knowledge of engineering and experience if correct classification of documents was expected.

CHAPTER VIII

Conclusions and Recommendations

This chapter provided the overall impressions, conclusions, limitations and recommendations for the thesis, which were arguably considered to be one of the most important parts of the research process. The whole research processes, problems encountered, limitations of the research, the findings and its relations, the research problems and objectives would be summarized and listed in a digestible manner in the following pages.



8.1 Conclusions

This thesis was carried out to improve the performance of Steam Generator and Turbine Engineering Department which is a part of Engineering Business Unit of EGAT using the AT Biopower Project as the case study. Due to the limitation of time and resources, however, the thesis only focused on mechanical drawings and technical information documents of the AT Biopower Project.

As mentioned earlier in the Statement of Problem, while the department did have PDM system to help manage and control the engineering information and electronic documents, the work still did not flow quite well. This was mainly due to the ineffectiveness of the search system. The way it worked as well as its users interface apparently contributed to the problem. Therefore, steps must be taken to enhance the performance of the search system, which is arguably one of the most important systems for the organization in this Information Technology age.

The primary investigation started by reviewing and analyzing the existing PDM's document storage and search system which cause the delay of the routine work and the project. It was found out that the major problems with the storage system were, for example, incorrect storage of documents, incorrect document revision, mismatch of document details and its title. In terms of search system, which consists of 3 modes including Simple Search, Advanced Search and Search by Keyword, the problems were unfriendly users interface, inaccurate search results, no search constrain in Advanced Search mode, etc.

Having analyzed the PDM's document storage and search system, the researcher had examined the users' requirements and expectations with the search system as well as opinions and satisfactions with existing system by mean of questionnaire (Pre Development Questionnaire). The questions incorporated in this particular questionnaire including ones regarding awareness of PDM system, types of document being search most, possible improvement on the system, etc. The questionnaire was also piloted to check for validity and eliminate possible bias that may accompany with some of the questions. During the making and administration of questionnaire, the researcher tried not to introduce bias into the research and was careful about the ethical issues, for example, the users had been properly informed about the research project, questions were asked based on the necessity, not the luxuriousness, an inclusion 'neutral' response in the questions indicating that this particular choice is essentially acceptable. This was to ensure the most accurate and reliable results of the survey.

The findings of the first questionnaire which aim to collect information about the users' requirement and satisfaction with the existing search system came out that more than half of the respondents who knew and have used the system before use it for editing, reviewing and searching for documents as well as sending/ receiving emails. According to the feedback from the users, e-mail, drawings and technical information documents were mostly searched by the users respectively. Noted that the reason the e-mails were the documents being searched for most could possibly be that e-mail was used in both personal and business affairs of the senders/ receivers, while drawings and technical documents were solely for business purpose. In addition, all of the respondents who knew and have used the search system before suggested that improvement on accuracy, speed and ease of use of the system would certainly bring more convenience to the workflow than ever before.

After the results from the Pre Development Questionnaire were analyzed, the outcome was used as a knowledge/ information based on developing a better search system. The new search system was developed by adding "Search by Form" option in advanced search mode, which enhanced the search system's accuracy and speed. In conjunction with the use of BVI's System Code for proper classification of documents, problems associated with "Full-Text Search" (Simple and Advanced Search modes) such as slow operation, unrelated and overwhelming search results were significantly reduced. For example, if the classification of documents was correct, even though the document contained words that the users typed in as keywords within the body of document but did not have those particular words in its description, it would be excluded from the search result. If "Full-Text Search" was used, this unrelated document would be included in the search results; unnecessarily adding the unwanted information for the users.

Then after the new search system had been developed and tested, the researcher allowed one week for the users to test the system. Short orientation and user manual were given to the users on the first exposure to the new search system to ensure that every user did understand and could work with the new system. Post-Development Questionnaire, which was designed to collect the data regarding the effectiveness of the new search system and the satisfactions of the users, was piloted to check for validity and eliminate unacknowledged bias and administered to the users after the completion of test period.

During the performance test period, it was found that, the effectiveness of the developed search system has been improved. The search accuracy increases by 85.3% and the search speed increases up to 234.4 % compared to the existing system. The results from Post-Development Questionnaire were that the majority of the users felt quite satisfied with such improvement on search accuracy and speed of the search system as well as the convenience of using the new search system comparing to the existing search system and agreed that this project should be taken further to cover all projects for the benefits of the organization. In addition, most of them thought that using of System Code to classify the documents and providing user manual and short orientation/ training were relatively helpful. The possible problem in the users' concerns was the wrong classification of documents, which would lead to incorrect search results. Another problem reported by one of the users was the frozen PC when the search results shown were too many. This problem could be readily cured by using "Search by Form" option and limiting the result shown per page (users can select specify the results shown per page by themselves).

However, because of the limitations of time and resources, all types of reliability measures for the questionnaire including *Test-Retest*, *Alternate form* and *Internal consistency* were not measured. Therefore, the reliability of the questionnaire and the results from it were somewhat questionable.

The validity of the questions asked in the questionnaire could also be quite problematic as the *Criterion* (using 'Gold standard' survey instrument for assessing

search system's user requirements and satisfaction) and *Construct* (having the questionnaire reviewed by experienced investigators) validity were not measured.

Finally, while there were noticeable improvements in users' satisfactions as well as the performance of the search system, it should be cautiously noted that such improvements were obtained under the conditions mentioned in the scope indicated in the early chapter this of thesis and the findings of this thesis are only applicable to the targeted users who have been surveyed twice with both Pre and Post-Development Questionnaires. Generalization over wider population would be impossible because these targeted users were not representative of any larger populations.



8.2 Recommendations

- Ideally, all types of reliability tests including *Test-retest*, *Alternate form and Internal consistency* should be performed if more time and resources are available. *Test-retest* reliability could be measured by administering the questionnaire to the same target group twice or more. *Alternate form* reliability could be tested by altering the wordings and layouts of the questionnaire while still maintain the same meanings and administering this revised questionnaire once again to see if the results are the same. Finally, *Internal consistency* reliability which can be tested by various means such as Spearman-Brown Split-half, Cronbach or Kuder-Richardson KR20, etc., however, the primary requirement of this particular test was that there must be at least 2 questions per a single topic.
- 2. 'Gold standard' questionnaire regarding the topic concerned should be used to test Criterion validity and the questionnaire itself should be also be reviewed by the experienced investigators to ensure maximum validity of the research.
- 3. Further research should investigate on significantly wider and/or more representative samples/ populations to make generalization possible.
- 4. In practice, the selection of the System Code standard should be agreed by several parties concerned with the projects/ departments/ divisions, for example, chief engineers, division managers, IT managers, etc. There should also be staffs with knowledge and expertise on both engineering and IT fields working together to look after the use of System Code so that the documents were classified correctly and make the workflow of the organization more effective than it was.
- 5. For the highest benefits to the organization, all types of electronic documents in addition to drawings and technical information(which has already been investigated to some extent in this thesis), for instance, e-mails, contracts,

bidding documents, etc. should be appropriately classified using proper System Code scheme that all parties concerned have agreed.

- 6. As may be noticed from the results in Post-Development, every user agreed that orientation or training make the use of the search system easier. Therefore, when exposing the users to anything new or different, proper training is one very crucial elements of success.
- 7. The improvement on search and storage system as well as the coding of documents should be made on all future projects, since each staff works on different projects, doing it on only one or two projects would limit the usage of system only to those who works on those particular projects. In other words, this would probably limit the growth of the organization.
- 8. For more reliable findings, the range of time allowing the users to test the new system should be extended. (more than 1 week)
- For more reliable results of the effectiveness/ performance test, the number of persons performing the test as well as the number of keywords should be increased.

REFERENCES

- Adams, G.R. & Schvaneveldt, J.D. (1991). <u>Understanding Research Methods</u>. 2nd ed. pp. 114-117, N.Y: Longman.
- AT Biopower Co. Ltd. (2004). <u>About the Project</u>, [Online]. Available from: http://www.atbiopower.co.th [10 Jan 05].
- Bennett, L. (2004). <u>Research Bias</u>. [Online]. Available from: http://tigger.uic.edu/~lwbenn/jacswcourses/socw360/week14.htm [03 Feb 05].
- Black, T.R. (1999). <u>Doing Quantitative Research in The Social Sciences An</u> <u>Integrated Approach to Research Design, Measurement and Statistics.</u> London: Sage Publications.
- Brown, K. and Brown., K. with Abrahamson, C. and Brown, K. (2000). Lotus Notes and Domino 5 Bible. pp. xxxi-xxxvii, USA: IDG books Worldwide.
- Davenport, T. (1996). <u>Some Principles of Knowledge Management</u>. (n.p.): Strategy, Management Competition.
- Denscombe, M. (2000). <u>The Good Research Guide</u>. pp. 7-10, Buckingham, UK: Open University Press.
- Dibella, A. & Nevis, E. (1998). <u>How Organization Learn: An Integrated Strategy for</u> <u>Building Learning Capability</u>. (n.p.): Jossey-Bass.
- Electricity Generating Authority of Thailand. (2004). <u>About EGAT</u>. [Online]. Available from: http://www.egat.co.th [9 Jan 05].
- Eurospider Information Technology. (2004). <u>Effective Search Formulation.</u> [Online]. Available from: http://www.eurospider.com/ [21 Aug 04].

- Farr, J. & Seaver, B. (1975). <u>Stress and Discomfort in Psychological Research –</u> <u>Subject Perceptions of Experimental Procedures</u>. USA: American Psychologist.
- Frakes, W.B. (1992). <u>Information Retrieval Data Structures & Algorithms</u>. USA: Prentice-Hall.
- IBM Corporation. (1999). <u>Domino Document Manager Users' Guide</u>. Cambridge, UK: IBM software group.
- Kraftwerk Kennzeichensystem. (1995). <u>Identification System for Power Stations</u>. 4th ed. Federal Republic of Germany: VGB – KRAFTWERKSTECHNIK GMBH.
- Kulpanaves, J. (2003). <u>Product Data Management for the Estimation of</u> <u>Manufacturing Standard Time</u>. Thailand: The Regional Centre for Manufacturing Systems Engineering, Faculty of Engineering Chulalongkorn University.
- Liebowitz, J. (1999). Knowledge Management Handbook. USA: CRC Press LLC.
- Litwin, M. (1995). <u>How to Measure Survey Reliability and Validity</u>. USA: Sage Publication.
- Lynd, D and Kern, S. (2000). <u>Lotus Notes and Domino R5 Development Unleashed</u>. pp. 10-19, USA: Sams Publishing.

Marquardt, M. (1996). Building the Learning Organization. UK: McGraw Hill.

McMahon, C. & Browne, J. (1998). <u>CADCAM – Principles, Practice and</u> <u>Manufacturing Management</u>. UK: Addison Wesley Longman.

- O'dell, C. (1996). <u>A Current Review of Knowledge Management Best Practice</u>. Conference on Knowledge Management and the Transfer of Best Practices, London, UK: Business Intelligence.
- Oliver, P. (1997). Research. pp. 86-95, Illinois, USA: NTC publishing group.
- Oz, E. (2002). <u>Management Information Systems</u>. 3rd ed. Canada: Course Technology, a Division of Thomson Learning.
- Petrash, G. (1996). <u>Managing Knowledge Assets for Value</u>. Boston, USA: Knowledge-Based Leadership Conference, Linkage.
- PDM Information Company. (2004). <u>Understanding Product Data Management</u>. [Online]. Available from: http://www.pdmic.com/undrstnd.html [21 Aug 04].

Robson, C. (1997). Real World Research. pp.125-9, UK: Blackwell Publishers.

Rowland, R. (2000). The Creative Guide to Research. p. 197, N.J.: The Career Press.

- Schoolcraft College Writing Fellow. (2004). <u>Bias in Research</u>. [Online]. Available from: http://www.schoolcraft.edu/fellows/resources/glossary/bias.html [05 Jan 05].
- Stone & Webster (Thailand) Limited. (1997). <u>Equipment Numbering Procedure</u>. J.O. NO. 05835, pp.1-55, Bangkok, Thailand.
- Storga, M., Pavlic, D., and Marjanovic, D. (2001). <u>Reducing Design Development</u> <u>Cycle by Data Management Within The Design Office</u>. ICED 01, GLASGOW: International Conference on Engineering Design.
- Sveiby, K.E. (2001). <u>What is Knowledge Management?</u>. [Online]. Available from: http://www.co-i-l.com/coil/knowledge-garden/kd/whatiskm.shtml [23 Jan 05].

- Tung, L.L, Tan, J.H., Er, J.P., Lian, K. and Turban, E. (2000). <u>Adoption,</u> <u>Implementation and Use of Lotus Notes in Singapore</u>. International Journal of Information Management, pp. 369-382, Elsevier Science.
- Wiig, K. (1993). Knowledge Management Foundation. (n.p.): Schema Press.
- Wipawin, N. (2004). <u>Knowledge Management and Knowledge Center</u>. Thailand: SR Printing Mass Product.
- Z. Lou, H. Jiang and X. Ruan. (2004). <u>Development of an Integrated Knowledge-Based System for Mold-Base Design</u>. Journal of Materials Processing Technology, pp. 194-199, Elsevier B.V.

APPENDICES

Pre-Development Questionnaire

140

1

PERSONAL INFORMATION OF RESPONDENT

1. Position_____

2. Currently, Are you responsible for any project?

O Yes, I am responsible for project(s) including _____

O No, I am NOT responsible for any project.

Question 1: Do you know and ever use 'Product Data Management System' (Domino Document Manager) ?

O Yes, I do know and have used it before. (Please answer all of next questions)

O Yes, I do know but never use it before. (Please stop answering the next questions)

O No, neither I know nor never use it before.

Question 2: If you do know and have used 'Product Data Management System' (Domino Document Manager), how often do you do the following activities ?

			Frequency of Use				
	More than 2 times a day	Once a day	Once within 2-3 days	Once a week	Once a month	Never	
1. Searching for electronic documents	0	0	0	0	0	0	
 Sending electronic documents through e-mail. 	0	0	0	0	0	0	
 Finding experts or persons who are responsible for the job. 	0	0	0	0	0	0	
 Reviewing and editing electronic documents 	0	0	0	0	0	0	
5. Others (Please specify)							
Question 3: If you have used 'Search' f	unction of Product Dat	a Managem	ent System (Domino	Document N	fanager), Whie	:h type of	'Search'
have you use most often?							
 Using 'Search by Keyword' 							
O Using 'Simple Search'							
0							

O Using 'Advanced Search'

Question 4: If you have used 'Search' function of Product Data Management System (Domino Document Manager)

How satisfied do you feel?

- O Very satisfied
- O Somewhat satisfied
- O Neutral
- Somewhat dissatisfied

Very dissatisfied

Question 5: From the last question, please specify the reason that you feel satisfied or dissatisfied with the Product Data Management System (Domino Document Manager).

Question 6: Normally, How often do you search for the following documents									
			Frequency of Use						
Documents	More than 2 times a day	Once a day	Once within 2-3 days	Once a week	Once a month	Never			
1. Contract document	0	0	0	0	0	0			
2. Technical information	0	0	0	0	0	0			
3. User Manual	0	0	0	0	0	0			
4. Bidding document	0	0	0	0	0	0			
5. E-mail	0	0	0	0	0	0			
6. Minute of meeting	0	0	0	0	0	0			
7. Drawing	0	0	0	0	0	0			
	Question 7: Primary information regarding the respondent's use of keywords								
Question 8: If there are improvements made to the 'Search' system by providing lists of project names and document names, types of document as well as definition/information of each document in detail. Moreover, the user still can type in 'Keywords' in order to the wanted documents. Do you think that such improvements in the system will lead to any more convenience in using the system and why? Reason:									
Yes, I think it make the use of the									
 No, I think it would not change and 									
 No, I think it would rather make to 	No, I think it would rather make the use of system less convenient								
Question 9: Overall, Do you think in which areas the 'Search' function of Product Data Management (Domino Document Manager) should be									
improved ? (It is possible to answer more than						_			
O The speed of 'Search' function									
O The accuracy of 'Search' function									
O The ease of use									
Other (Please specify)	<u></u>			<u></u>		_			
จุฬาล่งกรณมหาวทยาลย									
Ther	k von for vo	un tim	and soons	ration					
Thank you for your time and cooperation Chanajit Wongsaengchan									
	Chanaji	e wongsa	ingenan						
			informatio	n for developin	lesigned to extra g better data sea n educational pu	rching sy			

Post-Development Questionnaire

РО	ST-DEVELOPMENT QUE	STIONNAI	RE			1
Inst	ruction: Please mark 🖍 in the	e answer of yo	ur choice and a	answer every que	estion	
1. Aft	ter you have tried the improved version of el	ectronic documen	t management syst	em (Domino Docume	nt Manager) which	
	System Code' indicating the groups/ classific		nents and include '	Search by Form' fun	ction, how satisfied	
you a	re in the following area, comparing with the	existing system;				
		Very satisfied	Somewhat satisfied	Somewhat dissatisfied	l Very dissatisfied	Neuti
	Convenience in searching documents	0	0	0	0	0
	Accuracy in searched results	0	0	0	0	0
1.3: 1	Fime consumption in searching documents	0	0	0	0	0
2. Do	o you agree that using 'System Code' to class	ify the documents	s would bring up th	e efficiency of the sea	urch system?	
\circ	Strongly agree					
-	Agree					
-	Disagree					
-	Strongly disagree					
-	Uncertain					
	0					
3. Do	you think that the Search system with 'Sear	ch by Form' func	tion and 'System C	Code' dictating the gr	oups of documents	
would	d benefit your work and/ or the organization	?				
0	Very much					
0	Much					
0	Not much					
Ο	No benefit at all					
0	Uncertain					
Reaso	on					
			s and then go to			

14	4
----	---

Instruction: Please mark In the answer of your choice and answer every question 4. Do you think that short orientation and user manual prepared by the researcher would make the use of search system easier or harder for you? A lot easier Quite easier Quite harder A lot harder Same 5. After using the improved version of search system for a while, do you encounter any problem that needs a fix?	
 system easier or harder for you? A lot easier Quite easier Quite harder A lot harder Same 5. After using the improved version of search system for a while, do you encounter any problem that needs a fix?	
 A lot easier Quite easier Quite harder A lot harder Same 5. After using the improved version of search system for a while, do you encounter any problem that needs a fix?	
 Quite easier Quite harder A lot harder Same 5. After using the improved version of search system for a while, do you encounter any problem that needs a fix?	
 Quite easier Quite harder A lot harder Same 5. After using the improved version of search system for a while, do you encounter any problem that needs a fix?	
 Quite harder A lot harder Same 5. After using the improved version of search system for a while, do you encounter any problem that needs a fix?	
 A lot harder Same 5. After using the improved version of search system for a while, do you encounter any problem that needs a fix?	
 Same Same Same After using the improved version of search system for a while, do you encounter any problem that needs a fix? 	
5. After using the improved version of search system for a while, do you encounter any problem that needs a fix?	
Problems found	
 Strongly Agree Agree 	
O Disagree	
O Strongly Disagree	
O Uncertain	
Reason	
7. Suggestions	
Y	
Thank you very much for your cooperation	
Chanajit Wongsangchan	

System Code Handbook

Г	146
System Code List	
System Category and System Title	System Code
Ash and Scrubber Solids	AS-
Bottom Ash	ASA
Fly Ash	ASB
Economizer Ash	ASC
Pulverizer Rejects	ASD
Combustion Waste Storage	ASF
Auxiliary Power Supply	AP-
AC Power Supply (240 v)	APA
AC Power Supply (416 v)	APC
AC Power Supply (6900 v)	APE
DC Power Supply	API-I
Essential Service AC	API
Emergency Generation	APK
Auxiliary Steam	PS-
Auxiliary Steam Supply	PSA
Buildings and Structures	BS-
Generation Building	BSA
Bulk Materials (Other than Coal)	BM-
Lime Receiving and Storage	BMA
Coal Handling	CH-
Coal Receiving	CHA

	147
System Code List	
System Category and System Title	System Code
Combustion Gas Cleaning and Exhaust	CC-
Chimney	CCA
Air Quality Control System	ССВ
Induced Draft	CCE
Compressed Air	CA-
Station Air	CAA
Control Air	CAB
Control	CO-
Plant Distributed Control	COA
Controls and Multi-system Panels	COF
Cycle Heat Rejection	HR-
Circulating Water	HRC
Circulating Water Chemical Feed	HRE
Equipment Cooling	EC-
Closed Cycle Cooling Water	ECB
Feedwater	FW-
Boiler Feed	🗤 FWA
Condensate	FWC
Condensate Polishing	FWD
Cycle Chemical Feed	FEW

	148			
System Code List				
System Category and System Title	System Code			
Cycle Makeup and Storage	FWF			
Fire Protection	FP-			
Fire Protection	FPA			
Fuel Oil	FO-			
Fuel Oil Receiving and Storage	FOA			
Plant Maintenance	PM-			
Chemical Cleaning	PMA			
Primary Power Supply	PP-			
Substation	PPA			
Site Transmission	PPB			
Sampling and Analysis	SA-			
Sampling and Analysis	SAA			
Site	ST-			
Grading and Drainage	STF			
Steam Generation	SG-			
Steam Generator	SGA			
Combustion Air	SGB			
Igniter Fuel	SGE			
Main Steam	SGG			
Reheat Steam	SGJ			

Г	149			
System Code List				
System Category and System Title	System Code			
Turbine Extraction	TE-			
High-Pressure Extraction	TEA			
Low-Pressure Extraction	TEE			
High-Pressure Heater Drains	TED			
Low-Pressure Heater Drains	TEE			
Turbine Generator	TG-			
Turbine Seals and Drains	TGC			
Turbine Lube Oil	TGD			
Turbine Control and Instrumentation	TGE			
Waste Collection and Treatment	WW-			
Waste Collection and Treatment	WWC			
Water Supply and Storage	WS-			
Service Water Supply and Storage	WSC			
Fire Protection Water Supply and Storage	WSE			
Desalination Facility	WSH			
Water Treatment	WT-			
Cycle Makeup Treatment	WTD			

System Code List			
System Category and System Title	System Code		
FGD By product	ASE		
AC Power Supply (240 V)	APA		
AC Power Supply (416 V)	APC		
AC Power Supply (3,300 V)	APF		
AC Power Supply (11,500 V)	APG		
DC Power Supply	APH		
Essential Service AC Power	API		
Emergency Generation	АРК		
Auxiliary Steam Supply	PSA		
Auxiliary Boiler Fuel	PSB		
Auxiliary Boiler Chemical Feed	PSC		
Generation Building	BSA		
Control Building	BSC		
Miscellaneous Building	BSE		
FGD Additive Preparation	BMC		
Chimney	CCA		
Flue Gas Desulfurization	CCC		
Induced Draft	CCE		
Communications	СМА		
Station Air	CAA		

System Code List				
System Category and System Title	System Code			
Control Air	CAB			
Hydrogen Storage	CGA			
Carbon Dioxide Storage	CGB			
Nitrogen Storage	CGD			
Distributed Control	COA			
Load Control	COB			
Unit Protection	COC			
Control and Multi-system Panels	COG			
Condenser Air Extraction	HRB			
Circulating Water	HRC			
Circulating Water Makeup	HRD			
Circulating Water Chemical Feed	HRE			
Condenser and CCCW Heat Exchanger	HRF			
Cleaning				
Drains and Plumbing	DPA			
Grounding and Lightning Protection	EEB			
Raceway	EEC			
Cathodic Protection	EED			
Protective Relaying	EEE			
Metering	EEF			

System Code List			
System Category and System Title	System Code		
Closed Cycle Cooling Water	ECB		
Boiler Feed	FWA		
Condensate	FWC		
Condensate Polishing	FWD		
Cycle Chemical Feed	FWE		
Cycle Makeup and Storage	FWF		
Plant Fire Protection	FPA		
Fuel Gas Supply	FGA		
Site Fuel Oil Storage and Supply	FOA		
Fuel Oil Supply and Unloading System	FOB		
Fuel Handling System	FHA		
Generator Bus Duct	GTA		
Generator Transformer	GTB		
Generator Surge Protection and Voltage	GTC		
Transformers	6		
Generator Neutral Grounding	GTD		
Lighting	LTA		
Chemical Cleaning	PMA		
Shutdown Corrosion Protection	PMB		
Combustion Gases Sampling and Analysis	SAA		
FGD Liquids Sampling and Analysis	SAB		

System Code List				
System Category and System Title	System Code			
Water Quality Control System	SAC			
Roads, Parking and Sidewalks	STA			
Grading and Drainage	STF			
Space Conditioning	SCA			
Steam Generator	SGA			
Boiler Combustion Air	SGB			
Air Preheat	SGC			
Boiler Vents and Drains	SGF			
Main Steam	SGG			
Burner Control	SGH			
Boiler Soot Blowing	SGI			
Reheat Steam	SGJ			
Temporary Blowout	SGK			
Air Heater Wash Water	SGP			
High-Pressure Extraction	TEA			
Low-Pressure Extraction	TEB			
Extraction Traps and Drains	TEC			
High-Pressure Heater Drains	TED			
Low-Pressure Heater Drains	TEE			
Heater Vents and Miscellaneous Drains	TEF			

	154			
System Code List				
System Category and System Title	System Code			
Turbine System	TGA			
Generator and Excitation	TGB			
Turbine Seals and Drains	TGC			
Turbine Lube Oil	TGD			
Generator Cooling, Sealing and Purge	TGE			
Turbine Control and Instrumentation	TGF			
Chemical Waste Collection and Treatment	WWA			
Sanitary Drainage and Treatment	WWB			
Wastewater Collection and Treatment	WWC			
Oil Spill Prevention	WWD			
Service Water	WSC			
Fire Protection Water Supply and Storage	WSE			
Raw Water System	WSA			
สถาบันวิทยบริการ จุฬาลงกรณ์มหาวิทย	0			

User Manual for the PDM's Search System

USER MANUAL FOR THE PDM'S SEARCH SYSTEM

Because of time constraints, the developed search system was designed to work on the AT Biopower Project only. The documents of the project were duplicated and put in 'Test' project in file cabinet named '003 Engineering Document' as the scope of this thesis only cover drawings and technical information documents.

There are 3 ways to search for documents using PDM's search system as followed;

1. Full-Text Search (Users can specify the desired file cabinet or choose to search through every project that they have access to)

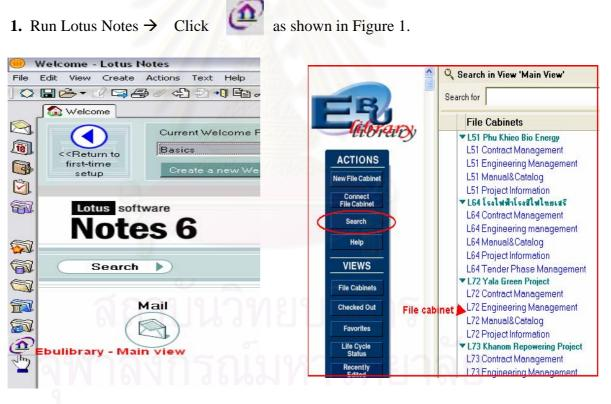


Figure 1. Main View

Figure 2. Search Menu

2. On screen, File Room and File Cabinet will appear as in Figure 2

3. Click on 'Search' button, Simple search dialog will appear on screen as can be seen in Figure 3.

🛃 Open Query	👹 Save Query	🗲 Save As	🗎 Delete Query	😽 Advanced 🕼	Start Search 🖓 I
Where to 3	Search				
⊙ S	earch in all file ca	binets you can	access (60)		
o s	earch in selected	l file cabinets o	nly		
Search By	Word				
	<u>h for</u> the following	word(s):			
prop					8::==
พื	มพ์ข้อความที่ต่	้องการ sear	ch		

Figure 3. Simple Search View

4. Specify the following details

Search in all file cabinets you can access: Search in all file cabinets you can access.

Search in selected file cabinets only:

Specify file cabinet once at a time (In this case, choose 003 Engineering Management to test the new system).

** In the case that limited search area is required, click 'Advanced' button, the detail of search parameters will be displayed** With the improved search system, the users are able to search by type of documents using' Search by Form' option.

5. If the users choose to use Advanced Search. Choose 'Search by Form' and select the type of documents to be searched for (In this case, only drawings and technical information are available). See Figure 4.



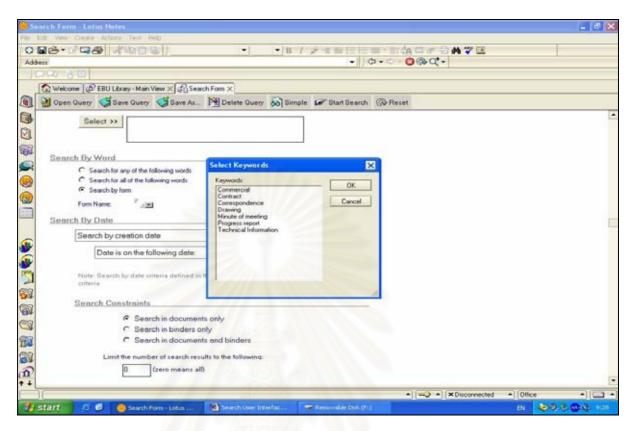


Figure 4. Advanced Search: Search by Form

6. Then the search dialog box will appear on screen as shown in Figure 5 and 6.

C Search for any of the following words	
Search for all of the following words	
Search by form	
Form Name: Drawing	
Drawing	
Description:	r
Incoming Email Reference No.:	* a
(ไส่ค่า No. ของ Email รับเข้า)	00000
Outgoing Email Reference No.: (Idrin No. 1993 Email disen)	
Type:	•
Plan Date:	16
Issue Date:	16
Returned Date:	16
Revision:	P
Status:	

Figure 5. Search by Drawing Form

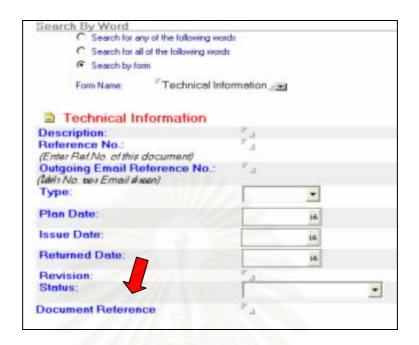


Figure 6. Search by Technical Information Form

7. Type in words that the users want and other details if desired. In drawing/ document reference section, the users can fill in System Code as listed in the attached documents (System Code Handbook) to specify the type of document. For example, users can fill in 'SGA' when searching for 'Steam Generator'. Filling in document references would help the search engine to target the documents more precisely and effectively. ** In document reference (Technical Information Form), the users can select the type of document by using codes such as 'TS' for technical specification or 'TC' for calculations, for example. See 'System Code Handbook' for more information.

8. After specify all search criteria, click 'Start Search' button. The program will start searching and will display the results similarly to what is shown in Figure 7.

미JClose					
Title	Rel%	Author	Туре	Date/Time Crea	
00 table of content vol.9.pdf	75%	Supannee/EBU_IT/	Document	10/10/2545 13:40:34	
01 table volume 2b.pdf	75%	Supannee/EBU_IT/	Document	20/2/2546 10:37:23	
03 section2.pdf	68%	Nupannee/EBU_IT/	Document	20/2/2546 10:37:35	
a.pdf	69%	Supannee/EBU_IT/	Document	5/8/2545 14:48:03	
b.pdf	68%	Supannee/EBU_IT/	Document	5/8/2545 14:48:08	
Contract No.EGAT 47/8-35-5602 fo	69%	Yupas/EBU_IT/EBU	Document	28/2/2544 10:54:20	
Financing Proposal.pdf	74%	Yupas/EBU_IT/EBU	Document	15/11/2543 14:42:13	
Proposal data.pdf	71%	Yupas/EBU_IT/EBU	Document	16/11/2543 8:20:52	
s900200.pdf	68%	Supannee/EBU_IT/	Document	9/10/2545 11:42:27	
section 1 Bidders Qualification.pdf 👘	78%	Administrator/EBU	Document	15/12/2543 14:14:15	
section 1 Covering Letter.pdf	80%	Administrator/EBU	Document	15/12/2543 14:30:18	
section 1 Drawing.pdf	80%	Administrator/EBU	Document	15/12/2543 14:59:43	
section 1 Power of Attorney.pdf	76%	Yupas/EBU_IT/EBU	Document	15/11/2543 14:23:25	
section 1 Proposed Solution.pdf	75%	Administrator/EBU	Document	15/12/2543 14:42:42	
Section 1 Registration of Bidder.pdf	82%	Yupas/EBU_IT/EBU	Document	15/11/2543 14:26:11	
section 1 Summary of Financing Pro	78%	Administrator/EBU	Document	15/12/2543 14:28:03	
section 10.0100.pdf	75%	Supannee/EBU_IT/	Document	5/8/2545 15:00:19	
section 10.0300.pdf	71%	Supannee/EBU_IT/	Document	10/10/2545 11:18:02	
section 10.0300.pdf	71%	Supannee/EBU_IT/	Document	5/8/2545 15:00:30	
section 10.0350.pdf	75%	Supannee/EBU_IT/	Document	5/8/2545 15:00:35	
section 10.0400.pdf	73%	Supannee/EBU_IT/	Document	10/10/2545 13:39:29	
section 10.0400.pdf	72%	Supannee/EBU_IT/	Document	6/8/2545 9:09:18	
section 10.0401.pdf	82%	Administrator/EBU	Document	15/12/2543 15:02:08	
section 10.0401.pdf	75%	Supannee/EBU IT/	Document	6/8/2545 9:09:23	

Figure 7. Search Results View

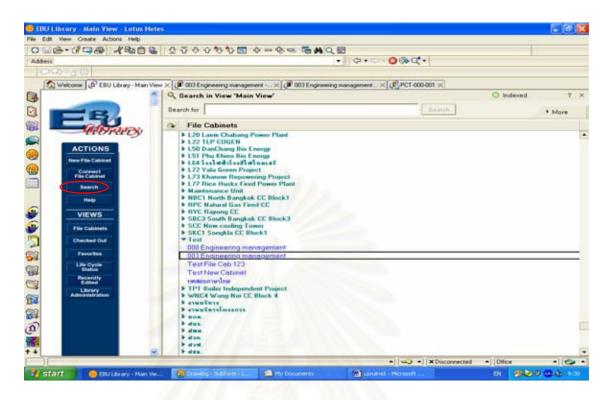
2. Full-Text Search (Users can specify the file cabinet to search for on main view)

This type of search is very similar to the first type. What differ between the two is that, in this type of search, before clicking 'Search' button, the users must select the file cabinet to search for first. In this example, select '003 Engineering Management'.

1. Run Lotus Notes \rightarrow Click

as shown in Figure 1

2. Go to File Room named 'Test' and select File Cabinet named '003 Engineering Management' shown in screen shot on the next page.



3. When the screen displays binders of the file cabinet, click 'Search' in the menu.

4. The Simple Search dialog box will appear as shown in Figure 8.




Figure 8. Simple Search Dialog Box

** In cases that limited search area is required, click 'Advanced' button, the detail of search parameters will be displayed** With the improved search system, the users are able to search by type of documents using' Search by Form' option.

5. Follows steps 5-7 of the first type of search.

<u>3. Search by Keyword (The system will search through every field</u> <u>of document profiles in the selected binder)</u>

1. Run Lotus Notes \rightarrow Click



as shown in Figure 1

2. Go to File Room named 'Test' and select File Cabinet named '003 Engineering Management'.

3. Select the desired Binder, for example, Drawing/ME or Technical Information/Calculation/ME

** In this case, searching by filling in System Code is possible in Drawing and Technical Information Binder in ME section only**.

4. When the search system displays all documents in that particular binder, the users can search for documents right away by typing in the words of choices in 'Search for' field as shown in Figure 9.

GIG-	and the	B 27777000 0-0- BAQE				
ress		- Q-0	· 😋 🛞 Q* •			
1 We	come D EBU Library - Mair	View × [IF L77 Engineering management × [IF L77 Engineering managem	ent ×			
	Contractory of the same of the sam	rofile 🛞 EditView 📑 New Document 🗿 Check Out Documents	And the other Designation of the Owner of th	Forward	Preview	
9,8	earch in View 'Drawing	/ME'			O Indexed	9
Searc	ch for		Tak	a. 1		• More
		What to search for				* More
	Title ~	Description		Referer		Ту
1* E	103011_82908_00	Model Soutblower Coverage layout			0315 PCT0043-M	Re
	8015R_01	Steam Drum Turbesheet layout & Nozzle Details			315 PCT-0059-M	Inf
	Condensate Pump I			EEG-300	0315 PCT-0048-M	
	EFA-300315 PCT-00					
	PCT-000-001	Overall Process Flow Diagram			315 PCT-0402-M	Re
	PCT-000-002	PFD : Cooling Tower & Austilary, Cooling Water Systems			1315 PCT-0402-M	Pie Pie
	PCT-000-003	PFD - Service Water Treatment Plant			1315 PCT-0429-M	Re
	PCT-000-004	PFD : Demineralizer		ETG-300	315 PCT-0429-M	Re
	PCT-000-200	Process Flow Diagram for Steam&Condensate@Boiler MCR		ETQ-300	015 PCT-0434-M	Re
	PCT-000-201	Process Flow Diagram Air, Flue gas, Ash&Fuel@Boiler MCR		ETG-300	315 PCT-0409-M	. Ple
*	PCT-000-202	Process Flow Diagram Steam&Condensate@20MW Net		ETG-300	315 PCT-0434-M	Re
•	PCT-000-203	Process Flow Diagram Air, Flue gas, Ash&Fuel@20 MW Net		ETQ-300	315 PCT-0409-M	Re
	PCT-000-204	Process Flow Diagram Steam&Condensate@13 MW Net		ETG-300	1315 PCT-0434-M	Re
*	PCT-000-205	Process Flow Diagram Air, Flue gas, Ash&Fuel@13 MW Net		ETG-300	315 PCT-0409-M	Br
*	PCT-000-206	Process Flow Diagram Fuel System Design Conditions		ETG-300	015 PCT-0393-M	R
	PCT-000-210	Fuel Gas Velocity Profile Chart@Boiler MCR		ETG-300	1315 PCT-0255-M	Pie Pie
	PCT-001-001 (Shee	t 1 of 6 P&I Symbols & Abbreviations (Sheet 1 of 6)		ETG-300	315 PCT-0402-M	Re
	PCT-001-001 (Shee	t 2 of 6 P & ID Symbols & Abbreviations (Sheet 2 of 6)		ETG-300	315 PCT-0402-M	Re
	PCT-001-001 (Shee	t 3 at 6 P & ID Symbols & Abbreviations (Sheet 3 at 6)		ETG-300	1315 PCT-0402-M	Re
*	PCT-001-001 (Shee	t 4 of 6 P & ID Symbols & Abbreviations (Sheet 4 of 6)		ETG-300	315 PCT-0402-M	Re
	PCT-001-001 (Shee	t 5 at 6 P & ID Symbols & Abbreviations (Sheet 5 at 6)		ETG-300	1315 PCT-0402-M	Fle
	PCT-001-001 (Shee	t 6 of 6 P & ID Sysbols & Abbreviations (Sheet 6 of 6)		ETG-300	315 PCT-0402-M	Re
1						T
11				· 2		•]

Figure 9. Search by Keyword View

5. Typing in the Keyword of choices. It is also possible to type in several words and use '& or and' to link words together. For example, if the users want to find documents that contain word 'Mud Drum' in Boiler group (code – SGA), the users can type in 'Mud Drum & SGA to specify the documents. In addition, if the users want to search for documents containing one of the Keywords typed in, it is possible to use '|, or' to link words together, for instance, Mud Drum | SGA.

6. Click on 'Search' button to begin searching for documents.

** Noted that this type of search only looks for words in title, document descriptions, reference numbers, etc. not Full-Text Search. This type of search will suit the users who know exactly where the documents are**.

BIOGRAPHY

Miss Chanajit Wongsaengchan was born on 29 August 1980 in Lampang, Thailand. In 2002, she has obtained her Bachelor Degree in Mechanical Engineering, Second Class Honours from Sirindhorn International Institute of Technology (SIIT), Thammasat University. In the same year, she started working for the Electricity Generating Authority of Thailand (EGAT) as a mechanical engineer. She worked in the Steam Generator and Turbine Engineering Department for one year. After that, she had decided to continue her study for Master Degree in Engineering Management at the Regional Centre for Manufacturing Systems Engineering (RCMSE), Chulalongkorn University, Thailand and University of Warwick, United Kingdom.