Pregnancy outcome and exclusive breastfeeding status among adolescent mother in Matlab, Bangladesh: A retrospective cohort study



ผลลัพธ์ของการตั้งครรภ์และการเลี้ยงบุตรด้วยนมมารดาอย่างเดียวของมารดาวัยรุ่นในเมืองแมทแลป ประเทศบังคลาเทศ: การศึกษาวิจัยแบบเชิงวิเคราะห์แบบเก็บข้อมูลกลุ่มย้อนหลัง



วิทยานิพนธ์นี้เป็นส่วนหนึ่งของการศึกษาตามหลักสูตรปริญญาสาธารณสุขศาสตรดุษฎีบัณฑิต สาขาวิชาสาธารณสุขศาสตร์ ไม่สังกัดภาควิชา/เทียบเท่า วิทยาลัยวิทยาศาสตร์สาธารณสุข จุฬาลงกรณ์มหาวิทยาลัย ปีการศึกษา 2562 ลิขสิทธิ์ของจุฬาลงกรณ์มหาวิทยาลัย

	3 /
	dolescent mother in Matlab, Bangladesh: A retrospective cohort
	study
Ву	Mr. Aminur Rahman Shaheen
Field of Study	Public Health
Thesis Advisor	Professor SURASAK TANEEPANICHSKUL, MD
Accep	ted by the COLLEGE OF PUBLIC HEALTH SCIENCES, Chulalongkorn University in
Partial Fulfillme	nt of the Requirement for the Doctor of Philosophy
	Dean of the COLLEGE OF PUBLIC
	HEALTH SCIENCES
	(Professor SATHIRAKORN PONGPANICH, Ph.D.)
DISSERTATION C	OMMITTEE
	Chairman
	(Associate Professor Ratana Somrongthong, Ph.D.)
	Thesis Advisor
	(Professor SURASAK TANEEPANICHSKUL, MD)
	Examiner
	(Professor Sathirakorn Pongpanich, Ph.D.)
	Examiner
	(Assistant Professor Nutta Taneepanichskul, Ph.D.)
	External Examiner
	(Nanta Auamkul, M.D, M.P.H)

Thesis Title

Pregnancy outcome and exclusive breastfeeding status among a

อไมเนอร์ ราแมน ชาฮีน :

ผลลัพธ์ของการตั้งครรภ์และการเลี้ยงบุตรด้วยนมมารดาอย่างเดียวของมารดาวัยรุ่นในเมืองแมทแลปประเทศบังคลาเ ทศ: การศึกษาวิจัยแบบเชิงวิเคราะห์แบบเก็บข้อมูลกลุ่มย้อนหลัง. (

Pregnancy outcome and exclusive breastfeeding status among adolescent mother in Matlab, Bangl adesh: A retrospective cohort study) อ.ที่ปรึกษาหลัก : สุรศักดิ์ ฐานีพานิชสกุล

ความเป็นมา: วัยรุ่นสิบหกล้านคนให้กำเนิดในแต่ละปีคิดเป็น 11% ของการเกิดทั้งหมดทั่วโลกส่วนใหญ่ในประเทศที่มีรายได้ต่ำและปานกลาง การให้นมแม่แบบเอกสิทธิ์เฉพาะบคคล (EBF) เป็น เงิน ช่วย เหลือ ที่จัด ตั้งขึ้นสำหรับ ทั้งแม่ และทารก บทความนี้รายงานเกี่ยวกับแนวโน้มในการตั้งครรภ์ของวัยรุ่นและผลลัพธ์ที่ไม่พึงประสงค์ที่เกี่ยวข้อง ANC การส่งมอบสิ่งอำนวยความสะดวกการปฏิบัติของ EBF ใน Matlab, บังคลาเทศ วิธีการ: ใช้มารดาวัยรุ่นวัยรุ่นรวม 5,774 คนในฐานข้อมูล HDSS ระหว่างปี 2550 ถึง 2558 ข้อมูลเหล่านี้ถูกนำมาใช้เพื่อตรวจสอบแนวโน้มการเป็นมารดาของวัยรุ่นใน icddr, b พื้นที่บริการ (ISA) และพื้นที่ให้บริการของรัฐ (GSA) ระหว่างปี 2550 ถึง 2558 รวมถึงมารดาวัยรุ่น 4,996 คนในการวิเคราะห์ ส่วนปริกำเนิดและฝากครรภ์ การทดสอบไคสแควร์และการถดถอยโลจิสติกแบบไบนารีถูกใช้เพื่อบันทึกความแตกต่างทางสถิติเกี่ยวกับตัวบ่งชี้ผลลัพธ์ในพื้นที่ศึกษ าสองแห่ง ผลลัพธ์: อัตราการเกิดของประชากร 27 ใน ISA และ 20 ใน GSA ต่อมารดาวัยรุ่น 1,000 คนในช่วงระยะเวลาการศึกษา อัตราต่อรองที่ปรับของมารดาวัยรุ่นที่เสียชีวิตจากปริกำเนิดใน ISA เทียบกับ GSA เท่ากับ 0.69 อัตราต่อรองที่ปรับของแม่วัยรุ่นที่เข้าถึงการเยี่ยมชม 4+ ANC ใน GSA คือ 0.57 เทียบกับ ISA และของวัยรุ่นที่เข้าถึงการส่งมอบสิ่งอำนวยความสะดวกใน ISA คือ 6.63 เทียบกับ GSA อุบัติการณ์ของการทำแท้งในกลุ่มมารดาวัยรุ่นลดลง 18% ใน ISA เมื่อเทียบกับ GSA ความชุกของ EBF ต่อเนื่องลดลงอย่างมีนัยสำคัญสำหรับแม่วัยรุ่นที่อาศัยอยู่ใน GSA เมื่อเทียบกับแม่วัยรุ่นที่อาศัยอยู่ใน ISA สรุป: การตายปริกำเนิดและการทำแท้งใน ISA ต่ำกว่า GSA และอัตราการเยี่ยมชม ANC มากกว่า 4 ครั้งการส่งมอบสิ่งอำนวยความสะดวกและ EBF ในกลุ่มมารดาวัยรุ่นใน ISA มากกว่า GSA ระบว่าการแทรกแซงที่ริเริ่มโดย icddr, b มีประสิทธิภาพในการปรับปรุงผลลัพธ์ของมารดาและทารกแรกเกิด

# จุฬาลงกรณ์มหาวิทยาลัย Chulalongkorn University

สาขาวิชา	สาธารณสุขศาสตร์	ลายมือชื่อนิสิต
ปีการศึกษา	2562	ลายมือชื่อ อ.ที่ปรึกษาหลัก

# # 5979161753 : MAJOR PUBLIC HEALTH

KEYWORD: Adolescent Pregnancy, Maternal Health, Perinatal Death, Abortion, Antenatal Care,

**Exclusive Breastfeeding** 

Aminur Rahman Shaheen

Pregnancy outcome and exclusive breastfeeding status among adolescent mother in Matlab, Bangl

adesh: A retrospective cohort study. Advisor: Prof. SURASAK TANEEPANICHSKUL, MD

Background: Sixteen million adolescents give birth each year, constituting 11% of all births worldwide, mostly in low- and middle- income countries. Exclusive breastfeeding (EBF) is an established subsidy for both mothers and infants but unfortunately the rate of breastfeeding among adolescent mothers is lowest worldwide. This paper reports on trends in adolescent pregnancy and associated adverse birth outcomes, ANC, facility delivery, practice of EBF in Matlab, Bangladesh. Methods: Total 5,774 adolescent mothers in the HDSS database between 2007 and 2015 were used as the study population. These data were used to examine trends in adolescent motherhood in the icddr,b service areas (ISA) and government service areas (GSA) between 2007 and 2015. Total 4,996 adolescent mothers were included in the analysis of perinatal and antenatal part. Chi-square tests and Binary logistic regression was used to document the statistical difference on outcome indicators in the two study areas. Results: The fertility rate was 27 in ISA and 20 in GSA per 1000 adolescent mothers, during the study period. The adjusted odds of an adolescent mother having a perinatal death in ISA, relative to GSA was 0.69. The adjusted odds of an adolescent mother accessing 4+ ANC visits in the GSA was 0.57 relative to ISA and that of an adolescent mother accessing facility-based delivery in the ISA was 6.63 relative to GSA. The incidence of abortion among adolescent mothers was significantly 18% lower in ISA compared to GSA. The prevalence of continuing EBF was significantly lower for an adolescent mother residing in GSA compared to an adolescent mother residing in ISA. Conclusion: Lower perinatal death and abortion in ISA than GSA, and higher rates of 4+ ANC visits, facility delivery and EBF among adolescent mothers in ISA than GSA indicate that interventions initiated by icddr,b have been effective in improving maternal and newborn outcomes.

# CHULALONGKORN UNIVERSITY

Field of Study:	Public Health	Student's Signature
Academic Year:	2019	Advisor's Signature

## **ACKNOWLEDGEMENTS**

Firstly, I would like to express my sincere gratitude to my advisor Prof. Surasak Taneepanichskul for the continuous support of my Ph.D study and related research, for his patience, motivation, and immense knowledge. His guidance helped me in all the time of research and writing of this thesis. I could not have imagined having a better advisor and mentor for my Ph.D study.

Besides my advisor, I would like to thank the rest of my thesis committee: Assoc. Prof. Ratana Somrongthong, Prof. Sathirakorn Pongpanich, Asst. Prof. Nutta Taneepanichskul and Dr. Nanta Auamkul for their insightful comments and encouragement, but also for the hard question which incented me to widen my research from various perspectives.

My sincere thanks also goes to Dr. Iqbal Anwar, my local supervisor who provided me an opportunity to join this PhD programme. Without his precious support it would not be possible to conduct this research.

I thank my friends Dr Ye, Dr. Fauzia, Dr Tasnuva and my Chula office staffs in for the stimulating discussions, for the sleepless nights they were always with me before deadlines, and for all the fun we have had in the last four years. Also I thank my friends in the following institution icddr,b. In particular, I am grateful to Prof Daniel Reidpath and Dr Sadika for enlightening me the first glance of research. Last but not the least,

I would like to thank my family, my parents and to my sister for supporting me spiritually throughout writing this thesis and my life in general.

จุฬาลงกรณมหาวทยาลย Chulalongkorn University

Aminur Rahman Shaheen

## TABLE OF CONTENTS

	Pag
ABSTRACT (THAI)	iii
ABSTRACT (ENGLISH)	iv
ACKNOWLEDGEMENTS	V
TABLE OF CONTENTS	
CHAPTER 1	1
Introduction	
1.1 Background	1
1.2 Pregnancy among very young adolescents is a significant problem	2
1.3 Adolescent pregnancy is dangerous for the mother	2
1.4 Situation in Bangladesh	4
1.5 Breast feeding status among adolescent	
1.6 Context of Abortion in Bangladesh	6
1.7 Rationaleดูเหตุลงการณ์มเหตุวิทยาลัย	6
1.8 Research question	8
1.9 Conceptual framework	8
1.10 Research Objective	9
a. General Objective	9
b. Specific Objective	10
1.11 Research Hypothesis	10
1.12 Operational definition	11
CUIDTED 0	4.0

LITERATUF	RE REVIEW	13
2.1	Global Status of adolescent pregnancy outcome	14
CHAPTER :	3	22
METHODO	DLOGY	22
3.1 Stud	dy Design	22
3.2 Stud	dy population	22
3.2.1	Selection of the respondent	
a.	Inclusion criteria	22
b.	Exclusion criteria	23
3.3 Stud	dy settings	23
3.4 Data	a collection in icddr,b areas (ISA)	26
3.5 Data	a collection in Government service area (GSA)	30
	ality of the data	
3.7 Data	a analysis	36
3.8 Ethi	cal Consideration	41
3.10	Content validity	42
3.11	Context validity	42
3.12	Budget	43
CHAPTER 4	4	45
RESULT	S	45
a. Ado	plescent pregnancy and perinatal outcome	45
b. Adc	blescent mother and service delivery	55
	blescent pregnancy and abortion:	
	plescent mother and exclusive breastfeeding	77

CHAP	TER 5	; ;	91
Discu	ssion.		91
i.	Perir	natal birth outcome among pregnant adolescent	91
ii.	4 AN	NC and facility delivery among adolescent pregnancy	94
iii.	Ado	lescent and abortion	97
iv.	Ado	lescent mother and exclusive breastfeeding	98
		and limitations	
CHAP	TER 6		100
CONG	CLUSIO	ON AND RECOMMENDATION	100
a.	Con	clusions	100
	i.	Pregnant adolescent and perinatal mortality	100
	ii.	4+ ANC and facility delivery among adolescent pregnant women	101
	iii.	Adolescent and abortion	101
	iv.	Adolescent mother and exclusive breastfeeding	
Polic	y Reco	ommendation	102
Ackn	owled	lgments	112
Abbre	eviatio	CHULALONGKORN UNIVERSITY on used	113
Anne	x :1-5		117
REFE	RENCE	<u></u>	126
\/ITA			138

## CHAPTER 1

#### Introduction

## 1.1 Background

Adolescent is the transition between childhood and adulthood, a period of biological maturity and a time to prepare for participation in the civilization[1]. Getting married and become pregnant during adolescent period is both a developmental and biological warning. Pregnancy in a girl aged between 10-19 years is adolescent or teenage pregnancy. According to World Health Organization (WHO) definition adolescent or teen is defined as when aged 15-19 years[2]. About 16 million women 15-19 years old give birth each year, which is about 11% of all births throughout the worldwide[3]. Ninety-five per cent of these births occur in low- and middleincome countries [4, 5]. The average adolescent birth rate in middle-income countries is more than two times as high as that in high-income countries, with the rate in low-income countries being five times as high. The proportion of births that take place during adolescence is about 2% in China, 18% in Latin America and the Caribbean and more than 50% sub-Saharan Africa. Nearly half of all adolescent births occur in just seven countries: Bangladesh, Brazil, the Democratic Republic of the Congo, Ethiopia, India, Nigeria and the United States[6].

## 1.2 Pregnancy among very young adolescents is a significant problem

In low- and middle-income countries, almost 10% of girls become mothers by age 16 years, with the highest rates in sub-Saharan Africa and south-central and south-eastern Asia. The proprtion of women who become pregnant before age 15 years varies with a great deal even within regions in sub-Saharan Africa, for example, the rate in Rwanda is 0.3% versus 12.2% in Mozambique. The contexts of adolescent pregnancies are not always the same having a child outside marriage is not uncommon in many countries. Latin America, the Caribbean, parts of sub- Saharan Africa and high income countries have higher rates of adolescent pregnancy outside marriage than does Asia[7].

# 1.3 Adolescent pregnancy is dangerous for the mother

Although adolescents aged 10-19 years account for 11% of all births worldwide, they account for 23% of the overall burden of disease (disability- adjusted life years) due to pregnancy and childbirth. Fourteen percent of all unsafe abortions in low- and middle-income countries are among women aged 15-19 years. About 2.5 million adolescents have unsafe abortions every year, and adolescents are more seriously affected by complications than older women[8]. Births to unmarried adolescent mothers are far more likely to be unintended and are more likely to end

in induced abortion. Intimidated sex, reported by 10% of girls who first had sex before age 15 years, contributes to unwanted adolescent pregnancies. Each year, approximately 70,000 adolescent women worldwide die from pregnancy-related causes[9].In Latin America, the risk of maternal death is four times higher among adolescents younger than 16 years than among women in their twenties[7]. Younger mothers are at an increased risk of obstetric fistula, anemia, eclampsia, postpartum hemorrhage, and puerperal endometritis [10-12]. Girls younger than 19 years have a 50% increased risk of stillbirths and neonatal deaths, as well as an increased risk for preterm birth, low birth weight, caesarean delivery and asphyxia [11]. Up to 65% of women with obstetric fistula develop this as adolescents, with terrible consequences for their lives, physically and socially. Adolescent pregnancy is dangerous for the child stillbirths and death in the first week of life are 50% higher among babies born to mothers younger than 20 years than among babies born to mothers 20-29 years old[7]. Deaths during the first month of life are 50-100% more frequent if the mother is an adolescent versus older, and the younger the mother, the higher the risk. The rates of preterm birth, low birth weight and asphyxia are higher among the children of adolescents, all of which increase the chance of death and of future health problems for the baby [13-16].

## 1.4 Situation in Bangladesh

In Bangladesh the total adolescent population comprises of about 22% of the total population and adolescent birth rate is 113/1000 live birth which is one of the highest in the world [17, 18]. Despite substantial progress in reducing maternal mortality in the past two decades, the issue of adolescent (aged 10-19 years) pregnancy is still quite rampant in Bangladesh. Although the legal age of marriage in Bangladesh for girls is 18 years, about 66% of the women get married before that age[19]. This huge proportion of child marriage contributes to the high rates of pregnancies among adolescent girls. Most recent (2014) Bangladesh Demographic & Health Survey (BDHS) data shows that among adolescent girls, about 20% do not receive any antenatal care while 58% of the deliveries take place at home without assistance from skilled attendants. The survey also mentioned that unmet need below 20 is highest 15.7% compared to elder age groups, age at first marriage among 15-19 years group is 54.8%, age of first sexual intercourse among 15-19 year is 55%, one third of the mother among 15-19 has begun childbearing, unmet need is highest among 15-19 years age groups than others (17%). Perinatal mortality 44/1000 LB is quiet high and in numbers it is second highest after the age group 20-29. 64% home delivery still occurred among 15-19 age groups and 42% delivery conducted by medically trained providers among 15-19 years age group[20].

## 1.5 Breast feeding status among adolescent

There are several beneficial effects have been documented for exclusive breast feeding (EBF) around the globe; like: less risk of childhood infections[21-23], reduced postnatal mortality rates[23], decreased sudden infant death syndrome rates[24], lowered probabilities of developing diabetes[24], improved cognitive and motor development[24], among others. Maternal breastfeeding benefits include: lower risk of developing breast and ovarian cancers[21], adequate weight recovery[21] and lactational amenorrhea which could be a natural birth control. The EBF varies around the world among adolescent mother. In Ecuador it is higher than the national average (43% vs 63%)[25]. There are also opposite scenario exist at Ontario for breastfeeding status among young versus older mother (50.2% vs 63.5%)[26]. Breastfeeding practices are not straight forward, it is highly vary with environment and buttress with complex network that consider personal, biological socio-cultural factors[27, 28]. The UK younger mother <20 years age are less likely to breast feed their child than adult as they are less parenting experiences, less education and most of them has come from disadvantageous group[28]. Study showed 13% death could have been prevented if under 5 children had EBF globally [23]. In Bangladesh adolescent mother perceived exclusive breastfeeding includes water and other liquid along breastfeeding upto six months of child age[29] .Currently exclusive breast feeding status in Bangladesh is 65% but no such information is available about adolescent mother[18, 20].

## 1.6 Context of Abortion in Bangladesh

Although the Bangladesh penal code restricts abortion except to save the life of a woman, since 1979 the Government of Bangladesh has allowed Menstrual Regulation (MR) to induce menstruation and thus to return to non-pregnancy either at the time of, or within 8-10 weeks of the due date of menstruation[30]. Accurate data on the incidence of abortion in Bangladesh is not available because of under-reporting and lack of record keeping. However, a survey in 2010 found an estimated 653,000 MR procedures were performed in health facilities nationwide [31]. An additional 647,000 induced abortions were performed in the same year, the majority of which were unsafe [31]. It is estimated that 231,400 women suffered from complications following induced abortion in 2010[31]. Reliable and robust information on abortion among adolescent women are still scarce in Bangladesh.

## 1.7 Rationale

Though a bunch of evidences are available about adverse adolescent pregnant outcome but there are still disagreeing evidences exist, in terms of whether it is for biological nature of the adolescent women or frequent poor socio economic condition or the adolescent have access to inadequate health care[13, 32-35]. All the published articles or reports had considered the

reported age for deciding the adolescent age in developing countries including Bangladesh. These studies were mostly in survey or retrospective design in nature which might not capture the real age of the adolescents. There are evidences that survey data may put forth the social desirability and recall bias which may produce incorrect estimation for age calculation [36-38]. So, there has ample scope to fill out this gap through long standing surveillance longitudinal data where demographic and service information are collected periodically and age is followed from birth. Adolescent pregnancies are closely associated with adverse outcome and this might effect on raring her child which could hindrance the breast feeding status. Developed countries have enough information on breast feeding status on adolescent mothers, but from developing countries, this information is really dearth. In Bangladesh, no reports on breast feeding status from the adolescent mother are available till date. This is important and would be the first instance in Bangladesh that how a cohort of adolescent pregnancy affects the delivery outcome and also how their children comply with the recommended breast feeding advices. The proposed study site has been collecting information on maternal and child health including breast feeding information along with other vital demographic events since 1966, but there is no single publication till dated using Matlab HDSS data which has explored the adolescent pregnancy events that link with their child breast feeding status, abortion and adverse event from pregnancy outcome[39].

## 1.8 Research question

- Does adolescent pregnancy outcomes (abortion, 4 ANC, facility delivery and perinatal death) differ between icddr,b and government service areas under Matlab Health and Demographic Surveillance Site, Bangladesh
- 2. Does the exclusive breast feeding and child survival of adolescent mothers differ between icddr,b and government service areas under Matlab Health and Demographic Surveillance Site, Bangladesh

## 1.9 Conceptual framework

Conceptual framework for Hypothesis 1: Adolescent pregnancy and service delivery outcome

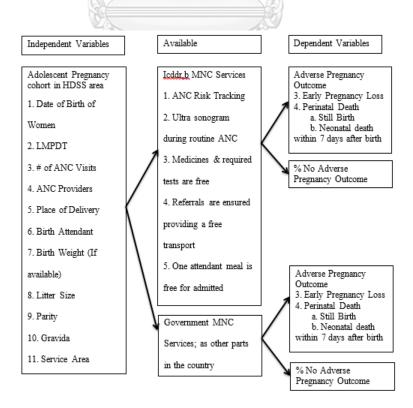


Figure 1: Conceptual framework for hypothesis 1 of the proposed study (x. c)

Conceptual framework of hypothesis 2: Exclusive breastfeeding status adolescent pregnant cohort

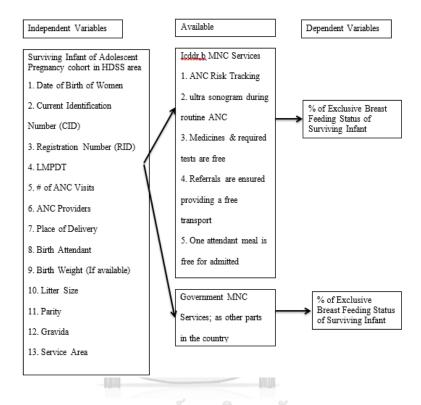


Figure 2: Conceptual framework for hypothesis 2 of the proposed study (x. c)

# CHULALONGKORN UNIVERSITY

## 1.10 Research Objective

## a. General Objective

To determine the differences in trends, burden and risk factors of adverse pregnancy outcome of adolescent mothers and their children breast feeding practices and survival in icddr,b

and government service areas under Matlab Health and Demographic Surveillance Site, Bangladesh.

- b. Specific Objective
- To measure the trends and burden of adolescent pregnancy adverse outcomes
   (abortion, perinatal death) in both icddr,b and government service areas at rural Matlab
   in Bangladesh.
- 2. To measure the trends in healthy behaviors during pregnancy (attending 4 ANC and delivery at facility) among adolescent mothers in both the areas.
- To measure the determinants of adverse pregnancy outcomes among adolescent mothers in two areas of different health service delivery systems.
- 4. To measure the trends of exclusive breastfeeding status at six month among the selected adolescent cohort in both the areas.
- 5. To measure the determinants of exclusive breastfeeding status at six month among the selected adolescent cohort in both the areas.

## 1.11 Research Hypothesis

 The pregnancy outcome of adolescent mothers in icddr,b service area is fairly healthy than it is in the government service area 2. The exclusive breast feeding status among children from adolescent pregnant cohort in icddr,b service area is better than government service area

## 1.12 Operational definition

and seven days after birth.

Adolescent: The women whose age falls below the age of 20 years in the study area.

Abortion: Termination of pregnancy before 28 weeks of gestational age in the study area.

4 ANC: The pregnant women who receive four antenatal care as following interval: 1<sup>st</sup>: at 16 weeks, 2<sup>nd</sup>: 24-28 weeks, 3<sup>rd</sup>: 32 weeks and 4<sup>th</sup>: 36 week.

Perinatal death: It includes still birth and neonatal death within 1<sup>st</sup> seven days after birth. Stillbirth is defined as the birth of a baby showing no signs of life. For international comparisons of perinatal mortality rates only such stillborn infants with a birth weight of 1000 gr. or more are included (from 1989 it is recommended that the lower weight limit should be 500 gr). Sometimes stillborn babies are not weighed, in these cases a gestational age of 28 completed weeks. Still birth has two different entities. Fresh stillbirth: Fresh stillbirth is defined as birth of a dead foetus of at least 28 weeks gestation where intrauterine death occurred during and around delivery [40].

Adverse Outcome: Adverse outcome involves abortion and perinatal death for this particular study.

Live Birth: Live birth means the complete expulsion or extraction from its mother of a product of human conception, irrespective of the duration of pregnancy, that, after such expulsion or extraction, breathes or shows any other evidence of life such as beating of the heart, pulsation of the umbilical cord or definite movement of voluntary muscles, whether or not the umbilical cord has been cut or the placenta is attached.

Normal Vaginal Delivery: Normal vaginal delivery is a completely natural delivery of a baby by the mother without any medical intervention.

Caesarean Section: Cesarean Section delivery is a surgical procedure used to deliver a baby through incisions in the abdomen and uterus. A C-section might be planned ahead of time if pregnant woman develop pregnancy complications or she had a previous C-section and aren't considering a vaginal birth after cesarean. Often, however, the need for a first-time C-section does not become obvious until labor is underway.

Facility Delivery: If the births take place in a government or non-government facilities

Excusive Breast Feeding: If a newborn does not take anything other than mother breast milk till his/her 6 month of age except saline or medicine when prescribed.

## CHAPTER 2

## LITERATURE REVIEW

The term adolescence broadly refers to the period between 10 and 19 years of age[41]. This age range is not fixed. World organizations such the World Health Organizations (WHO) and the United Nations (UN) prescribe different age ranges [42]. The period of adolescence is defined by changes in social roles as well as biological characteristics. In the absence of adequate support, adolescents are likely vulnerable to domination, and poor physical and mental health.

Intimidation to physical and mental well-being unfortunately have long-lasting effects[43].

Recent World Health Organization (WHO) estimate showed that the rate of adolescent pregnancy will grow by the end of 2030, and a major increase in adolescent pregnancy is projected to be in Africa and South-East Asia[44]. Globally adolescent pregnancy has continuously drawing attention to the international society for their enormous numbers and adverse outcome. In recent decades adolescent pregnancy has become an important health issue is a great number of countries

including Bangladesh, both developed and developing[45, 46]. This problem is particularly critical

in south Asian and Sub-Saharan African where the incidence of adolescent pregnancies is the highest, mainly due to lack of effective contraception for adolescent (Fig 2-4). So, this was considered to be a big crisis in developing countries[46, 47]

## 2.1 Global Status of adolescent pregnancy outcome

Adolescent women are the main contributor of the global age pyramid along with their counterpart. In 2030 south Asia will have the 136 million adolescent women and along with pacific it will raise up to 233 million in 2030 (Fig:1) This huge numbers will have experiences of marriage and ultimately it will have ended up to either complete pregnancy or abortion due to high birth rate (Fig:3). About 16 million girls aged 15-19 years give birth annually. 90% of them are in developing countries. The characteristics of young mothers are common across the regions of the world: little education, rural dwelling, middle and low income. (Fig: 2)[48] The different types of maternity care referenced in the literature are defined and described below. [49]

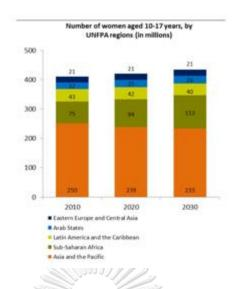


Fig: 1 UNFPA database, using United Nations Population Division, 2010 estimates

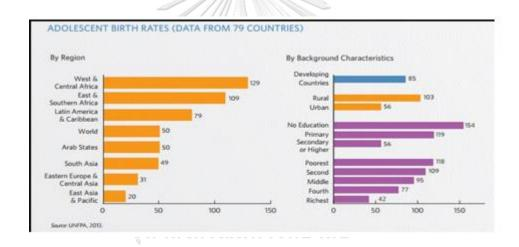


Figure 2: Adolescent birth rate from 79 countries (UNFPA 2013)

Adolescent birth rate is much higher in African and Latin Americans and Caribbean countries. The burden is more within rural areas, women with no education and in poorest quintile.

	Girls, ages 15-19		
Developing Regions	Currently married (%)	Adolescent birth rate	
Arab States	12	50	
Asia and Pacific	15	80	
East Asia and Pacific	5	50	
South Asia	25	88	
Eastern Europe and Central Asia	9	31	
Latin America and Caribbean	12	84	
Sub-Saharan Africa	24	120	
East and Southern Africa	19	112	
West and Central Africa	28	129	
Developing countries	16	85	

Figure 3: Proportion of adolescent girl marriage and birth rates by regions (source:

www.devinfo.org/mdg5b)

The proportion adolescent pregnancy is much higher in African and south Asian countries

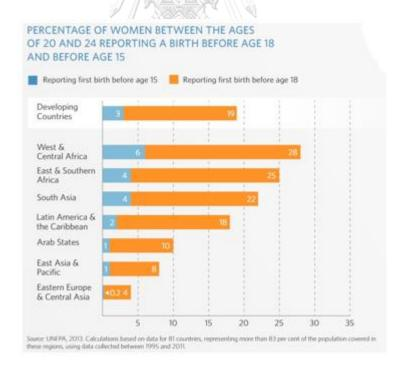


Figure 4: Percentage of 20-24 years women who reported their birth before age 18 and 15[50]

In developing countries, first birth before age 18 is much higher than developed countries and Africa, south & East Asia have high burden of early childbirth periods. Maternal age less than 18 years is an independent risk factor for preterm birth [51], low birth weight (LBW) infants [16], intrauterine growth restriction and stillbirth [51], and neonatal mortality[16]. Modifying the risk and protective factors in young women's daily lives, particularly for those who are socioeconomically disadvantaged, can improve health outcomes[52].

UNFPA 2013. Calculation based on data for 81 countries, representing more than 83 percent of the population covered in this region, using data collected between 1995-2011.

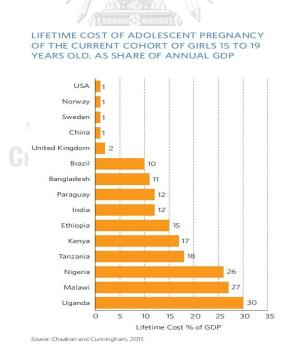


Figure 5: Lifetime cost for adolescent pregnancy as share of annual GDP by countries [53]

Pregnant adolescents are more likely to come from socio-economically disadvantaged backgrounds [54], which is associated with smoking, alcohol and illicit drug use [55], social isolation and mental health issues [56], poor nutrition and inadequate weight gain [57], and psychosocial stressors including low income, unemployment and housing issues [58]. Maternal age less than 18 years is an independent risk factor for preterm birth [51], low birth weight (LBW) infants [32], intrauterine growth restriction and stillbirth [51], and neonatal mortality [32]. Modifying the risk and protective factors in young women's daily lives, particularly for those who are socioeconomically disadvantaged, can improve health outcomes [52]. Young women attend specialist programs more frequently than standard antenatal care; attendance increases the opportunities for health interventions to occur. There is increasing evidence that 'adequate' antenatal care (e.g. minimum five visits) can improve perinatal outcomes [59]. Too-early childbearing also negatively impacts the survival of newborns. Studies have shown rates of newborn death to average about 50% higher to adolescent mothers versus mothers in their 20s (Macro International 2008) (Fig.6).

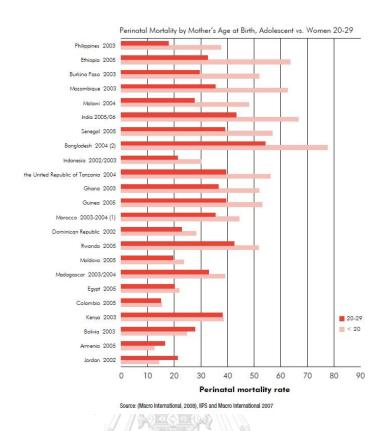


Fig: 6 Perinatal mortality by Mother's at age of birth, Adolescent vs Women 20-29

Recently shahabuddin et al. have published two papers on adolescent women using BDHS data which covered the service accessibility of adolescent women using the existing health system and determinants and trends in health facility deliveries of adolescent women for caesarean section [60, 61]. Both paper used the survey data and which has dilemma of correct age information estimation and assumption. Adolescent are less likely to go for maternal health services comparing with the older 24-29 age women[62]. Maternal health seeking behavior among adolescent pregnant women are complex and multi-factorial[63].

A comprehensive electronic literature search was conducted in the PubMed database, and the Google Scholar since December 2016 to explore the numbers of publications used Matlab HDSS data and reported the adolescent pregnancy outcome and breast feeding status of their children. We performed a preliminary scan of "adolescent", "pregnancy", "adverse outcome", and "perinatal health" to determine if a full search of the Gray literature is necessary. Key search terms were included, Adolescent, Pregnancy, Matlab hospital, Matlab demographic surveillance, Matlab demographic surveillance system, exclusive breast feeding. The language of publication was restricted to the English. We found 143 citations which had have used Matlab HDSS data with on pregnancy and breast feeding. Out of 143, only 9 articles reported on abortion and only one described about adolescent abortion. This study showed the adolescent group (<18 years) are more prevalent to have experienced with abortion than the older group [64]. Elahi et al. analyzed Matlab HDSS data to explore the reduction of maternal mortality and showed mother whose age <19 years are more likely to die than older group but they didn't analyze the other adverse outcome for adolescent [65]. Ronsmans et al. used Matlab HDSS 1975-2002 data and analyzed for stillbirth and early neonatal death for all ages and found the mother who gave birth <20 years age had less stillbirth and more early neonatal rate than the older mother. But didn't measure the perinatal death of the adolescent[66]. Kausiako et al also measured the perinatal death for all age groups and they found <19 years age mother have more perinatal deaths than the older age mother [67]. These studies considered adolescent age differently, which are not comparable at current context. The others studies concentrated on other than adolescent group.

None of the studies analyzed the cohort of adolescent pregnancy and the breastfeeding status of their children at six months.



## CHAPTER 3

## **METHODOLOGY**

## 3.1 Study Design

This study explored information of a retrospective longitudinal cohort of adolescent women who gave birth below 20 years age from Matlab Health and Demographic Surveillance System (HDSS) database.

## 3.2 Study population

The women below 20 years old who gave birth during 2007 to 2015 and their children survived up to their six months of age was considered as study population.

## 3.2.1 Selection of the respondent

## a. Inclusion criteria

- Adolescent women (age less than 20 years) whose pregnancy outcome, eg; abortion, stillbirth, live birth and early neonatal death was available between 2007-2015 from HDSS data base
- The infant of the above cohort whose breast feeding information was available till their six month of age

#### b. Exclusion criteria

- If any adolescent women whose any of the pregnancy outcome was not available during the study period (2007-2015)
- If any child breast feeding information of the above mentioned adolescent cohort was not available during the study period (2007-2015)

## 3.3 Study settings

The study was conducted in one of the rural area of Bangladesh. Matlab being rural Bangladesh is sub district of Chandpur which is located about 55 km southeast of Dhaka. Since 1966 the International Centre for Diarrhoeal Disease Research, Bangladesh (icddr, b) has been collecting vital statistics by community health research workers (CHRWs) through a health and demographic surveillance system (HDSS). The CHRWs are collecting vital demographic like birth, death, migration and health information by visiting each household bi- monthly in their assigned areas and fill out the event registration form. The HDSS area is basically divided into two parts: the icddr, b service area (ISA) and the government service area (GSA) covering the total 70 and 79 villages in each wing respectively. Since the introduction of icddr,b Service programme the service CHRWs are providing additional maternal health care, information on contraception and contraceptives, and immunizations to mothers and children in the Icddr,b SA. However, to get

the better project effect the icddr, b SA is further sub - divided into 4 administrative blocks (A, B, C & D) which are serving a population of about 27,000 through four sub- centres hospitals staffed by midwives and they provide 24/7 delivery care and related services. These sub centres are directly linked with the MCH - FP clinic at Matlab Township, staffed by doctors & nurses to provide the basic obstetric care round the clock[68]. (Fig: 6)

Since 2007, the Maternal, Neonatal and Child Health (MNCH) Project was embedded in the ongoing MCH -FP Project in the Icddr,b SA with an aim to increase facility based delivery. For this purpose, the service area was further strengthen through introducing evidence based maternal & neonatal package starting from identifying pregnancy through urine test to household visit of 6 months after delivery through continuum of care approach. At the community level maternal care is offered by service CHRWs with some preventive care like counseling for pregnancy danger signs, referral and birth planning using a pictorial card and to establish a birth team. Each facility delivery is monitored through partograph under a standard guideline. Some major intervention packages under this project are; four antenatal checks up with ultrasonography, risk group identification and administration of antenatal corticosteroid, active management of third stage of labour with oxytocin. Moreover, in the Matalb hospital every delivery has to follow specific clinical guidelaine prepared by Obstetrical and Gynecological Society of Bangladesh (OGSB) & Lamb Hospital. All the doctors working in this hospital follow this protocol and thus a patient

referred from this hospital for CS other than maternal request is considered to have a valid reason[69].

The HDSS data set comprises health, demographic and social characteristics, at the individual and household level. These data can be linked a wide range of research and clinical information. This array of interrelated information is invaluable in a country that has no nationwide registration systems and scant resources to develop health information systems and monitor trends in the nation's health.

Matlab's observational data provide insight into changing patterns of disease, their links to social and environmental factors, and healthcare-seeking behaviour. Matlab also provides a platform on which interventions can be evaluated in a natural setting and on a significant scale. Findings from Matlab studies have helped to improve the health of the local population, but have also provided evidence to support wider implementation of interventions across Bangladesh.

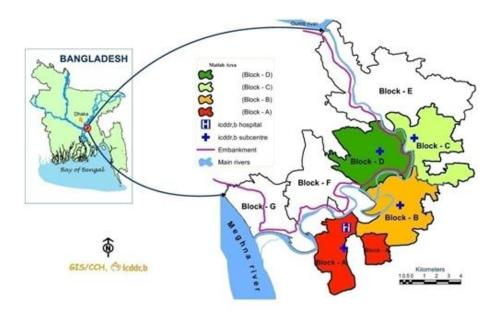


Figure 7: Matlab study area

## 3.4 Data collection in icddr,b areas (ISA)

In the whole study area, the demographic information is being collected since 1966. There are two groups of community Health Research Worker (CHRW): one Surveillance CHRW (#43) and another Service CHRW (#41). Service CHRW collects data through monthly visits to each household. But surveillance CHRW visits each household at two months interval. In intervention area two groups of CHRWs are available but in comparison area only surveillance CHRW works.

The Health and Demographic Surveillance system (HDSS) collects vital events of the population (live birth, still birth, miscarriage, deaths, marriage and dissolution, in and out migration). For this, they use a register book named "Service Record Book (SRB)" and these records are collected

electronically by hand held tablet at field and facilities. In the service area they collect data on reproductive events (menstrual status, pregnancy and outcome status, lactation status, contraceptive use, under five children's Diarrhoea and pneumonia history of last two weeks) as well as immunization status of eligible women and their under-5 children in icddrb service area. Also they record all the services provided to eligible mothers and children; Contraceptives method, oral dehydration salt packets, essential drugs, immunization. They record this information in Service Record book. From 1987 in the intervention area the pictorial card was introduced to help follow up pregnancy & newborn care. The pictorial card is called pictorial because it has drawings depicting a variety of common danger signs during pregnancy like oedema, headache, antepartum and post-partum bleeding, hand prolapse and prolonged labour and health information's on prenatal care, diet during pregnancy and birth preparedness. With this card, the programme collects information and provides services regarding pregnant women and new born. Several numbers of staff are involved in the MCH-FP services in different ways. Like; One Field Research Officer (FRO), Two Field research supervisors (FRS), and two male Health Research Officer (HRO), one Field Research Assistant (FRA) and all HROs supervise field activities of CHRW under each Block. In block A, the numbers of CHRWs are 11, in block B 12, in block C 10 and in block D they are 8. The variation of this distribution is due to work load for each block. CHRWs are the key workers in Matlab research field. Within the icddr,b area (23000) each person

has two unique identification numbers. A permanent registration number (RID) and a current identification (CID). RID helps to trace movements of individuals at different places (indicated by CIDs) and over time. (For example, a female child born in a village is assigned a RID & CID (both are same). In course of time, she has grown up and got married to a person in another village. In this case, she will be assigned another CID, but her RID will remain the same. Her exposures were different at different places at different points in time and both RID and CID help to account for this. It is possible to miss the information of migration if the CID isn't kept in records. icddr,b provides a family visit record (FVR) book for each household. In each FVR all RID and CID is recorded for each member of the household. These records are also updated in two register books. One is the Service record book (SRB) and another is the Record Keeping system (RKS) book. (Now the surveillance CHRWs are capturing this information digitally since 2010). So, each service CHRW needs to carry these electronic gadgets during her field visits. Each CHRW covers 24 households in a month and 410 couples in 18 months. In each visit, they update the field census book and FVR book (Mother- Reproductive, Contraceptive, Child- Morbidity, Immunization, MUAC, TT, Feeding Practice, Vitamin-A), if required, fill-up events form (Birth, Death, Marriage, Divorce, Migration, Internal Movement, Household Split, and Head Change, Collect health data using SRB). In their (CHRWs) visit, if a woman is found in her missing period for - one and half months, then the CHRW perform urine test for pregnancy and gives her a Health Service card and asks the

woman to visit the sub center clinic (each block has one sub-centre clinic) for further care (pregnancy confirmation & ANC). Before handed over the service card to the pregnant women the CHRW fills up the first page of the card (general information with previous obstetrical history). At the sub center, the HRO(midwives) provides all kinds of services (antenatal care and postnatal care, deliveries, keeping of all records, and referral of patients to the Matlab hospital if required). The CHRWs also conducts counseling on pregnancy risk and sends them to the sub-center for further action. HRO are fully qualified nurses or midwives and CHRWs have at least passed class ten. The HRO fill up the rest of the Health Service card in due time (ANC, delivery, postnatal care and interview about knowledge regarding danger signs of pregnancy). If the delivery is conducted by a HRO in the sub-centre, she monitors the labour using the partograph and when the mother is referred to the next higher level hospital women is instructed to carry the card with her in order for labour monitoring to be continued there. If delivery is conducted at home, part of the delivery portions is completed by the CHRW in Pregnancy Record Book which include all ANC coverage and outcome status. After each pregnancy outcome CHRW submits outcome report to FRS in subcentre meeting and FRS compile those reports and send it to FRO at Matlab Office. One final disposition report of follow-up completion is submitted by CHRW at 6 months after the delivery which include infant immunization status. The complete description has been reported elsewhere [39].

#### 3.5 Data collection in Government service area (GSA)

The control area also serves 115,000 populations it is also divided by three blocks (E, F & G). icddr,b has deployed 6 CHRWs for each block (additional one person is responsible to provide back up support), but they are only involve data collection, do not provided any sorts of services. It has also three government Family Welfare Centre (FWCs) where a family welfare visitor (FWV) is posted to serve the MNCH services to the respective population (each FWC usually covers around 30000 populations). They provide ANC, PNC, delivery cares, TT injection and child vaccination and capable of providing post abortion care to the pregnant women and the adolescent girls. They have their accommodation with in the FWC premises and their services are available round the clock. If the pregnancy is complicated and out of their capacity to deal with they refer to the upazila health complex (UHC) which is the nearest higher referral point for each FWC.

Each community health research worker (CHRW) has around 1200 households according to the population covered by each household and they complete the data collection in their catchment area by two months period. In both the areas pregnancies are identified by pregnancy strip test with morning urine sample. Each CHRW collect the following information for mother and her child. (Fig. 7)

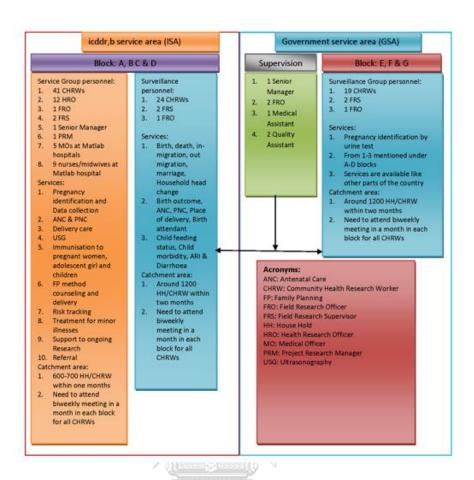


Figure 8: HDSS organization and services

#### Mother information:

# จหาลงกรณ์มหาวิทยาลัย

- 1. 1<sup>st</sup> date of the last menstrual period
- 2. # of ANC
- 3. Provider of ANC service
- 4. Place of delivery
- 5. Birth attendant by
- 6. Mode of delivery

- 7. Birth weight (if available)
- 8. Littre size
- 9. Pregnancy outcome: LB, SB, Abortion (Spontaneous, Induced or MR)
- 10. Baby crying spontaneously or not
- 11. Household distance from nearest facility



# 3.6 Quality of the data

Each month all the CHRWs sit together both in icddr,b and government service area for exchanging information update their registrar book and make query if they had any unanswered question to others or to their supervisors. As each CHRW area are assigned from the beginning of the year, so a yearly work plan to visit the households are prepared and kept with the

supervisors. The supervisors know beforehand where a CHRW is available for a particular day. The routinely provide a sudden visit and check a 2% sample data in monthly basis.

The collected data went through a three tire of supervision. First one by FRS extensively, the next one by FRO a piece of sample and then by a senior manager in a routine monthly meeting with all the supervisors. The collected data are extracted from the tab and checked through an error detecting program developed on oracle program. If any error is found, the information is sent to the respective CHRW with a notification to her supervisor for immediate correction. Then all cleaned data are sent to Dhaka office to store it within the longitudinal data system and checked with set of validation before final store. In this way all the data are linked by year since 1966.

The birth and child form are in place since 1966 with a several updated variables since now. The forms have been tested adequately before finalization and modification done if required any.

The information under each form was checked by demographic and health expert before it went to printing and adequate training were provided to the CHRWs and observed they collect the correct information as mentioned in the training manual. The standard was set to zero error and training was continued till it reaches up to zero errors.

Variables were incorporated in this study:

#### 1. RID of the mother

- 2. CID of the mother
- 3. RID of the child
- 4. Date of birth of the women
- 5. Religion
- 6. Education of the women
- 7. Husband education
- 8. Occupation of women
- 9. Husband occupation
- 10. Are of residence
- 11. Asset index
- 12. Parity
- 13. Gravida



- 14. # of ANC
- 15. Date of ANC
- 16. Place of ANC
- 17. Providers of ANC
- 18. Place of delivery
- 19. Mode of delivery

- 20. Delivery attendant by
- 21. Outcome of pregnancy
- 22. Still birth (if any)
- 23. Date of neonate (if any):
- 24. # Post-natal visit
- 25. Breast feeding status of the child (up to six months)

Data were collected from birth file, child file and socio-demographic file. All the variables of each mother and child were linked through RID and crosschecked was done by CID (Fig 8).



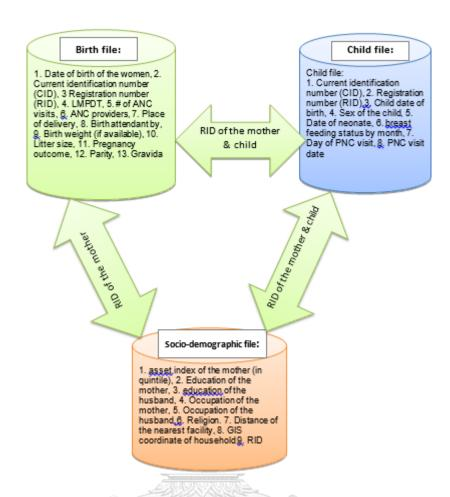


Figure 9: Longitudinal data Architecture of Health and Demographic Surveillance System in Matlab, Bangladesh

### 3.7 Data analysis

Women were categorized under <20 years. Socio-demographic and general characteristics of the group were calculated for two areas and differences were measured through chi-square test for categorical variables and t test for the quantitative variables. The trends of ANC services, delivery by place, providers and mode were measured by two areas. The main outcome was two:

perinatal death and exclusive breastfeeding status. The delivery was considered as who have delivered their babies either by vaginal or C-section and completed neonatal period in different groups was calculated separately for both the areas. The perinatal death outcome was calculated considering stillbirth and neonatal death within first seven days after birth and trends, rate was calculated by areas. The determinants of early termination of pregnancy, normal delivery and adverse pregnancy outcome (perinatal death) were calculated through logistic regression analysis and adjustment was done accordingly. A distance variable was generated from the household GIS coordinator data for each women and was categorized the distance of each women house with nearest facility by <5 km, 5-10 km and over 10 km. For measuring the exclusive breastfeeding status between two areas Kaplan Mayer curve was generated for both areas and determinants were identified through hazards ratios through Cox regression analysis. Data was analyzed using SPSS 22 version analytical software.

Table 1: Analysis summary of objective

Sl.	Specific study objectives	Indicator	Analysis Plan
1	To measure the trend &	_Percentages of	-Frequency distribution/cross
	burden of adolescent	interim pregnancy	tabulation of interim and final
	pregnancy adverse	outcome	pregnancy outcome attended by
	outcome at icddr,b and	(abortion) among	the adolescent pregnant cohort
	government service area	the adolescent	segregated by the service area
		pregnant cohort	and by month
		segregated by the	- Line trend of interim and final
		service area	outcome variables stratified by
		_Percentages of	two areas.
	จุฬาลงก Chui Ai ON	final pregnancy	ลัย RCITV
	OHOLALON	outcome( live	13111
		birth, still birth,	
		early neonatal	
		death)among the	
		adolescent	

		pregnant cohort	
		segregated by the	
		service area	
2	To measure the trend of	_ Percentages of	-The trends of 4+ ANC services,
	healthy behaviors during	4+ANC	delivery by place, providers and
	pregnancy among	attendance and	mode were measured by two
	adolescent pregnant	facility based	areas
	women in both the areas	delivery attended	4
		by the adolescent	
		pregnant cohort	80
		segregated by the	<u>5</u>
	จุฬาลงก Chulalon	service area	ลัย RSITY
3	To measure the	_Percentages of	-Women were extracted out into
	determinants of adverse	adverse pregnancy	<20 years. Socio-demographic
	pregnancy outcome	outcomes	and general characteristics of
	among adolescent	segregated by the	them were calculated for two

	pregnant women in both	independent	areas and differences were
	the areas	variables (age,	measured through chi-square
		gravida, parity,	test for categorical variables and
		religion, SES,	t test for the quantitative
		parent education,	variables
		occupation,	- logistic regression analysis was
		husband	done to determine the
		education, age of	determinants of early
		marriage, age of	termination of pregnancy, normal
		birth, distance of	delivery and adverse pregnancy
		HH to the nearest	outcome
	จุฬาลงก Сиш ALON	health facility) and	ลัย RSITV
	OHOLALON	by the service	10111
		area	
4	To measure the trends of	_median value of	-Kaplan Mayer curve of exclusive
	exclusive breastfeeding	exclusive	breastfeeding status among child
	status at six months	breastfed	cohort segregated by the service

	among the selected	newborn among	area
	adolescent cohort in both	the selected	
	the areas	adolescent cohort	
		in both the areas	
5	To measure the	_Percentages of	-Outcome variable; exclusive
	determinants of exclusive	exclusive	breastfeeding
	breastfeeding status at six	breastfed	-Determinants were identified by
	months among the	newborn	hazards ratios through Cox
	selected adolescent	segregated by the	regression analysis
	cohort children in both	list of	3)
	the areas	independent	<i>9</i> I-
	จุฬาลงก Chulalon	variables in the	ลัย RSITY
		both service areas	

# 3.8 Ethical Consideration

The protocol was submitted to the institutional review committee at icddr,b for ethical clearance. Accessibility of the data was available following icddr,b data policy. The confidentiality

and anonymity of the study participant was strictly maintained. Data were presented in such a way as if any individual person cannot be identified or traced back through the reported presentation of the information.

## 3.9 Internal validity

We have considered all the women below 20 years age who delivered between the periods from 2007 to 2015 and their children survived up to 6 months of age in both the study areas.

## 3.10 Content validity

The questionnaire was organized and variables were chosen by expert consultation

# 3.11 Context validity

The questionnaires were contextualized and tested before finalization with proper field testing with prior training to the data collectors

Table 2 Gantt chart of the study

	1 <sup>st</sup> year											
Study activities	J	F	Μ	А	М	J	Jl	Α	S	0	Ν	D

Protocol development and IRB approval						
Approval of use of data, Data extraction & Data						
cleaning,						
Data organize and Quality control						
Intervention data						
Analysis, report writing & dissemination						

# 3.12 Budget

Protocol title: Trends and determinants of adolescent pregnancy adverse outcome and exclusive

breast feeding status of the adolescent mother in icddr,b and government service area: Analysis

from a nine years retrospective cohort (2007-2015) from Matlab Health and Demographic

Surveillance System in Bangladesh

Principal Investigator name: Dr. Aminur Rahman Shaheen

Organization: Health System and Population Studies Division, icddr,b

Duration: 1.9.2017- 30.8.2018

Total estimated budget for this study is US\$ 10,000

Line Item	Amount in USD
Personnel	3500
Travel	500
Data accessibility cost	5000
Others	1000
Total Cost	10,000



CHAPTER 4

#### **RESULTS**

## a. Adolescent pregnancy and perinatal outcome

There were 4,996 adolescents in the HDSS database, who gave birth (live birth or still birth) between the ages of 10 and 19, between 2007 and 2015 (2857 live births and 35 still births in ISA; 2,066 live births and 38 still births in GSA). Using the total midyear female population of 15-19 age group as the denominators in these two areas during 2007-2015 periods (1,04,426 in the ISA; 1,02,798 in the GSA), the fertility rate was 27 per 1000 adolescent mothers in ISA and 20 per 1000 adolescent mothers in GSA, during the 9 years of study period.

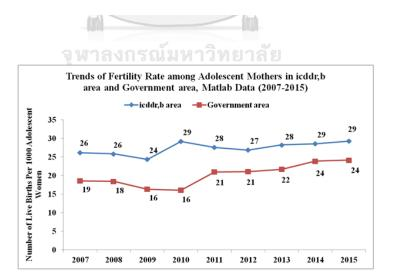


Figure 10: Trends of Adolescent Fertility Rates in icddr,b service area and Government service area, Matlab Data (2007 - 2015)

Throughout the study period, the annual fertility rates per 1000 adolescent mothers were higher in the ISA than in the GSA. The difference was much wider on 2010, when the annual fertility rate per 1000 adolescent mothers was almost double in ISA (29) relative to GSA (16). However, annual fertility rate per 1000 adolescent mothers started to increase in the GSA in 2011 (21) and in 2014 and 2015, the fertility rate in ISA and GSA remained the same (29 in ISA; and 24 in GSA) (Figure 9).

Table 4: Socio-demographic characteristics of adolescent mothers in both icddr,b service area (ISA) and Government service area (GSA)

// /	ALA 27 (5) 33 (A.A. ) \ \ \ \ \ \ \ \ \ \ \ \ \ \ \ \ \ \		
Socio-demographic Variables	ISA (2892)	GSA (2104)	
7 (	() ( ( ( ( ( ( ( ( ( ( ( ( ( ( ( ( ( (		p-value
	n (%)	n (%)	
Age at first birth (mean $\pm$			
จุฬาลงเ	17.93 ± 2.51	17.95 ± 2.43	0.383
SD) CHULALON	gkorn Univers	ITY	
Maternal education			
No education	83 (2.9)	74 (3.5)	
Primary	472 (16.3)	431 (20.5)	<0.001*
Above Primary	2337 (80.8)	1599 (76.0)	
Paternal education			

	<u> </u>	GSA (2104)	1
Socio-demographic Variables	Socio-demographic Variables ISA (2892) GS		
			p-value
	n (%)	n (%)	1
No education	1270 (43.9)	905 (43.0)	
Driman	600 (20.7)	511 (24.3)	0.008*
Primary	600 (20.7)	311 (24.3)	0.006
			_
Above Primary	1022 (35.3)	688 (32.7)	
Religion			
2000			
Islam	2570 (88.9)	1963 (93.3)	
			<0.001*
Hindu	322 (11.1)	141 (6.7)	+
Tillida	322 (11.1)	141 (0.7)	
	A AMANA		
Asset Score			
V (	(Irenes Samuel)		
Lowest	454 (15.7)	324 (15.4)	
	3	1	
Second	545 (18.8)	403 (19.2)	1
	ารณ์มหาวิทยาล	· RI	
Middle	525 (18.2)	417 (19.8)	0.090
GHULALOI	GKORN' UNIVERS	SITY	
Fourth	644 (22.3)	499 (23.7)	-
Fourth	044 (22.3)	499 (23.1)	
Richest	724 (25.0)	461 (21.9)	
Parity			
Nullipara	46 (1.6)	43 (2.0)	
			<0.001*
1	2749 (95.1)	1922 (91.3)	- 10.001
1	Z147 (7J.1)	1722 (71.3)	

Socio-demographic Variables	ISA (2892)	GSA (2104)	
			p-value
	n (%)	n (%)	
2	97 (3.4)	139 (6.6)	

Note: \* indicates that the results are significant at p-value < 0.05

Among the 4,996 adolescent mothers, more than 90% had completed at least primary education or higher in both icddr,b and Government service area which is greater than the percentage of father's primary and higher education level. In both areas, adolescent mothers were predominantly Muslim and most of the adolescent mothers had a parity of 1. The mean age of first birth was 17.93 (SD:2.51) years for ISA and 17.95 (SD:2.43) years for GSA (Table 4).

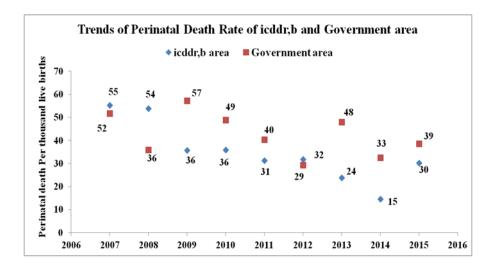


Figure 11: Perinatal death rate between icddr,b area and Government area over years (2007 – 2015) among adolescent mothers

Figure 10 shows the perinatal death per thousand live births in the icddr,b area (blue) and the Government area (red). Dots indicate that perinatal death rates are decreasing more quickly in the icddr,b area relative to the Government area. In 2009 and 2013, the perinatal death rate (2009 = 57 and 2013 = 48) was higher in the GSA relative to the ISA. The lowest perinatal death was recorded in 2014 in the ISA (15). At the end of the study, it is noticed that the perinatal death rate per thousand births was lower (30) in the ISA relative to the GSA (39).

Table 5: Factors associated with perinatal death: results from bivariate analysis

	Perinatal Death (N=4996)	
	Yes (n=187)	
	n (%)	p-value
8	and a	
Service Area		
ລາຊາລາດຮຸດນ້ຳ	เหาวิทยาลัย	
ISA	99 (3.4)	
Chulalongkoi		0.163
GSA	88 (4.2)	
History of ANC visits		
Less than 4 ANC	165 (3.8)	
		0.351
4+ ANC	22 (3.1)	
Mothers age at first birth		
-		

<=17	38 (3.4)	
18	54 (3.6)	0.638
19	95 (4.0)	
Maternal education	I	<u> </u>
No education	11 (7.0)	
Primary	42 (4.7)	0.019*
Above Primary	134 (3.4)	
Paternal education		
No education	89 (4.1)	
Primary	45 (4.1)	0.224
Above Primary	53 (3.1)	
Asset Score GHULALONGKO	RN UNIVERSITY	
Lowest	39 (5.0)	
Second	34 (3.6)	
Middle	40 (4.2)	0.121
Fourth	41 (3.6)	
Richest	33 (2.8)	

Repeated pregnancy		
Multiple	10 (3.2)	0.568
Single	177 (3.8)	

Note: \* indicates that the results are significant at P-value < 0.05

There were a total of 187 perinatal deaths among the 4,996 adolescent mothers. Bivariate findings (Table 5) revealed that there was no significant difference in number of perinatal deaths between the icddr,b area (n=99) and the Government area (n =88). The level of maternal education was found to be the only significant determinant for perinatal deaths. Bivariate findings show that there was no significant difference in perinatal deaths by paternal education, mothers age at first birth, no. of ANC visits, asset score, and repeated pregnancy. To examine the impact of icddr,b area in reducing perinatal deaths, binary logistic regression was used to adjust for the effect of all other variables in Table 6.

Table 6: Factors associated with perinatal death: results from multivariate analysis

	Perinatal Death (N=4996)		
	Adjusted OR	95% CI	
Service Area			
ISA	0.69	0.52 - 0.91	
	9.0		
GSA	Ref		
Distance from nearest facility	0.54	0.40 - 0.72	
History of ANC visits			
Tilstory of Aire visits			
Less than 4 ANC	Ref		
V (P (40000000000000000000000000000000000			
4+ ANC	0.80	0.50 - 1.28	
Mothers age at first birth			
จุฬาลงกรณ์มห	าวิทยาลัย	T	
<=17 CHULALONGKORN	Ref UNIVERSITY		
18	0.68	0.47 - 0.99	
19	0.76	0.55 - 1.04	
Maternal education			
No education	Ref		
Primary	0.22	0.14 - 0.34	

Above Primary	0.19	0.13- 0.28		
Paternal education	Paternal education			
No education	Ref			
Primary	0.73	0.51 - 1.06		
Above Primary	0.71	0.50 - 1.00		
Asset Score				
Lowest	Ref			
Second	0.51	0.33 - 0.78		
Middle	0.65	0.43 – 0.99		
Fourth	0.59	0.38 - 0.89		
Richest	0.46	0.29 - 0.72		
Repeated pregnancy  HULALONGKORN UNIVERSITY				
Multiple	0.69	0.36 - 1.33		
Single	Ref			

The impact of reducing the perinatal deaths among adolescent mothers was measured by adjusting the effect of Area (government area or icddr,b area), Maternal Education, Paternal Education, Asset Score, Distance from the Nearest Facility, Historyof Antenatal Care (ANC) Visits,

Adolescent Mothers' Age at Birth, Repeated Pregnancy during the study period. The odds of perinatal death decreases by 31.0% for adolescent mother residing in icddr,b area (OR: 0.69, CI: 0.52 – 0.91) compared to an adolescent mother residing in government area keeping all the other variables at fixed level. However, ANC visits were not associated with perinatal death. The other strong determinants of perinatal death were maternal education, paternal education, mothers' age at first birth, distance from nearest facility and asset score. Adolescent mothers having primary education (OR: 0.22, Cl: 0.14 - 0.34) and above primary education (OR: 0.19, Cl: 0.13 -0.28) had 78% and 81% lower odds of perinatal mortality respectively than the adolescent mother with completely no education. The odds of perinatal mortality decreased with increases in the mother's age at first birth. Adolescent mothers, who gave birth at age 18 years (OR: 0.68, CI: 0.47 - 0.99) or 19 years (OR: 0.76, CI: 0.55 - 1.04) had lower odds of perinatal mortality relative to adolescent mothers whose age at first birth was 17 or younger. Richest adolescents had 54% (OR: 0.46, CI: 0.29 - 0.72) lower odds of having perinatal death compared to poorest adolescents. Similar trends found for other economic classes compared to poorest. Adolescent mothers residing closer to facilities had a reduced odds of perinatal death (OR: 0.54, CI: 0.40 - 0.72) (Table 6). We also performed sub-group analysis for stillbirths and found that stillbirth was 44% less likely (OR: 0.56, CI: 0.36 – 0.88) to happen in ISA than GSA (data was not shown).

Additionally, a logistic regression model analysis of PNM at the level of individual births/Parity with all independent variables included along with area to reveal the impact of ISA on PNM compared to GSA. But surprisingly found the same result as the findings from previous modelling without considering parity where it is indicated that perinatal mortality rate is lower in ISA compared to GSA. It is also seemed that, mothers who had single and multi-parity had less chance of experiencing perinatal mortality compared adolescent mothers who did not gave birth yet (data not shown).

## b. Adolescent mother and service delivery

Socio-demographic characteristics of adolescent mothers regarding service delivery (4+ antenatal care and facility delivery) in both icddr,b service area (ISA) and Government service area (GSA) was similar as displayed in Table 4 in perinatal result section.

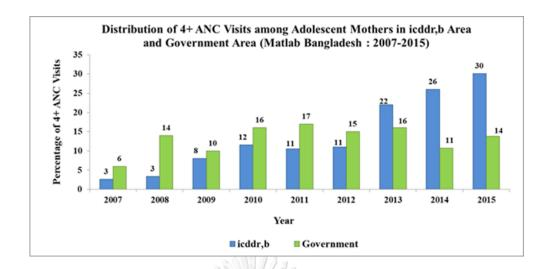


Figure 12: Distribution of 4+ ANC visits in both icddr,b service area and Government service area among adolescent mothers (Matlab Bangladesh: 2007-2015).

Figure 11 shows the distribution of 4+ ANC visits in both ISA & GSA, the rate was higher in GSA till 2012 but started to fall after that the year the 4+ ANC attendance became higher in ISA (22%) than the GSA (16%) on 2013 the gap in service coverage has continued to increase since 2014 onwards.

Table 7: Factors associated with 4+ ANC visits: results from bivariate analysis

	4+ ANC Visits (N=4996)	
	Yes (n =704)	P-value
	n (%)	
Service Area		'

icddr,b Service Area (ISA)	425 (14.7)	0.150
Government Service Area (GSA)	279 (13.3)	0.130
Maternal Education		
No Education	11 (7.0)	
Primary	96 (10.6)	<0.001*
Above Primary	597 (15.2)	
Paternal Education		
No Education	323 (14.9)	
Primary	124 (11.2)	0.006*
Above Primary	257 (15.0)	
Religion	มหาวิทยาลัย	I
Islam CHULALONGKOI	615 (13.6)	0.001*
Hindu	89 (19.2)	
Asset Score		
Lowest	85 (10.9)	
Second	117 (12.3)	<0.001*
Middle	128 (13.6)	
Middle	128 (13.6)	

Fourth	166 (14.5)	
Richest	208 (17.6)	
Repeated Pregnancy		
Yes	45 (14.2)	
		0.956
No	659 (14.1)	

Note: \* indicates that the results are significant at P-value < 0.05

Bivariate findings revealed that maternal education, paternal education, religion, and asset scores were significantly related to 4+ ANC visits. In total 704 adolescent mothers from both ISA and GSA had received 4+ ANC. It was seen that the percentage of mothers from ISA (14.7%) who received 4+ ANC was higher than the mothers from GSA (13.3%). Only 15.2% of adolescent mothers with the above primary education received 4+ ANC from both areas (Table 7).

Table 8 shows the results from multivariate findings on the determinants of 4+ ANC among adolescent mothers. The adjusted model included area of residence (ISA vs. GSA), maternal education, paternal education, religion, asset score, repeated pregnancy and distance from nearest facility.

Table 8: Factors associated with 4+ ANC visits: results from multivariate analysis

	4+ ANC Visits (N=4996)	
	Adjusted OR	95% CI
Service Area	4	
icddr,b Service Area (ISA)	Ref	
Government Service Area (GSA)	0.57	0.49 - 0.66
Maternal Education		
No Education	0.39	0.20 - 0.72
Primary	0.72	0.56 - 0.91
Above Primary	Ref M	
Paternal Education GHULALONGKORN		
No Education	0.49	0.43 - 0.57
Primary	0.48	0.38 - 0.59
Above Primary	Ref	
Religion		
Islam	Ref	

Hindu	0.95	0.73 - 1.22	
Asset Score			
Lowest	0.31	0.24 - 0.40	
Second	0.31	0.25 - 0.39	
Middle	0.33	0.27 - 0.41	
Fourth	0.34	0.28 - 0.40	
Richest	Ref		
Repeated Pregnancy			
Yes	0.71	0.51 – 0.99	
No	Ref		

#### ลหาลงกรณ์มหาวิทยาล**ั**ย

Table 8 also shows that the adjusted odds of 4+ ANC visits among adolescent mothers was significantly 43% lower in GSA (OR= 0.57, 95% CI: 0.49 - 0.66) compared to that of ISA. Adolescent mothers with no education (OR = 0.39, 95% CI: 0.20 - 0.72) and primary education (OR = 0.72, 95% CI: 0.56 - 0.91) were less likely to receive 4+ ANC compared to adolescent mothers having above primary education. Similar trends found for paternal education. People from Hindu communities (OR= 0.95, 95% CI: 0.73 - 1.22) were less likely to receive four or more ANC than Muslims though the results were not significant. Asset scores were also found to be a

significant determinant for receiving 4+ ANC. Poorest adolescent mothers were less likely to receive 4+ ANC (OR = 0.31, 95% CI: 0.24 - 0.40) compared to richest adolescent mothers. Similar behaviours found in adolescent women of other asset score groups compared to the richest group.

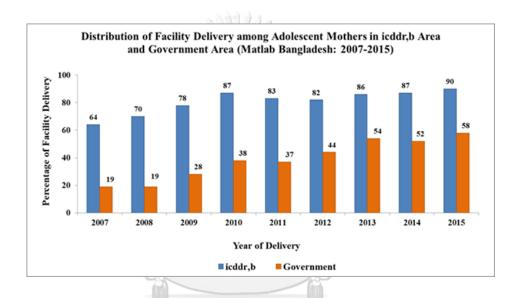


Figure 13: Distribution of Facility Delivery among adolescent mothers in icddr,b service area and Government service area (Matlab Bangladesh: 2007-2015)

Figure 12 shows the distribution of facility deliveries among adolescent mothers in both ISA and GSA. The percentage of adolescent mothers having facility deliveries in the ISA was consistently higher than in the GSA. Facility deliveries among adolescent mothers increased in both ISA and GSA between 2007 and 2015.

Table 9: Factors associated with getting facility delivery: results from bivariate analysis

	E 111 D 11 (11 400.0)	
	Facility Delivery (N=4996)	
	111111111111111111111111111111111111111	
	Yes (n= 3185)	
	g <u></u>	P-value
	n(%)	
Service Area		
icddr,b Service Area (ISA)	2343 (81.0)	
A STATE OF THE PARTY OF THE PAR		<0.001*
Government Service Area (GSA)	842 (40.0)	
Maternal Education		
	บับหาวิทยาลัย	
No education	90 (57.3)	
	ORN UNIVERSITY	
Primary	429 (47.5)	<0.001*
- ,	/	
Above Primary	2666 (67.7)	
7.66.6.1	2000 (0)	
Paternal Education		
No education	1440 (66.2)	
		<0.001*
Primary	592 (53.3)	
ттппагу	372 (33.3)	

Above Primary	1153 (67.4)		
Religion		l	
Islam	2864 (63.2)	0.009*	
Hindu	321 (69.3)		
Asset Score	tida	,	
Lowest	430 (55.3)		
Second	586 (61.8)		
Middle	554 (58.8)	<0.001*	
Fourth	744 (65.1)		
Richest	871 (73.5)		
History of ANC Visits	History of ANC Visits		
Less than 4 <b>CHULALONGKO</b>	2645 (61.6)	<0.001*	
4+	540 (76.7)		
Repeated Pregnancy			
Multiple	189 (59.6)	0.114	
Single	2996 (64.0)		

Note: \* indicates that the results are significant at P-value < 0.05

Bivariate findings in Table 9 demonstrated that 3185 adolescent mothers from both ISA and GSA accessed facility deliveries. Service area, maternal education, paternal education, religion, asset score, and history of ANC visits were found to be significant predictors of facility-based deliveries among adolescent mothers (p-value < 0.05). 81.0% of adolescent mothers in ISA had accessed facility delivery whereas in GSA only 40.0% had accessed for the same. Less than 50% of primary educated adolescent mothers' and roughly 67.7% of adolescent mothers' with higher education received facility delivery. In addition, 53.3% of fathers with primary education and 67.4% of adolescent mothers from both areas who had received 4+ ANC also received facility-based delivery care.

The adjusted odds of receiving facility-based delivery among adolescent mothers was almost 6 times higher in ISA compared to that of GSA (OR = 6.63, 95% CI: 5.85 - 7.52). Poorest adolescent mothers (OR = 0.55, 95% CI: 0.45 - 0.67) were less likely to receive facility deliveries compared to richest. Other asset score groups of adolescent mothers also have shown the same behaviours compared to the richest group in receiving facility delivery. Adolescent mothers who received 4+ ANC during pregnancy were more likely to receive facility delivery service compared to those who did not receive 4+ ANC (OR = 2.04, 95% CI: 1.67 - 2.49) (Table-10).

To visualize the effect of the practice of 4+ ANC visits on receiving facility delivery in ISA and GSA separately we have done two logistic regression analyses using data from ISA and GSA separately. Findings showed (data not shown) that adolescent mothers who received 4+ ANC during pregnancy were more likely to receive facility delivery service compared to those who did not received 4+ ANC in both ISA (OR = 3.33, 95% CI: 2.39 – 4.62) and GSA (OR = 1.96, 95% CI: 1.52 – 2.53).

Table 10: Factors associated with getting facility delivery: results from multivariate analysis

	Facility Delivery (N=4996)		
	Adjusted OR	95% CI	
Service Area			
icddr,b Service Area (ISA)	6.63	5.85- 7.52	
จาชาลงกรกเ้าเห	าวิทยาลัย		
Government Service Area (GSA)	Ref		
Maternal Education			
No education	0.77	0.53 – 1.11	
Primary	0.51	0.43 - 0.61	
Above Primary	Ref		
Paternal Education			

No education	1.05	0.92 – 1.20	
Primary	0.73	0.62 - 0.87	
Above Primary	Ref		
Religion		l	
Islam	Ref		
Hindu	1.13	0.89 - 1.44	
Asset Score			
Lowest	0.55	0.45 – 0.67	
Second	0.71	0.59 – 0.86	
Middle	0.59	0.49 – 0.70	
Fourth จหาลงกรณ์มห	0.75 M	0.64 – 0.88	
Richest GHULALONGKORN	Ref UNIVERSITY		
History of ANC Visits			
Less than 4	Ref		
4+	2.04	1.67 – 2.49	
Repeated Pregnancy			
Multiple	0.90	0.69 - 1.18	

Single	Ref	

# c. Adolescent pregnancy and abortion:

There were 5,715 adolescents (3,329 in ISA; 2,386 in GSA) in the HDSS database, who become pregnant (live birth, stillbirth, miscarriage spontaneous, and miscarriage induced) between the ages of 10 and 19, between 2007 and 2015. Using the total midyear female population of 15-19 age group as the denominators in this two areas during 2007-2015 periods (1,04,426 in the ISA; 1,02,798 in the GSA), the average pregnancy rate was 32 per 1000 adolescent women in ISA and 23 per 1000 adolescent women in GSA, during the 9 years of study period.

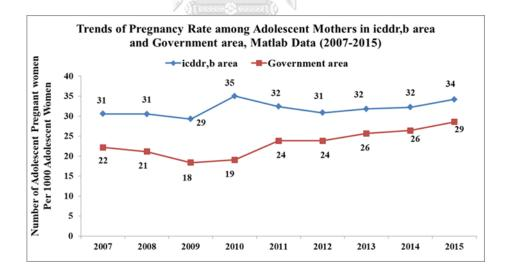


Figure 14: Trends of Adolescent Pregnancy Rates in icddr,b service area (ISA) and Government service area (GSA), Matlab Data (2007 - 2015)

Throughout the study period, the annual pregnancy rates per 1000 adolescent women were higher in the ISA than in the GSA. The difference was much wider on 2010, when the annual pregnancy rate per 1000 adolescent women was almost double in ISA (35) relative to GSA (19). However, annual pregnancy rate per 1000 adolescent women continuously increasing form 2011 till 2105 in GSA (Figure 13).

The Socio-demographic characteristics of adolescent mothers are described in Table 11.

Table 11: Socio-demographic characteristics of adolescent mothers in both icddr,b service area (ISA) and Government service area (GSA)

Socio-demographic Variables	ISA	GSA	P-value
Age at First Birth $(mean \pm SD)$	18.22 ± 0.81	18.24 ± 0.79	0.132
Maternal Education	รณมหาวทย	าลย	
Chulalon	gkorn Univi	ERSITY	
No education	97 (2.9)	86 (3.6)	
Primary	533 (16.0)	477 (20.0)	<0.001*
Above primary	2699 (81.1)	1823 (76.4)	
Paternal Education			
No education	1437 (43.2)	1017 (42.6)	<0.001*

Γ	T	T	T
Socio-demographic Variables	ISA	GSA	P-value
Primary	686 (20.6)	591 (24.8)	
Above primary	1206 (36.2)	778 (32.6)	
Religion			
Islam	2964 (89.0)	2225 (93.3)	-0.001*
Hindu	365 (11.0)	161 (6.7)	<0.001*
Asset Score			1
Lowest	528 (15.9)	367 (15.4)	
Second	636 (19.1)	451 (18.9)	
Middle	610 (18.3)	477 (20.0)	0.219
Fourth	739 (22.2)	557 (23.3)	
Richest	816 (24.5)	534 (22.4)	
Number of Parity			
0	441 (13.3)	284 (11.9)	
1	2790 (83.8)	1959 (82.1)	
2+	98 (2.9)	143 (6.0)	<0.001*
Birth Order	1		

Socio-demographic Variables	ISA	GSA	P-value
1	3108 (93.4)	2208 (92.5)	
2	208 (6.2)	166 (7.0)	0.456
3	13 (0.4)	12 (0.5)	
History of ANC Visits	I		
Less than 4	2904 (87.2)	2107 (88.3)	0.223
	8	*	
4 or more	425 (12.8)	279 (11.7)	

Note: \* indicates that the results are significant at P-value < 0.05

Mean age of adolescent mothers at first birth was around 18 years in both icddr,b service area (ISA) and Government service area (GSA) for this particular study. Amongst 5,715 adolescent mothers, more than 90% had completed at least primary or higher education in both icddr,b and Government service areas whereas the percentage of father's primary and higher education level was around 56% only. In both areas, adolescent mothers are mainly Muslim and more than 80% of the adolescent mothers had a parity of 1. More than 90% of adolescent mothers in both the areas had pregnancy with first birth order. Barely 12% of adolescent mothers had visited for ANC for 4 times or more than 4 times in both areas separately (Table 11).

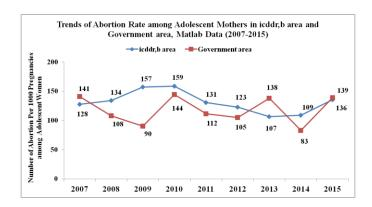


Figure 15: Abortion rate between icddr,b area and Government area over years (2007 – 2015) among adolescent women

In Figure 14, the blue line shows the number of abortion per thousand adolescent women in the icddr,b area where the red line indicates the Government area. It is appeared from the figure that abortion rates were higher in the icddr,b area relative to the Government area from 2008 to 2012. From 2010 to 2012 there were a decrease in abortion rates in Government areas but in icddr,b areas it continuous till 2013. After 2013, there was a huge downward pick in this rate for Government areas. In 2015, the rate was almost converged in both areas.

Table 12: Factors associated with abortion: results from bivariate analysis

Abortion (N=5715)	
Yes (N=719)	
	P-value
n%	

Service Area		
icddr,b	437 (13.1)	0.141
Government	282 (11.8)	012.12
Maternal Education		
No education	26 (14.2)	
Primary	107 (10.6)	0.098
Above primary	586 (13.0)	
Paternal Education		
No education	279 (11.4)	
Primary	166 (13.0)	0.045*
Above primary	274 (13.8)	
Mothers Age at First Birth	GKORN UNIVERSITY	<u> </u>
<=17	224 (16.6)	
18	208 (12.3)	<0.001*
19	287 (10.8)	
Religion		
Islam	656 (12.6)	0.661

Hindu	63 (12.0)	
Asset Score		
Lowest	117 (13.1)	
Second	139 (12.8)	
Middle	145 (13.3)	0.795
Fourth	153 (11.8)	
Richest	165 (12.2)	
Birth Order		
1	661 (12.4)	
2	52 (13.9)	0.160
3 จหาลงกรณ์ม	6 (24.0) (m)	

Note: \* indicates that the results are significant at P-value < 0.05

Table 12 shows the results from bivariate analysis to identify the determinants associated with abortion and multivariate analysis using binary logistic regression to examine the impact of icddr,b area (ISA) in decreasing the abortion rate among adolescent mothers by adjusting the effects of other variables namely Area, Maternal Education, Paternal Education, Mothers age at first birth, Religion, Asset Score, Birth Order.

Paternal education and mothers' age at first birth were found to be significantly related to abortion as per bivariate findings. In total 719 adolescent mothers from both ISA and GSA had experienced the incidence of abortion. It was seen that percentage of mothers from ISA (13.1%) who experienced abortion was slightly higher than the mothers from GSA (11.8%). Only 23.6% of adolescent mothers with primary and above primary education had been gone through the incidence of abortion in both areas. With the increase of adolescent's age, the incident of abortion also seemed to be decreasing significantly.

Table 13: Factors associated with abortion: results from multivariate analysis

J / / CHEANA		
	Abortion (N=5715)	
	Adjusted OR	95% CI
3		
Service Area		
2,322,252,111	าวิทยาลัย	
icddr,b	0.82	0.71 - 0.95
Chulalongkorn	University	
Government	Ref	
Maternal Education	l	
No education	0.87	0.56 - 1.34
Primary	0.56	0.45 - 0.71
Above primary	Ref	

Paternal Education					
Taternat Education					
No education	0.55	0.47 - 0.64			
Primary	0.63	0.52 - 0.77			
Above primary	Ref				
Mothers Age at First Birth					
<=17	Ref				
18	0.48	0.39 - 0.58			
19	0.41	0.34 - 0.48			
Religion					
Islam	Ref				
Hindu	0.81 M	0.61 - 1.08			
Asset Score GHULALONGKORN	University	1			
Lowest	Ref				
Second	0.47	0.38 - 0.58			
Middle	0.48	0.39 - 0.59			
Fourth	0.40	0.33 - 0.49			
Richest	0.39	0.32 - 0.48			

Birth Order		
1	Ref	
2	1.13	0.83 - 1.54
3	1.93	0.75 – 5.00

Table 13 also shows that the incidence of abortion among adolescent mothers was significantly 18% lower in ISA (OR= 0.82, 95% CI: 0.71-0.95) compared to that of GSA. Adolescent women having primary education (OR= 0.56, 95% CI: 0.45 - 0.71) were less likely to experience the incidence of abortion relative to the adolescent women who have above primary education. The incidence of abortion was found to be significantly decreased among adolescents whose husbands' have completed primary level education compared to those whose husbands have completed above primary level education. With the increase of adolescents' age at first birth, the possibility of experiencing abortion decreased in both areas. Adolescent women of age 18 years (OR= 0.48, 95% CI: 0.39 - 0.58) and 19 years (OR= 0.41, 95% CI: 0.34 - 0.48) had lower chance of facing the occurrence of abortion compared to adolescents whose age was less than or equal to 17 years. Asset Score was also found to be a significant determinant for experiencing the occurrence of miscarriage spontaneous. Richest adolescent women were less likely to experience the incidence of abortion (OR = 0.39, 95% CI: 0.32 - 0.48) compared to poorest adolescent women. Similar findings were observed for other economic classes based on asset score. The possibility of having abortion was found to be higher among adolescent women who had birth order 2 (OR = 1.13, 95% CI: 0.83 - 1.54) and 3 (OR = 1.93, 95% CI: 0.75 - 5.00) compared to those who have birth order 1; though the results were not significant for this particular study.

There were 719 abortion cases during 15 years of study period. Abortion (both spontaneous and induced) is overall higher in ISA area (13.1%) than GSA (11.8%). We found induced abortion is more likely to happen in GSA than ISA. We have performed logistic regression analysis adjusted with parity, year of termination, religion, distance from facility, asset score and found GSA is 1.7 times than ISA to like to have an induced abortion (OR: 1.67, CI: 1.21-2.33) (data was not shown).

# d. Adolescent mother and exclusive breastfeeding

There were 2,947 cases of adolescents mothers who breastfed their children in the HDSS database for the years 2007 to 2015. Using the live births as the denominator in these two areas during 2007-2015 periods, the percentage of adolescent mothers practicing exclusive breastfeeding was 43 in ISA and 46 in GSA in 2007. Throughout the study period, the percentage of adolescent mothers practicing exclusive breast feeding was lower for icddr,b compared to government area, except the year 2010. The difference was little wider in 2013 compared to other years where the percentage of adolescent mothers practicing exclusive breastfeeding was

42 in icddr,b area and 54 in government area. In 2015, the percentages are almost same both in icddr,b and government areas (Figure 15).

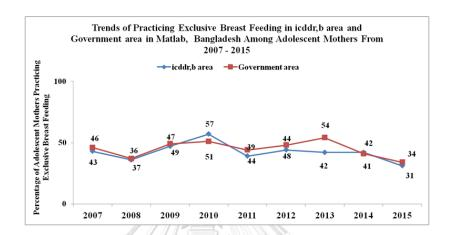


Figure 16: Trends of practicing exclusive breastfeeding in icddr,b and government service area,

Matlab data (2007-2015)

Amongst 2,947 adolescent mothers practicing exclusive breastfeeding in both icddr,b service area **CHULALONGKORN UNIVERSITY**(ISA) and Government service area (GSA), the distribution of categories of mothers age at first birth across ISA and GSA was found to be nearly even. More than 95% had completed at least primary education or higher in both ISA and GSA. Around 55% of husbands of adolescent mothers had completed the same. Percentage of male children was found to be higher in both areas compared to female children. In both areas, adolescent mothers were predominantly Muslim and most of the adolescent mothers had a parity of 1. More than 70 % deliveries were normal in

both areas. Facility deliveries were double in the icddr,b service area (ISA) relative to the government service area (GSA). Approximately, 14% adolescent's mothers had taken 4+ ANC in both areas (Table 14).

		<u> </u>	1 1
Table 14: Socio-demographic	ISA (1711)	GSA (1236)	
	5400		
characteristics of adolescent	11/1/20	- \	-
characteristics of adolescent		,	
No. of the last of		> 220	
mothers practicing exclusive	in a		
land and familiar in lands in table			
breast feeding in both icddr,b			p-value
	n (%)	n (%)	
service area (ISA) and		A	
The state of the s	(((( <b>(</b> (()))))		
Government service area (GSA)			
S	V 11		
Socio-demographic Variables			
Socio dell'iographie variables		-1/131-	
21520105	การเหาวิท	Ingel	
Mothers age at first birth			
CHULALONG		VERSITY	
<=17	379 (22.2%)	266 (21.5%)	
<=11	319 (22.2%)	200 (21.5%)	
18	488 (28.5%)	387 (31.3%)	0.259
			-
19	844 (49.3%)	583 (47.2%)	
Child sex	1	I	1
Male	870 (50.8%)	624 (50.5%)	0.846
	870 (50.8%)	624 (50.5%)	0.846

Table 14: Socio-demographic	ISA (1711)	GSA (1236)	
characteristics of adolescent			
mothers practicing exclusive			
breast feeding in both icddr,b	(01)	(0/)	p-value
service area (ISA) and	n (%)	n (%)	
Government service area (GSA)		-	
Socio-demographic Variables			
Female	841 (49.2%)	612 (49.5%)	
Maternal education			
No education	31 (1.8%)	28 (2.3%)	
Primary	262 (15.3%)	223 (18.0%)	0.087
Above Primary	1418 (82.9%)	985 (79.7%)	
Paternal education			
No education	770 (45.0%)	541 (43.8%)	
Primary	331 (19.3%)	289 (23.4%)	0.024*
Above Primary	610 (35.7%)	406 (32.8%)	
Religion			

		1	,
Table 14: Socio-demographic	ISA (1711)	GSA (1236)	
characteristics of adolescent			
mothers practicing exclusive			
, ,			
breast feeding in both icddr,b			p-value
	n (%)	n (%)	
service area (ISA) and			
S	1111111111	-	
Government service area (GSA)	1000 31/1/2	`	
	9	>	
Socio-demographic Variables	In Marie		
Islam	1533 (89.6%)	1171 (94.7%)	
			<0.001*
Hindu	178 (10.4%)	65 (5.3%)	
		40.011	
VIE S			
Asset Score	THE STATE OF THE S		
Lowest	258 (15.1%)	182 (14.7%)	
Lowest	250 (15.170)	102 (11.170)	
วหาลงกร	ณ์มหาวิทย	<u> </u>	
Second	318 (18.6%)	227 (18.4%)	
GHULALONG	KORN UNIV	ERSITY	
Middle	302 (17.7%)	233 (18.9%)	0.897
Middle	302 (11.170)	255 (10.770)	0.071
Fourth	414 (24.2%)	305 (24.7%)	
Richest	419 (24.5%)	289 (23.4%)	
THETICSE	+17 (Z4.J70)	207 (2J.470)	
Number of Parity			
1	1650 (96.4%)	1169 (94.6%)	0.015*
_	1000 (70.470)	1107 (74.070)	0.015

Table 14: Socio-demographic	ISA (1711)	GSA (1236)	
characteristics of adolescent			
mothers practicing exclusive			
breast feeding in both icddr,b			p-value
service area (ISA) and	n (%)	n (%)	
Government service area (GSA)	MIII		
Socio-demographic Variables			
2+	61 (3.6%)	67 (5.4%)	
Place of delivery			
Home	329 (19.2%)	730 (59.1%)	<0.001*
Facility Delivery	1382 (80.8%)	506 (40.9%)	
<u>จุฬาลงกร</u>	เณ่มหาวิทย	ยาลัย	
Mode of delivery		/ERSITY	
CS	474 (27.7%)	313 (25.3%)	0.15
Normal	1237 (72.3%)	923 (74.7%)	0.13
History of 4+ ANC			
Less than 4 visits	1465 (85.6%)	1070 (86.6%)	0.464
4 or more visits	246 (14.4%)	166 (13.4%)	
L	I.	l .	

Note: \* indicates that the results are significant at P-value < 0.05

A significant difference between ISA and GSA (log rank test < 0.0222) was found in terms of the time of exclusive breast feeding practice. The Kaplan-Meier graph showing that the survival probabilities for exclusive breast feeding practice among adolescent mothers from GSA were significantly higher compared to them of ISA (Figure 16).

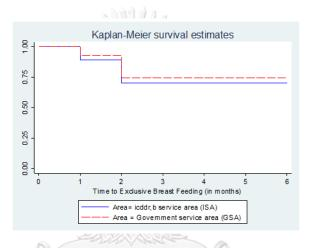


Figure 17: Cumulative survival probability of exclusive breast feeding practice in icddr,b service

area (ISA) and government service area (GSA) (log rank test <0.0222)

# CHULALONGKORN UNIVERSITY

The determinants associated with the event of exclusive breastfeeding in ISA and GSA and the findings from multivariate analysis using Cox Proportional Hazard Model are exhibited in Table 15 and Table 16 respectively.

Table 15: Bivariate Findings for predictors of EBF duration

Exclusive breastfeeding during status (N=2947)					
	Event (n=824)	Censored	p-value		
	(n%)	(n=2123) (n%)	'		
Area	200				
Control	317 (25.6%)	919 (74.4%)	0.017*		
Intervention	507 (29.6%)	1204 (70.4%)			
Child sex	Child sex				
Male GHULALON	417 (27.9%)	1077 (72.1%)	0.952		
Female	407 (28.0%)	1046 (72.0%)			
Mothers age at first birth					
<=17	169 (26.2%)	476 (73.8%)			
18	253 (28.9%)	622 (71.1%)	0.492		
19	402 (28.2%)	1025 (71.8%)			

Maternal education				
	(	(-, -, -, -, -, -, -, -, -, -, -, -, -, -		
No education	17 (28.8%)	42 (71.2%)		
Primary	142 (29.3%)	343 (70.7%)	0.764	
Secondary and higher	665 (27.7%)	1738 (72.3%)		
Paternal education				
	- E 1 1 1 1 1 1 1			
No education	336 (25.6%)	975 (74.4%)		
Primary	200 (32.3%)	420 (67.7%)	0.010*	
Secondary and higher	288 (28.3%)	728 (71.7%)		
Religion				
Islam	744 (27.5%)	1960 (72.5%)		
istairi	144 (21.570)	1900 (12.570)		
		- 351	0.072	
Hindu	80 (32.9%)	163 (67.1%)	0.072	
Hindu Asset Score	80 (32.9%)	163 (67.1%)	0.072	
จุฬาลง	80 (32.9%)	163 (67.1%)	0.072	
จุฬาลง	80 (32.9%)  AGENTAL ON GROUND 136 (30.9%)	163 (67.1%)  WERSHY  304 (69.1%)	0.072	
Asset Score <b>GHULALO</b>	มกรณ์มหาวิท DNGKORN UN	ยาลัย IVERSITY	0.072	
Asset Score CHULALO Lowest	ngkorn Un 136 (30.9%)	IVERSITY  304 (69.1%)	0.072	
Asset Score CHULALO Lowest Second	136 (30.9%)  168 (30.8%)	304 (69.1%) 377 (69.2%)		

Place of delivery			
Home	288 (27.2%)	771 (72.8%)	0.488
Facility Delivery	536 (28.4%)	1352 (71.6%)	
Mode of delivery			
CS	214 (27.2%)	573 (72.8%)	0.575
Normal	610 (28.2%)	1550 (71.8%)	
History of 4+ ANC			
No	705 (27.8%)	1830 (72.2%)	0.653
Yes	119 (28.9%)	293 (71.1%)	
Repeated pregnancy			
Multiple	11 (27.5%)	29 (72.5%)	0.948
Single <b>GHULALON</b>	813 (28.0%)	2094 (72.0%)	

Note: \* indicates that the results are significant at P-value < 0.05

Bivariate findings demonstrated that there were 824 cases of exclusive breast feeding practice among adolescent mothers from both ISA and GSA. Only Service Area and Paternal Education were found to have significant relation with exclusive breastfeeding among adolescent mothers (p-value < 0.05). 29.6% of adolescent mothers in ISA experienced the case of exclusive

breastfeeding whereas in GSA the percentage is 25.6. Less than 30% of male and female children experienced the same. The distribution of categories of other covariates was found to be almost even (Table 15).

The exclusive breastfeeding among adolescent mothers is measured by adjusting the effect of Area (government area or icddr,b area), Maternal Education, Paternal Education, Asset Score, Religion, Delivery Place, Mode of Delivery, Number of Antenatal Care (ANC) Visits, Adolescent Mothers' Age at Birth, Sex of Children, Repeated Pregnancy during the study period (Table 16). The incidence of exclusive breast feeding is 15% lower for an adolescent mother residing in government area (HR: 0.85, 95% Cl: 0.72 – 0.99) compared to an adolescent mother residing in icddr,b area keeping all the other variables at fixed level. This result is reverse to the findings from Kaplan-Meier survival estimates (Figure 16) where the survival probabilities for exclusive breastfeeding practice among adolescent mothers from ISA were significantly lower compared to them of GSA.

Table 16: Multivariate Cox	Exclusive breastfeeding during status (N=2947)	
regression model for	Adjusted Hazard Ratio	95% CI
predictors of exclusive	(HR)	

	1		
breastfeeding duration			
Area	L		
Control	0.85	0.72 - 0.99	
Intervention	Ref		
Child sex			
Male	1.00	0.88 - 1.15	
Female	Ref		
Mothers age at first birth			
<=17	0.93	0.78 - 1.12	
18	1.05	0.89 - 1.23	
19	Ref	el	
Maternal education	NGKORN UNIVERS	SITY	
No education	1.02	0.63 - 1.66	
Primary	1.03	0.84 - 1.24	
Secondary and higher	Ref		
Paternal education			
No education	0.89	0.76 - 1.05	
	1		

Primary	1.11	0.91 - 1.34	
Secondary and higher	Ref		
Religion			
Islam	Ref		
Hindu	1.15	0.91 - 1.45	
Asset Score	8		
Lowest	Ref		
Second	1.02	0.81 - 1.28	
Middle	0.89	0.70 - 1.13	
Fourth	0.94	0.75 - 1.18	
Richest	0.84	0.67 - 1.07	
Place of delivery			
Home	0.98	0.82 - 1.17	
Facility Delivery	Ref		
Mode of delivery			
CS	0.94	0.79 - 1.12	
Normal	Ref		

History of 4+ ANC			
No	Ref		
Yes	1.03	0.84 - 1.25	
Repeated pregnancy			
Multiple	1.03	0.56 - 1.89	
Single	Ref		
1600			

There was no statistically significant difference between male and female children's in terms of exclusive breastfeeding (HR = 1.00, 95% Cl: 0.88 – 1.15). Similarly, there is no statistically significant difference between adolescent mothers who have taken less than 4+ ANC and who have taken 4+ ANC (HR = 1.03, 95% Cl: 0.84 – 1.25) in provisions of exclusive breast feeding.

Analogous to that, Maternal Education, Paternal Education, Asset Score, Religion, Adolescent Mothers' Age at Birth, Delivery place, and Mode of delivery have no statistically significant difference among their categories in terms of exclusive breast feeding.

### CHAPTER 5

Discussion

# i. Perinatal birth outcome among pregnant adolescent

The fertility rate among adolescent mothers in our study population for the last nine years ranged between 20 and 27 per 1000 adolescent women. The rate was lower than the national and global rates. The most recent national demographic and health survey data from Bangladesh has reported the adolescent fertility rate as 113 per 1,000 adolescent women in 2014 [31], however the World Bank stated a different lower number, 84 per 1,000 adolescent women in 2016 [70]. Similarly, the global data suggest that the rate was 47 births per 1000 women in 2015[32]. National or global level reporting of adolescent pregnancies often relies on survey data which is subject to recall bias, and might contribute to the different estimates [36-38]. The observed variances in adolescent fertility rates may be a result of the calculation of maternal age from date of birth recorded in a well-defined population by HDSS longitudinally.

However, the trend analysis shows that the adolescent fertility rate was on an upward trend in both the study locations. Starting from 26 and 19 respectively per 1000 adolescent women in icddr,b service area (ISA) and Government service area (GSA), the fertility rate has reached 29 in ISA and 24 in GSA per 1000 adolescent women at the end of 2015. While much improvement has been achieved in reducing the total fertility rate in Bangladesh, fertility rates among adolescents have declined at a slower pace [71]. According to earlier studies, the overall pregnancy rate was much lower in the ISA relative to the GSA from the effect of MNCH project intervention [35]. However, there is no real difference, between in GSA, in the adolescent pregnancies for decades. These findings indicate that on-going health related interventions are not sufficient to reduce adolescent pregnancy rates. In order to reduce the prevalence of adolescent pregnancies, health interventions must be coupled with comprehensive societal support for delaying the age of marriage and improving education among adolescent age groups. These efforts must be coupled with the introduction and implementation of policies targeting sexual and reproductive health rights for adolescents, and improving contraceptive access and use among this age group[72]. In contrast to fertility rates, perinatal death rates were found to be lower in ISA, relative to GSA; the perinatal death rate per 1000 live births in GSA was higher than the ISA for the entire study period. In icddr,b area the perinatal death is 31% less than government service area. The reported low perinatal death rate in the ISA may be a result of the MNCH project interventions,

as the difference in stillbirth rates is the main cause for lower levels of perinatal death in the ISA. This project particularly worked to improve maternal health, irrespective of maternal age. Similar to our study, another study done to evaluate the impact of the MNCH project intervention has proved that residing in ISA is a strong determinant of reduced perinatal mortality [73] The age of an adolescent mother at first birth was a significant predictor for perinatal death in our study that supports other studies [13, 74]. This study found that facility proximity reduced the occurrence of perinatal death among adolescent mothers, which is similar to other earlier studies [75-77]. Our study documented the richer the adolescent mother, lower the chance of perinatal death incident which is similar to other studies [78-80]. Probably poor family get more difficulties in timely accessing quality services. Adolescent mothers having primary and above primary education had lower chance of perinatal mortality compared to the adolescent mother with no education which is consistent with findings of other studies [81, 82]. Probably, the educated mother do not miss the chances of seeking perinatal care which is a core of continuum care that might help to avoid perinatal death compare to less educated [82]. Stillbirth death was also found to be lower among adolescent mothers of icddr,b area relative to Government area which are also similar to other global findings. This could be the effect of intensive MNCH services at icddr,b area compare with government area [73].

In addition, adolescent mother who did not gave birth yet is found to have more chance of experiencing perinatal mortality compared to mothers who had single and multi-parity which is similar to other study findings[52]. Thus increased surveillance in nulliparous adolescents is a special requirement to get better neonatal outcomes.

# ii. 4 ANC and facility delivery among adolescent pregnancy

This study documented that the uptake of 4+ ANC visits and facility-based deliveries were higher among adolescent mothers residing in the icddr,b area relative to the government area. The inbuilt nature of the MNCH service delivery in the icddr,b area could be a factor contributing to this [83]. Receiving 4+ ANC visits during pregnancy is an important predictor of adolescent mothers delivering their babies in facilities for both areas; however, the association between 4+ ANC visits and receiving facility delivery were stronger in ISA than GSA in this study.

Four or more ANC visit found to be more likely to happen in ISA than GSA. This rate is much higher than other reported studies [84]. Probably quality of ANC services Improving knowledge of pregnancy danger signs, recognition and referral these three factors compel to increasing 4 ANC care and facility delivery in the ISA compare to GSA, this was observed in Matlab MNCH study [83]. For this study, adolescent mothers who practice 4+ ANC uptake during pregnancy are more likely to receive facility delivery service which is similar to other developing countries [85]. ISA is

providing more evidence based services than GSA. The list of ISA services can be found in the Matlab MNCH study[83]

Low performances of GSA compare to ISA could be the community skilled birth attendant (CSBA) programme initiated in Bangladesh during 2003 to train the Female Health Assistant (FHA) from DGHS and Family Welfare Assistant (FWA) from DGFP for six months for safe delivery, mostly home delivery which causes detract their day to day routine home visits for organizing MNCH services[86]. This was also reported increasing the number of CSBA and also decreasing the household visit by FWA and FHA in BDHS 2016[84]. However, this was not case in ISA. So, lack of contact and communication of the GSA filed workers rather busy with home delivery might reduce the performances for ANC and delivery care in GSA. Coverage of 4 ANC is quite low than national coverage[87].

Significant determinants of receiving facility delivery in both ISA and GSA were maternal education, paternal education, asset score, religion, number of ANC visits and distance from nearest facility. However, the percentage of receiving facility-based delivery was higher among ISA compared to GSA even when controlling for these factors. This suggests that icddr,b interventions in the ISA have contributed to improved adolescent maternal health behavior.

As per earlier studies, educated mothers are more likely to take advantage of public health care services, seek high-quality services and have greater ability to use health care inputs that offer

improved care than women with no education [88, 89]. Findings revealed an important impact of maternal education on the practice of healthy behaviours among adolescent mothers for this study. However, this study suggests that adolescent mothers, whose husbands had higher educational levels, were more likely to receive maternal health services than others were. These findings are similar to other studies [90, 91].

For this study, the Hindu community was less likely to visit 4+ ANC and but more likely to receive facility delivery than Muslim community, though the result was insignificant (which might be a result of sampling fluctuation). These findings are inconsistent with that of an earlier study, which highlighted that Hindu and Muslim women are similar in availing of delivery care [92]. The findings revealed inequities in receiving 4+ ANC and facility delivery by socioeconomic strata in Matlab Bangladesh. The economic barriers to maternal health care are still a key determinant to accessing the services in the study area. Richest people were more likely to receive 4+ ANC visits as well as facility delivery than poor in both areas which are a common scenario across different countries of the developing world [93, 94]. This finding suggests financial barriers may influence health service utilization for adolescent mothers to achieve universal health coverage in the context of Bangladesh [95].

#### iii. Adolescent and abortion

Abortion data in developing country including Bangladesh is low quality and incomplete. Most of the studies reported abortion information is with recall and social bias. Most of the data reported abortion information from different surveys that has limitation for reporting respondent age and abortion information. Our study has reported surveillance data that has 60 years long duration and every birth is recorded from the beginning. This study found abortion rate is around 11%-13% that is similar to country rate. The uniqueness of this study is reporting abortion rate for adolescent population for the first time in the Bangladesh. We found the abortion rate is lower in GSA but occurrence of induced abortion is more likely in GSA than ISA. This could be accessibility of abortion services in GSA is difficult than ISA. The ISA and GSA both area provide free MNCH services but GSA providers probably put extra charges for induced abortion, so women are likely to go to the untrained providers for their easy accessibility and less cost which nearly impossible in ISA. Therefore, reported age and abortion information are robust and well known at global level. Our study found abortion rate is little higher in ISA than GSA, it is just reversed study conducted in that area 10 years earlier[64] but induced abortion rate in GSA area is higher like reported earlier study[64] that means that the situation for induce abortion didn't change for last decade. It demands in depth exploration of abortion services in GSA area. The important determinants of adolescent abortion is parents education below primary, low

economic condition and younger age which are similar with other findings [64, 96] but different with African context[97]

## iv. Adolescent mother and exclusive breastfeeding

Our study documented exclusive breast feeding rate is around 30% which is far below the national average rate among all ages women (65%) but this study measured breast feeding within last 24 history which is different from our study, our study asked breastfeeding information two months interval after birth to six month of the child[98]. Another study documented that adolescent women child exclusive breastfeeding is 43%[99, 100] which is much higher than our study. Breastfeeding has many longer term health benefits for both the mother and infant such as reducing the risk of overweight and obesity in adolescence [101]. Though many factors are related to exclusive breastfeeding practice among adolescent mothers worldwide but the findings of this study indicated that the key factor contributing to breastfeeding practice is service area. probably of having MNCH-FP program in icddr,b area, practice of EBF was found to be higher in icddr,b service area. This indicates the strength of much stronger service delivery, knowledge sharing in terms of infants feeding. For our study, no difference was found between categories of other covariates such as maternal education, paternal education, religion, repeated pregnancy, delivery place, mode of delivery, sex of the child, age of mothers at birth etc. These findings differ from study finding across different countries of the world [102]. A further understanding of the determinants of EBF practice among adolescent mothers is necessary in these areas to develop policies that will improve breastfeeding rates and allow reaching the World Health Organization goal of 90 % EBF at six months. To achieve that, mothers need to be educated about benefits of colostrum, exclusive breastfeeding, and the harmful effects of prelacteal feeding [103]. Ensuring that adolescent mothers receive optimal maternity care can improve breastfeeding exclusivity rates, which ultimately will lead to improved maternal and child health outcomes.

Strengths and limitations

This analysis is based on data from Matlab which has been criticized for not being representative of other rural areas of Bangladesh because of its many and long-term interventions in the field of health, population and nutrition [104]. Moreover, due to the non-flexibility of the data available, we might be missing some important contextual variables during the analysis.

The quality and robustness of this surveillance data is the main strength of this paper. The rigor of the data quality procedures and long standing follow up in nature of the HDSS has provided a unique opportunity to produce authentic results from the analysis [105].

# CHAPTER 6 CONCLUSION AND RECOMMENDATION

- a. Conclusions
- i. Pregnant adolescent and perinatal mortality

The study has demonstrated that the rates of adolescent pregnancy per 1000 live births in the ISA and GSA are much lower than the current adolescent fertility rates in Bangladesh. This study documented that perinatal deaths are much lower in the icddr,b service area relative to the government service area although fertility rate is higher in ISA than GSA. Lessons learned from

the implementation of the MNCH interventions could inform other national efforts to improve maternal and new born health outcomes. Further studies also need to be done on causes of perinatal mortality and cost analysis in current context. Learning interventions from icddr,b service area will strengthen Bangladesh's efforts to achieve SDG 3 which is "ensure healthy lives and promote wellbeing for all at all ages".

## ii. 4+ ANC and facility delivery among adolescent pregnant women

Enhanced 4+ ANC visits and facility deliveries are more likely to indicate a strong monitoring system exists at ISA than GSA. Essentially, icddr,b interventions have the potential to ensure that every adolescent mother received the best standard of care, regardless of economic status and residence of pregnant women. Though special attempt should be taken to increase people's interest in facility delivery in icddr,b area. This seems to be a support for Bangladesh's national strategic guidelines, and ultimately in the achievement of SDG 3.8 which refers essential health service should be available to all respective persons by 2030[95].

#### iii. Adolescent and abortion

Abortion rate is prevalent among adolescent in the study area. Specially in GSA induced abortion rate is much higher for a decade this means the government health system response has not been taken till to date.

### iv. Adolescent mother and exclusive breastfeeding

To improve infant feeding behaviors, prenatal counseling addressing health knowledge and practice linking to child's health maternal benefits of breastfeeding along with the time indicated for EBF is needed. To advance maternal self-efficacy, mental health, nutrition security supporting best practices for infant feeding and childcare in Bangladesh, adequate services and financial aid are the pre-requirements. Special program should be introduced in icddr,b and government area to improve EBF practice. Policies, programs, and research should focus on improving breastfeeding strategies to support breastfeeding of infants. Without addressing the challenges regarding EBF practice among adolescents, the target of achieving universal health coverage by 2030 cannot be accomplished[95].

Policy Recommendation

	Available Strategies in National	Policy recommendation from								
	Policies of Bangladesh [45]	the current study								
a. All aspects of	Key Strategies:	1. Different MNCH								
adolescent sexual	1. Enable evidence based	interventions in ISA								
reproductive	advocacy for comprehensive	should consider								

health	policy and programme		including in national
	development, investments and		maternal health strategy
	implementation;		for adolescent group.
	2. Promote age appropriate	2.	An effective approach
	comprehensive sexuality		needs to be consider in
	education, which are on par with		improving 4 ANC and
	international standards, through		facility delivery coverage
	all academic and training		for adolescent pregnant
	institutions;		women.
	3. Build capacity for the delivery	3.	Provision of safe and
	of age and gender sensitive		friendly MR services
ą Сн	sexual and reproductive health	ı TY	should be available and
	services which includes HIV/STI		accessible for adolescent
	prevention, treatment and care;		pregnant women where
	4. Create a robust system for		and when required.
	data collection/analysis on the		
	sexual and reproductive health		

	of adolescents, including	
	unmarried adolescents, to inform	
	policy and programming.	
b. Mental health	Key Strategies:	
	1. Enable evidence based	
	advocacy for comprehensive	
	programme development to	
	promote mental health among	
	adolescents and reduce stigma	
	against mental ill health;	
	2. Develop skills among	
ą Cu	adolescents to deal with stress,	
011	manage conflict and develop	
	healthy relationships;	
	3. Develop the capacity of the	
	health sector to address mental	
	health issues as per the	

	provisions of primary mental	
	healthcare and to screen for	
	anxiety, stress, depression and	
	suicidal tendencies;	
	4. Promote school and facility	
	level interventions which include	
	counselling and management of	
	mental health disorders through	
	linkage with the national mental	
	health programme;	
	5. Create a robust system for	
์ Gh	data collection/analysis on	
	mental health issues including	
	substance use, to inform policy	
	and programming.	
c. Social and	Key Strategies:	
Behavior Change	1. Development of messages and	

Communication	materials for communication and	
(SBCC)	advocacy through sound	
	research;	
	2. Utilize ICT (including call	
	centres) and media to reach	
	adolescents, key community	
	members, parents and guardians;	
	3. Develop the capacity of	
	3. Develop the Capacity of	
	respective institutions and	
	THE CONTRACT OF THE PARTY OF TH	
	systems to design, plan,	
	implement and monitor SBCC	
จ	หาลงกรณ์มหาวิทยาลัย	
CH	interventions.	TY
d. Health Systems	a. Leadership and Governance:	This study has computed
Strengthening	Key Strategies:	adolescent pregnancy age
	Capacity building of health	from birth for the first time in
	personnel in strategic leadership	Bangladesh. The other
	positions to develop and manage	reported age is from mostly

services for adolescents; surveys that are possibly 2. Strengthen partnerships erroneous. So, policy makers with all relevant actors at the should consider this reported adolescent pregnancy rate highest level – both government and non-government – to deliver during national resource effective services which meet allocation and program adolescent health needs; design for adolescent Provide leadership in pregnant women. mainstreaming adolescent SRH services at all levels of service provision according to the ESP. จหาลงกรณ์มหาวิทยาลัย CHULALONGKORN UNIVERSITY b. Healthcare Financing: Key Strategies 1. Evidence based advocacy to increase budgetary allocation to provide SRH information and

services at national, district and sub-district level to adolescents; 2. Establish mechanisms to mobilize financial resources through effective partnerships with Development Partners and the private sector; 3. Improve efficiency and in resource accountability allocation and utilization. c. Health Workforce: Chulalongkorn Univers Key Strategies: 1. Capacity building of health providers to be sensitive to the needs of all adolescents, including who those are

unmarried, through pre service, in service and on the job training; 2. Provide health service personnel with training counselling for adolescents and capacitate them to adopt nonjudgemental attitudes when working with adolescents; Strengthen quality assurance and monitoring mechanisms to ensure consistent quality in the delivery of services. CHULALONGKORN UNIVERS d. Health Information System: Key Strategies: 1. Strengthen the Health Management Information System

(HMIS) to collect age and gender disaggregated data on issues which pertain to adolescents; 2. Engage in evidence based advocacy using the data from the HMIS to provide improved and more effective services to meet the health needs of adolescents; 3. Ensure the effective use of the HMIS data to continuously improve the quality of care and CHULALONGKORN UNIVERSITY service delivery. e. Service Delivery:

	Key Strategies:	
	1. Strengthen the service	
	delivery mechanism to ensure	
	the quality of care and	
	comprehensiveness along with	
	other essential dimensions;	
	2. Establish minimum	
	standards for delivery of services	
	to be adhered to by the	
	Government, NGOs and the	
	private sector.	
e. Breast feeding	หาลงกรณ์มหาวิทยาลัย NA ULALONGKORN UNIVERS	Special efforts should have
practice		initiated for adolescent
		women friendly exclusive
		breastfeeding program to
		improve EBF coverage.

# Acknowledgments

This research was supported by the 90<sup>th</sup> Anniversary of Chulalongkorn University under Rachadapisek Somphot Fund. Moreover; this project was made possible with support from the SHARE project through Grant #01260 from the European Union. The authors would also like to acknowledge the contribution of the current donors providing unrestricted support to icddr,b that include: Government of the People's Republic of Bangladesh; Canadian International Development Agency (CIDA), Swedish International Development Cooperation Agency (SIDA), and the Department for International Development, UK (DFID).



### Abbreviation used

ANC Antenatal Care

ARI Acute Respiratory Infection

BCG Bacillus Calmette-Guérin

BDHS Bangladesh Demographic Health Survey

CBDT Children Birth Date

CCID Child Current Identification

CHRW Community Health Research Worker

CI Confidence Interval

CID Current Identification

CIDA Canadian International Development Agency

CS Caesarean Section

CSL Children Serial

CSBA Community Skilled Birth Attendant

CRID Children Registration Identification

DFID Department for International Development

DGFP Directorate General of Family Planning

DGHS Directorate General of Health Services

EBF Exclusive Breast Feeding

FHA Female Health Assistant

FRA Field Research Assistant

FRO Field Research Officer

FRS Field Research Supervisor

FVR Field Visit Record

FWA Field Welfare Assistant

FWC Family Welfare Centre

FWV Family Welfare Visitor

GDP Gross Domestic Product

GIS Geographic Information System

GoB Government of Bangladesh

GSA Government Service Area

HDSS Health and Demographic Surveillance Site

HH Household

HR Hazard Ratio

HRO Health Research Officer

icddr,b International Centre for Diarrhoeal Disease Research, Bangladesh

IPV Inactivated Polio Vaccine

IRB Institutional Review Board

ISA icddr,b Service Area

LB Live Birth

LBW Low Birth Weight

LMPDT Last Menstrual Period Date

MCH-FP Maternal and Child Health – Family Planning

MMR Maternal Mortality Ratio

MNCH Maternal, Neonatal and Child Health

MO Medical Officer

MR Menstrual Regulation

MRID Mother Registration Identification

MUAC Mid-Upper Arm Circumference

NIPORT National Institute of Population Research and Training

OGSB Obstetrical and Gynecological Society of Bangladesh

OPV Oral Polio Vaccine

OR Odds Ratio

PCV Pneumococcal Conjugate Vaccine

PENTA Pentavalent Vaccine

PNC Postnatal Care

PNM Perinatal Mortality

PRM Project Research Manager

RID Registration Identification

RKS Record Keeping System



# Annex:1-5

Matlab HDSS, BR 201																				6	9)	ico	dd	r, b	)
Birth Registra	tio	n F	01	m																					
Rb¥ wbeÜxKib dig																									
			P	lace	of b	irth	(No	n H	DSS	S)									Unit	No.					
Reporting Village:					Vil	lage	1												PC	No.	6				
																			HD	SS					
Village Code			Тс	own/	Inic	ıtı															Da	ate o	f Bi	irth	
				pazil		-														П					
Serial No.:			U	pazii	a		NI					<del></del>	·····							D	21/				
			+				Nor	I HL													*			Ye	ear
Names:											nt Iden						P			-		atio			T., J
Father	П	+	+				1 1	-	Villa	age	Hou	seno	old	Ir	la		P		Villa	ge	1	Ious	eno	Ia T	Ind
rather																									
Mother									- 6			9					L			8 8				3	
Child (If live birth)			+					-				0					Н						_	-	
			+	-		H			*	0-	n. 35-1		H		_		-			$\Box$	2511		=		
Relationship to H/H head কর্তার সাথে সম্পর্কঃ							Н			sex	k: Male	1			Fer	nale	2	_	Ü	nkn	owr	3	_		
ANC	Η.	Tota	1441	CV	iei+-			-	- 0																-
ANC গর্ভকালীন সেবাঃ		iota মেট গ							-			PI	ace	of de	liv	erv					Bir	th a	tter	ided	bv
1-1,11,0110			nd 3			5th	6th	7th	Sti	h 9	th			ei											ZvKv
Trained TBA												H	ome								TB.	A			
(‡Uªwbs cÖvß `vB)									_				ox‡								(`vE				
CC/FWC/Sat. Clinic (MÖvg nvmcvZvj)				Н	ш	L		ΙL	Ш		Ш			ub-Ce		/Λ.,	invo	DOI 10	+m			ned T			`vB)
icddr,b Sub Centre	Г	$\neg r$	-	$\vdash$				1	71		П			/Iatlat				HIVE	1111			V/FV			
(AvBwmwWwWAvi-we mve-‡msl	Jvi)		T	Т	П									mwV				nvr	ncv	_					
Govt. Hospital/UHC												Upa	azila	Healt	h Co	mple	ex				Nur	se			
(m: nvmcvZvj/Dc: ¯^v¯'¨ †K>`	a)		Ц,	_		_		1		L				ŁRjv					_		( bvm©)				
icddr,b Hospital (AvBwmwWwWAvi-we nv	mevi	7(4)	7	Н	ш	L		JL	Ш		Ш	MCWC/Dist Hosp/T. Hosp gvZm`b/m`i.nvm./we‡k.nvn						D) //D)		MBBS doctor (GgweweGm Wv³vi)					
MCWC/Dist Hosp/T. Hosp	TITIC VZ	- <b>v</b> j/	$\vdash$	$\vdash$			1	1	71			Clinic/Nursing home Other Specify						VV-VI)							
gvZm`b/m`i.nvm./we‡k.	nvm)		1800		Т									bK.	_			nvg)	)	9 1		-	-		Kiæb
Private Clinic/Doc. Chambe													&FV												
(†emiKvix wK¬wbK/Wv³v; Nurse/SBA/Midwife	ții †F	μγVI	)	Н	Н			1	71					db		1	cwie	evi k	ij̈νΥ	† † K					ery
(bvm©/`ÿavÎx/wgWlqvBd)			7	7	Н	L		J L		_	ш			Spec D:		Kia	eh)					বের ধ rmal			
NGO Clinic		$\neg$ r						1				CC		-	,,		,					vfvw			
(Gb. wR. I wK¬wbK)		Ι.	$\perp$	$\Box$								(K	wgD	wbw	/U ν	vK¬	wbk	()			Оре	erati	on (	C/S)	)
Quack/Homeopath)	2 '	ЦL	$\perp$	Ш	Ш	L	Ш	Ш	Ш		Ш										-	v‡ik	-		_
(MÖvg" Wv³vi/‡nvwgI Wv¹ LMPDT	VI)																					rum Vb. b			z e er
‡kl gwm‡K	i Zvw	riL																					-		j, D‡je
Birth Weight	П		1	ΜÖ	va																		-	T	27 12
Rb¥ IRb (R‡b¥i 24 N>Uvi	g‡a¨	)			.9																				
Litter size:	If m	ultipl	le bir	rth. t	his c	hild	is th	e:					_	Cr	ving	sta	irte	d:							
(f∼wgô wkïi msL¨v)		Ki Av		-					i						bœ										
Singleton (GKK)		1st (0	cÖ o	1)											Spo	onta	neou	18 (/	Avet	νΑν	cwt	2)		$\neg$	
															-										
Twin (RgR)		2nd (	wØz	(px											Ne	ver	crie	1 (K	L‡b	٧K١	/u‡	bvE	3)		
Triplet (wZb Rb)		3rd (	ZZ	zq)											Wi	th h	elp	(mvi	nvh"	wb:	‡q)				
Result (dj):															Ifh	elp	ed, s	pec	ify n	neth	od t	ised			
Live birth (RxweZ Rb¥)				1											(hv	v` m	nvnv	h" w	/b‡q	nq	c×	wZ	D‡j¢	LK	iyb )
Still birth (g,,Z Rb¥)			١,	2																					
	7.0	L. 0				_									10.				-10		1		1		
Miscarriage spon. (Mf©cvZ	AVC	DV&/	40 (	3	1)		ratio f©K															use øL k		bJ)	
Miscarriage induced (Hw"C	QK M	f©cv	ıZ 4	4	1	vivi	i OK	4. 1	uv.	-1111	i.u.i				`-			1	,,		- +3			17	
Code				F			Dat	6 61	iter	ed.					Re	mar	ks								
CHRW							Fie		.tel	Lu		8			116	iial	13								
	П			T		П	- 10	-	Da	y	Monti	1 }	ear			Г									
							Off					T	T	1											

HDSS: RKS Child Event Child\_Entry Child\_ Browse **RKS Child** Edit New Save Close CSL: CCID: CRID: C-Name: ٧ SEX: Tall 1 CBDT: MRID: UNIT: CHRW: • Entry-Type: 15 Entry-Date: ٠ CLR: Loss-Date: JAN: FEB: MAR: • VISIT: • • • FEED: . • . Y R/V: JUN: JUL: AUG: MAY: . . V VISIT: ٧ \* FEED: • • R/V:

DEC:

•

7.5

NOV:

₹.:

...

OCT:

SEP:

VISIT:

R/V:

Date: C/R BCG: ٧ PENTA-1: • PENTA-2: • PENTA-3: \* PCV-1: PCV-2: • PCV-3: OPV-1: OPV-2: • OPV-3: OPV-4: • IPV: Measles Rubella (MR): • Measles-2: Catamore VITA-1: • VITA-2: Is the birth registered?: 1111111 Date of registration: PNC-Visit: Total PNC Visits: ▼ day: First Visit: ▼ day: Second Visit: Third Visit: day: day: Fourth Visit:

3 4 7

120

International Center for Diarrheal Disease Research, (icddr,b)

Mohakhali, Dhaka -1212

Consent Form

Title of the project: Matlab Health and Demographic Surveillance System (HDSS)

Principal Investigator and unit Head: Dr. Peter Kim Streetfield

We have come from Matlab Health and Demographic Surveillance System (HDSS). We usually collect long term data from the permanent residents living in 142 villages (117 villages of Matlab (North and South) upazilla under Chandpur district and 25 villages of Daudkandi upazilla under Comilla district) on birth-death, arrival-departure, marriage-divorce, break down of joint families into nuclear families, changes in the position of family leadership etc. We also collect information from the married as well as eligible women residing in those areas on reproductive health related issues, choice/use of family planning methods and current residential address of husbands. In case of child birth (both alive/dead), we ask about the Ante natal care (ANC) and delivery related information (e.g place of taking ANC, place of delivery, who attended during delivery and mode of delivery). Data are also collected on feeding pattern of newborn babies. Moreover, in case of abortion, we collect information of abortion.

On the basis of the information from the respondents, we prepare an annual scientific report every year and use it for the research initiatives of icddrb. Other than this, the collected information are used by Government of Bangladesh (GoB) to formulate national strategies and

development initiatives, government and non-government research institutes and different universities of home and abroad.

As the head of the house/a married and eligible woman or a mother/caregiver of a child, you are invited to provide information on the above issues for our health and demographic surveillance related activities. We will collect data every two monthly and it will take 10-15 minutes for each interview.

Your participation in the study is completely voluntary, you can withdraw your participation any time during the study and you have the sole authority to decide for or against your participation. We would keep all information confidential. The papers containing the information will remain with us at icddr,b in a locked cabinet and no one except the people involved with this research will be able to see the information. Refusal to take part in or withdrawal from the surveillance will involve no loss of care, benefits or attention in icddr,b Matlab/ Dhaka hospital or any government hospital. Do you have any question? Yes/No

If you have any query, you can call Md. Taslim Ali, Senior Manager, HDSS-Matlab , Climate Change and Health, Health System and Population Studies Division or can directly call 01714006132.

We will happily provide you further information about the surveillance, if any, now or at a later time. If you think, you faced any loss or difficulty due to providing information in this surveillance, you can contact Dr. Peter kim Streetfield, Principal Investigator and unit Head, HDSS, Dhaka (Tel-8810024) or icddr.b's IRB Secretariat to Mr M. A. Salam Khan, Phone No: 9886498/ Mob-01711428989) to ask about your rights for taking part in Health and Demographic Surveillance System (HDSS).

Are you interested to take part in Health and Demographic Surveillance System (HDSS)? Yes/No

	CID						
	RID						
Signature or left thumb impression of participant	-		D	ate			
		=					
Signature or left thumb impression of the witness			D	ate			
		_					_
Signature of the PI or his/her representative			D	ate			

จุฬาลงกรณ์มหาวิทยาลัย Chulalongkorn University

123

International Center for Diarrheal Disease Research, (icddr,b)

Mohakhali, Dhaka -1212

Assent Form (Married and eligible women of 11-17 years of age)

Title of the project: Matlab Health and Demographic Surveillance System (HDSS)

Principal Investigator and unit Head: Dr. Peter Kim Streetfield

We have come from Matlab Health and Demographic Surveillance System (HDSS). We usually collect long term data from the permanent residents living in 142 villages (117 villages of Matlab (North and South) upazilla under Chandpur district and 25 villages of Daudkandi upazilla under Comilla district) on birth-death, arrival-departure, marriage-divorce, break down of joint families into nuclear families, changes in the position of family leadership etc. We also collect information from the married as well as eligible women residing in those areas on reproductive health related issues, choice/use of family planning methods and current residential address of husbands. In case of child birth (both alive/dead), we ask about the Ante natal care (ANC) and delivery related information (e.g place of taking ANC, place of delivery, who attended during delivery and mode of delivery). Data are also collected on feeding pattern of newborn babies. Moreover, in case of abortion, we collect information of abortion.

On the basis of the information from the respondents, we prepare an annual scientific report every year and use it for the research initiatives of icddrb. Other than this, the collected information are used by Government of Bangladesh (GoB) to formulate national strategies and development initiatives, government and non-government research institutes and different universities of home and abroad.

As the head of the house/a married and eligible woman or a mother/caregiver of a child, you are invited to provide information on the above issues for our health and demographic surveillance related activities. We will collect data every two monthly and it will take 10-15 minutes for each interview.

Your participation in the study is completely voluntary, you can withdraw your participation any time during the study and you have the sole authority to decide for or against your participation. We would keep all information confidential. The papers containing the information will remain with us at icddr,b in a locked cabinet and no one except the people involved with this research will be able to see the information. Refusal to take part in or withdrawal from the surveillance will involve no loss of care, benefits or attention in icddr,b Matlab/ Dhaka hospital or any government hospital. Do you have any question? Yes/No

If you have any query, you can ask me or call Md. Taslim Ali, Senior Manager, HDSS-Matlab, Climate Change and Health, Health System and Population Studies Division or can directly call 01714006132.

We will happily provide you further information about the surveillance, if any, now or at a later time. If you think, you faced any loss or difficulty due to providing information in this surveillance, you can contact Dr. Peter kim Streetfield, Principal Investigator and unit Head, HDSS, Dhaka (Tel-8810024) or icddr.b's IRB Secretariat to Mr M. A. Salam Khan, Phone No: 9886498/ Mob-01711428989) to ask about your rights for taking part in Health and Demographic Surveillance System (HDSS).

Are you interested to take part in Health and Demographic Surveillance System (HDSS)? Yes/No

CID					

	RID								
Signature or left thumb impression of participan	- nt		Da	te	_				
In my presence, the consent form was desc	cribed to t	he al	oove p	arti	cipan	t. T	he	pai	rticipan
provided consent after understanding all the	e issues re	lated	to th	is s	survei	llan	ce.	Ιa	ım also
providing consent for her participation as a guar	dian.								
Signature or left thumb impression of the guard	ian	Date						_	
								_	
Signature or left thumb impression of the witne	SS	Date							
Signature of the PI or his/her representative			Da	te				_	

# REFERENCES



- 1. Cherry, A.L., L. Byers, and M. Dillon, *A global perspective on teen pregnancy*, in *Maternal and child health*. 2009, Springer. p. 375-397.
- World Health Organisation. *Maternal, newborn, child and adolescent health*.
   2014 [cited 2017 31 May]; Available from: <a href="http://www.who.int/mediacentre/factsheets/fs364/en/">http://www.who.int/mediacentre/factsheets/fs364/en/</a>.
- 3. Chandra-Mouli, V., A.V. Camacho, and P.-A. Michaud, *WHO guidelines on preventing early pregnancy and poor reproductive outcomes among adolescents in developing countries.* Journal of adolescent health, 2013. 52(5): p. 517-522.
- 4. Patton, G.C., et al., *Global patterns of mortality in young people: a systematic analysis of population health data.* The Lancet, 2009. 374(9693): p. 881-892.
- 6. Baltag, V., *Adolescent pregnancy: a culturally complex issue*. Bull World Health Organ, 2009. 87(6): p. 410-411.
- 7. Kalin, Y., Access to and Utilization of Health Services in Rural Bangladesh-A Gender Perspective. 2011.
- 8. Chandra-Mouli, V., et al., Twenty years after International Conference on Population and Development: where are we with adolescent sexual and reproductive health and rights? Journal of Adolescent Health, 2015. 56(1): p. S1-S6.
- 9. Gomez, R. and J. Santolaya, Being mothers too early. 2005, Mosby.
- 10. Dick, B. and B.J. Ferguson, *Health for the world's adolescents: a second chance in the second decade*. Journal of Adolescent Health, 2015. 56(1): p. 3-6.
- 11. Haldre, K., et al., *Is a poor pregnancy outcome related to young maternal age? A study of teenagers in Estonia during the period of major socio-economic changes (from 1992 to 2002).* European Journal of Obstetrics & Gynecology and Reproductive Biology, 2007. 131(1): p. 45-51.
- 12. Michaud, P. and A. Ambresin, *The health of adolescents around a world in transition*. Georgian Med News, 2014. 5: p. 54-59.
- 13. Chen, C.W., et al., Adverse birth outcomes among pregnancies of teen mothers: age-specific analysis of national data in Taiwan. Child: care, health and development, 2010. 36(2): p. 232-240.

- 14. Chen, X.-K., et al., *Teenage pregnancy and adverse birth outcomes: a large population based retrospective cohort study*. International journal of epidemiology, 2007. 36(2): p. 368-373.
- 15. Conde-Agudelo, A., J.M. Belizán, and C. Lammers, *Maternal-perinatal morbidity and mortality associated with adolescent pregnancy in Latin America: Cross-sectional study*. American journal of obstetrics and gynecology, 2005. 192(2): p. 342-349.
- 16. de Vienne, C.M., C. Creveuil, and M. Dreyfus, *Does Young Maternal Age Increase the Risk of Adverse Obstetric, Fetal and Neonatal Outcomes?: A Cohort Study.* Obstetrical & Gynecological Survey, 2010. 65(3): p. 162-163.
- 17. UNFPA, State of World Population 2016. 2016.
- 18. National Institute of Population Research and Training, *Bangladesh Demographic and Health Survey 2014*. 2016, National Institute of Population Research and Training: Dhaka.
- 19. Abdul Hamid Chowdhury, et al., Factors Affecting an Age at First Marriage among Female Adolescents in Bangladesh Research on Humanities and Social Sciences 2013. 3(9).
- 20. National Institute of Population Research and Training, *Bangladesh Demographic and Health Survey 2014*. 2014, Dhaka: National Institute of Population Research and Training.
- 21. Gartner, L.M., et al., *Breastfeeding and the use of human milk*. Pediatrics, 2005. 115(2): p. 496-506.
- 22. Kramer, M. and R. Kakuma, *Optimal duration of exclusive breastfeeding* (*Review*). Cochrane database of systematic reviews, 2002. 1: p. 11-12.
- 23. Jones, G., et al., *How many child deaths can we prevent this year?* The lancet, 2003. 362(9377): p. 65-71.
- 24. Hauck, F.R., et al., *Breastfeeding and reduced risk of sudden infant death syndrome: a meta-analysis.* Pediatrics, 2011. 128(1): p. 103-110.
- 25. Jara-Palacios, M.A., et al., *Prevalence and determinants of exclusive breastfeeding among adolescent mothers from Quito, Ecuador: a cross-sectional study.* Int Breastfeed J, 2015. 10: p. 33.

- 26. Filmer, D. and L.H. Pritchett, *Estimating wealth effects without expenditure data—or tears: an application to educational enrollments in states of India.* Demography, 2001. 38(1): p. 115-132.
- 27. Chezem, J., C. Friesen, and J. Boettcher, *Breastfeeding knowledge, breastfeeding confidence, and infant feeding plans: effects on actual feeding practices.* Journal of Obstetric, Gynecologic, & Neonatal Nursing, 2003. 32(1): p. 40-47.
- 28. Pobocik, R.S., et al., Effect of a breastfeeding education and support program on breastfeeding initiation and duration in a culturally diverse group of adolescents. Journal of Nutrition Education, 2000. 32(3): p. 139-145.
- 29. Hackett, K.M., et al., *Knowledge, attitudes and perceptions on infant and young child nutrition and feeding among adolescent girls and young mothers in rural Bangladesh.* Matern Child Nutr, 2015. 11(2): p. 173-89.
- 30. Akhter, H.H., *Medical Practice after Legalization of Abortion: Bangladesh*, in *Prevention and Treatment of Contraceptive Failure: In Honor of Christopher Tietze*, U. Landy and S.S. Ratnam, Editors. 1986, Springer US: Boston, MA. p. 111-118.
- 31. Singh, S., et al., *The incidence of menstrual regulation procedures and abortion in Bangladesh*, 2010. Int Perspect Sex Reprod Health, 2012. 38(3): p. 122-32.
- 32. de Vienne, C.M., C. Creveuil, and M. Dreyfus, *Does young maternal age increase the risk of adverse obstetric, fetal and neonatal outcomes: a cohort study.* European Journal of Obstetrics & Gynecology and Reproductive Biology, 2009. 147(2): p. 151-156.
- 33. Ekwo, E.E. and A. Moawad, *Maternal age and preterm births in a black population*. Paediatric and perinatal epidemiology, 2000. 14(2): p. 145-151.
- 34. Smith, G.C. and J.P. Pell, *Teenage pregnancy and risk of adverse perinatal outcomes associated with first and second births: population based retrospective cohort study.* Bmj, 2001. 323(7311): p. 476.
- 35. Stevens-Simon, C., R.K. Beach, and J.A. McGregor, *Does incomplete growth and development predispose teenagers to preterm delivery? A template for research.* Journal of Perinatology, 2002. 22(4): p. 315.

- 36. Plummer, M.L., et al., "A bit more truthful": the validity of adolescent sexual behaviour data collected in rural northern Tanzania using five methods. Sex Transm Infect, 2004. 80 Suppl 2: p. ii49-56.
- 37. Mensch, B.S., P.C. Hewett, and A.S. Erulkar, *The reporting of sensitive behavior by adolescents: a methodological experiment in Kenya*. Demography, 2003. 40(2): p. 247-68.
- 38. Mensch, B.S., et al., *Challenges in measuring the sequencing of life events among adolescents in Malawi: a cautionary note.* Demography, 2014. 51(1): p. 277-85.
- 39. Alam, N., et al., *Health and Demographic Surveillance System (HDSS) in Matlab*, *Bangladesh*. International journal of epidemiology, 2017. 46(3): p. 809-816.
- 40. WHO, Definitions and indicators in Family Planning Maternal & Child Health and Reproductive Health used in the WHO Regional Office for Europe. 2001.
- 41. Dangal, G., *An update on teenage pregnancy*. Internet J Gynecol Obstet, 2006. 5(1).
- 42. World Health Organization. *Maternal, newborn, child and adolescent health.*2017 [cited 2017 11 May]; Available from: <a href="http://www.who.int/maternal\_child\_adolescent/topics/adolescence/developme">http://www.who.int/maternal\_child\_adolescent/topics/adolescence/developme\_nt/en/.</a>
- 43. Cherry, A.L., M.E. Dillon, and D. Rugh, *Teenage pregnancy: A global view*. 2001, Westport, Conn: Greenwood Press
- 44. WHO, Aolescent pregnancyWorldHealthOrganization 2018. 2018.
- 45. Friedman, H.L., K.G. Edstrom, and W.H. Organization, *Adolescent reproductive health: an approach to planning health service research.* 1983.
- 46. Singh, S., *Adolescent childbearing in developing countries: a global review*. Studies in family planning, 1998: p. 117-136.
- 47. Treffers, P., *Teenage pregnancy, a worldwide problem*. Nederlands tijdschrift voor geneeskunde, 2003. 147(47): p. 2320-2325.

- 48. National Research Council and Committee on Population, *Growing up global: The changing transitions to adulthood in developing countries*. 2005: National Academies Press.
- 49. Allen, J., et al., Does model of maternity care make a difference to birth outcomes for young women? A retrospective cohort study. International journal of nursing studies, 2015. 52(8): p. 1332-1342.
- 50. Loaiza, E. and M. Liang, A Review of the Evidence. 2013.
- 51. Khashan, A.S., P.N. Baker, and L.C. Kenny, *Preterm birth and reduced birthweight in first and second teenage pregnancies: a register-based cohort study*. BMC pregnancy and childbirth, 2010. 10(1): p. 36.
- 52. Viner, R.M., et al., *Adolescence and the social determinants of health*. The lancet, 2012. 379(9826): p. 1641-1652.
- 53. Chaaban, J. and W. Cunningham, *Measuring the economic gain of investing in girls: the girl effect dividend.* 2011.
- 54. Imamura, M., et al., Factors associated with teenage pregnancy in the European Union countries: a systematic review. The European journal of public health, 2007. 17(6): p. 630-636.
- 55. van Gelder, M.M., et al., Characteristics of pregnant illicit drug users and associations between cannabis use and perinatal outcome in a population-based study. Drug and alcohol dependence, 2010. 109(1): p. 243-247.
- 56. Ickovics, J.R., et al., Effects of group prenatal care on psychosocial risk in pregnancy: results from a randomised controlled trial. Psychology and Health, 2011. 26(2): p. 235-250.
- 57. Faruque, A., et al., *Nutrition: basis for healthy children and mothers in Bangladesh*. Journal of Health, Population and Nutrition, 2008: p. 325-339.
- 58. Savitz, D.A., et al., *Poverty, education, race, and pregnancy outcome*. Ethnicity & disease, 2004. 14(3): p. 322-329.
- 59. Raatikainen, K., N. Heiskanen, and S. Heinonen, *Marriage still protects pregnancy*. BJOG: An International Journal of Obstetrics & Gynaecology, 2005. 112(10): p. 1411-1416.

- 60. Shahabuddin, A.S., et al., *Utilization of maternal health services among adolescent women in Bangladesh: A scoping review of the literature.* Trop Med Int Health, 2015. 20(7): p. 822-9.
- 61. Shahabuddin, A.S., et al., *Determinants and trends in health facility-based deliveries and caesarean sections among married adolescent girls in Bangladesh.* BMJ Open, 2016. 6(9): p. e012424.
- 62. Mekonnen, T., T. Dune, and J. Perz, *Maternal health service utilisation of adolescent women in sub-Saharan Africa: a systematic scoping review.* BMC Pregnancy and Childbirth, 2019. 19(1): p. 366.
- 63. Shahabuddin, A., et al., *Maternal health care-seeking behaviour of married adolescent girls: A prospective qualitative study in Banke District, Nepal.* PloS one, 2019. 14(6).
- 64. Kapil Ahmed, M., J. Van Ginneken, and A. Razzaque, *Factors associated with adolescent abortion in a rural area of Bangladesh*. Tropical Medicine & International Health, 2005. 10(2): p. 198-205.
- 65. Chowdhury, M.E., et al., *Determinants of reduction in maternal mortality in Matlab, Bangladesh: a 30-year cohort study.* The Lancet, 2007. 370(9595): p. 1320-1328.
- 66. Ronsmans, C., et al., *Trends in stillbirths, early and late neonatal mortality in rural Bangladesh: the role of public health interventions.* Paediatric and perinatal epidemiology, 2008. 22(3): p. 269-279.
- 67. Kusiako, T., C. Ronsmans, and L. Van der Paal, *Perinatal mortality attributable to complications of childbirth in Matlab, Bangladesh.* Bulletin of the World Health Organization, 2000. 78: p. 621-627.
- 68. Rahman, M., et al., *Health and demographic surveillance system-Matlab:* volume forty seven; registration of health and demographic events 2013. 2015, Dhaka: icddr,b.
- 69. Begum, T., et al., *Indications and determinants of caesarean section delivery:* evidence from a population-based study in Matlab, Bangladesh. PloS one, 2017. 12(11).
- 70. United Nations Population Division. *World Population Prospects*. 2017 [cited 2019 5 May]; Available from: <a href="https://data.worldbank.org/indicator/sp.ado.tfrt">https://data.worldbank.org/indicator/sp.ado.tfrt</a>

- 71. Islam, M.M., et al., *Adolescent motherhood in Bangladesh: Trends and determinants*. PloS one, 2017. 12(11): p. e0188294.
- 72. Rahman, M., et al., *Noninstitutional births and newborn care practices among adolescent mothers in Bangladesh*. J Obstet Gynecol Neonatal Nurs, 2011. 40(3): p. 262-73.
- 73. Rahman, A., et al., Effectiveness of an integrated approach to reduce perinatal mortality: recent experiences from Matlab, Bangladesh. BMC Public Health, 2011. 11: p. 914.
- 74. Ganchimeg, T., et al., *Maternal and perinatal outcomes among nulliparous adolescents in low-and middle-income countries: a multi-country study.* BJOG, 2013. 120(13): p. 1622-1630.
- 75. Goba, G.K., et al., A facility-based study of factors associated with perinatal mortality in Tigray, northern Ethiopia. Int J Gynaecol Obstet, 2018. 141(1): p. 113-119.
- 76. Hanson, C., et al., *Maternal and perinatal mortality in resource-limited settings Authors' reply.* Lancet Glob Health, 2015. 3(11): p. e673.
- 77. Tachiweyika, E., et al., *Determinants of perinatal mortality in Marondera district, Mashonaland East Province of Zimbabwe, 2009: a case control study.* Pan Afr Med J, 2011. 8: p. 7.
- 78. Vasak, B., et al., Lower perinatal mortality in preterm born twins than in singletons: a nationwide study from The Netherlands. Am J Obstet Gynecol, 2017. 216(2): p. 161 e1-161 e9.
- 79. Yaya, Y., et al., Maternal and neonatal mortality in south-west Ethiopia: estimates and socio-economic inequality. PLoS One, 2014. 9(4): p. e96294.
- 80. Lawn, J.E., K. Wilczynska-Ketende, and S.N. Cousens, *Estimating the causes of 4 million neonatal deaths in the year 2000*. Int J Epidemiol, 2006. 35(3): p. 706-18.
- 81. Wondemagegn, A.T., et al., *The effect of antenatal care follow-up on neonatal health outcomes: a systematic review and meta-analysis.* Public Health Rev, 2018. 39(1): p. 33.

- 82. Ononokpono, D.N., et al., *Does it Really Matter Where Women Live? A Multilevel Analysis of the Determinants of Postnatal Care in Nigeria*. Matern Child Health J, 2013. 18(4): p. 950-959.
- 83. Rahman, A., et al., Effectiveness of an integrated approach to reduce perinatal mortality: recent experiences from Matlab, Bangladesh. BMC public health, 2011. 11(1): p. 914.
- 84. Training", N.I.o.P.R., et al., *Bangladesh Demographic and Health Survey*, 2014. 2016: NIPORT.
- 85. Kawungezi, P.C., et al., Attendance and utilization of antenatal care (ANC) services: multi-center study in upcountry areas of Uganda. Open journal of preventive medicine, 2015. 5(3): p. 132.
- 86. Ahmed, T. and S.M. Jakaria, *Community-based skilled birth attendants in Bangladesh: attending deliveries at home*. Reproductive Health Matters, 2009. 17(33): p. 45-50.
- 87. National Institute of Population Research and Training, *Bangladesh demographic and health survey*, 2017 data. 2019, National Institute of Population Research and Training: Dhaka.
- 88. Shahjahan, M., et al., *Antenatal and postnatal care practices among mothers in rural Bangladesh: A community based cross-sectional study.* Midwifery, 2017. 52: p. 42-48.
- 89. Singh, L., R.K. Rai, and P.K. Singh, Assessing the utilization of maternal and child health care among married adolescent women: evidence from India. Journal of biosocial science, 2012. 44(1): p. 1-26.
- 90. Singh, P.K., et al., *Determinants of Maternity Care Services Utilization among Married Adolescents in Rural India*. PLOS ONE, 2012. 7(2): p. e31666.
- 91. Banke-Thomas, O.E., A.O. Banke-Thomas, and C.A. Ameh, *Factors* influencing utilisation of maternal health services by adolescent mothers in Low-and middle-income countries: a systematic review. BMC Pregnancy and Childbirth, 2017. 17(1): p. 65.
- 92. Rahman, M., et al., *Noninstitutional births and newborn care practices among adolescent mothers in Bangladesh*. Journal of Obstetric, Gynecologic & Neonatal Nursing, 2011. 40(3): p. 262-273.

- 93. Geta, M.B. and W.W. Yallew, Early initiation of antenatal care and factors associated with early antenatal care initiation at health facilities in Southern Ethiopia. Advances in Public Health, 2017. 2017.
- 94. Fagbamigbe, A.F. and E.S. Idemudia, *Barriers to antenatal care use in Nigeria: evidences from non-users and implications for maternal health programming*. BMC pregnancy and childbirth, 2015. 15(1): p. 95.
- 95. World Health Organization, World health statistics 2016: monitoring health for the SDGs sustainable development goals. 2016: World Health Organization.
- 96. Jejeebhoy, S.J., *Adolescent sexual and reproductive behavior: a review of the evidence from India*. Social science & medicine, 1998. 46(10): p. 1275-1290.
- 97. Ushie, B.A., et al., Timing of abortion among adolescent and young women presenting for post-abortion care in Kenya: a cross-sectional analysis of nationally-representative data. BMC Women's Health, 2018. 18(1): p. 41.
- 98. National Institute of Population Research Training, *Bangladesh Demographic* and *Health Survey*, 2014. 2016, Dhaka: National Institute of Population Research Training.
- 99. McDowell, M.A., C.-Y. Wang, and J. Kennedy-Stephenson, *Breastfeeding in the United States: findings from the national health and nutrition examination surveys*, 1999-2006. 2008: US Department of Health and Human Services, Centers for Disease Control and ....
- 100. Apostolakis-Kyrus, K., C. Valentine, and E. DeFranco, *Factors associated with breastfeeding initiation in adolescent mothers*. The Journal of pediatrics, 2013. 163(5): p. 1489-1494.
- 101. Sankar, M.J., et al., Optimal breastfeeding practices and infant and child mortality: a systematic review and meta-analysis. Acta paediatrica, 2015. 104: p. 3-13.
- 102. Akter, S. and M.M. Rahman, *Duration of breastfeeding and its* correlates in *Bangladesh*. Journal of health, population, and nutrition, 2010. 28(6): p. 595.

- 103. Akhtaruzzaman, M., et al., Attitude and Practices of Mothers on Breastfeeding Attended at a Tertiary Hospital in Bangladesh. Mymensingh medical journal: MMJ, 2015. 24(3): p. 480-485.
- 104. Rasheed, F. and E. Karim, *STD research and policy formulation*. Lancet, 2000. 355(9211): p. 1275.
- 105. Alam, N., et al., *Health and Demographic Surveillance System* (HDSS) in Matlab, Bangladesh. Int J Epidemiol, 2017. 46(3): p. 809-816.





จุฬาลงกรณ์มหาวิทยาลัย Chill Al ANGKARN UNIVERSITY

### **VITA**

NAME Aminur Rahman Shaheen

DATE OF BIRTH 28 June 1969

PLACE OF BIRTH Dhaka

INSTITUTIONS ATTENDED Institute of Tropical Medicine, Antwerp, Belgium

**HOME ADDRESS** 18/D, Road: 2, Mohanagar Project, Rampura, Dhaka-1219,

Bangladesh

PUBLICATION 1. Nisha MK, Raynes-Greenow C, Rahman A, Alam A (2019)

Perceptions and practices related to birthweight in rural

Bangladesh: Implications for neonatal health programs in low- and

middle-income settings. PLOS ONE 14(12): 0221691.

https://doi.org/10.1371/journal.pone.0221691

2. Rahman, A, Austin A, Anwar, I, Taneepanuschul S. Comparing

Trends of Perinatal Mortality in two rural Areas of Matlab,

Bangladesh. Journal of Health Research.2019 (epub ahead)

(2019) Feasibility and effectiveness of electronic vs. paper

3. Rahman A, Begum T, Ashraf F, Akhter S, Hoque DME, et al.

partograph on improving birth outcomes: A prospective crossover

study design. PLOS ONE 14(10): e0222314.

https://doi.org/10.1371/journal.pone.0222314

4. Begum T, Nababan H, Rahman A, Islam MR, Adams A, Anwar I. (2019) Monitoring caesarean births using the Robson ten group classification system: a cross-sectional survey of private for-profit facilities in urban Bangladesh. PLOS ONE. 2019;14(8): e0220693.

5. van der Heijden J, Gray N, Stringer B, Rahman A, Akhter S, Kalon S, Dada M, Biswas A. 'Working to stay healthy', health-seeking behaviour in Bangladesh's urban slums: a qualitative study. BMC Public Health. 2019 May 17;19(1):600. doi: 10.1186/s12889-019-6750-0.

- 6. Rahman A, Reza AAS, Bhuiyan BA, et al. Equity and determinants of routine child immunisation programme among tribal and non-tribal populations in rural Tangail subdistrict, Bangladesh: a cohort study. BMJ Open 2018;8:e022634. doi:10.1136/ bmjopen-2018-022634
- 7. Tahmina Begum, Cathryn Ellis, Malabika Sarker, Jean-Francois Rostoker, Aminur Rahman, Iqbal Anwar, Laura Reichenbach. A qualitative study to explore the attitudes of women and obstetricians towards caesarean delivery in rural Bangladesh. BMC Pregnancy and Childbirth (2018) 18:368
- 8. Saif-Ur-Rahman KM, Mamun R, Nowrin I, et al. Primary healthcare policy and governance in low-income and middle-income countries: an evidence gap map. BMJ Glob Health. 2019;4(Suppl 8):e001453. Published 2019 Aug 16. doi:10.1136/bmjgh-2019-001453
- 9. Saif-Ur-Rahman KM, Shariful Islam S, Hasan M, et al.
  Nonpharmacological interventions for the prevention of
  hypertension in low- and middle-income countries: a systematic
  review and meta-analysis. J Hum Hypertens. 2019;33(11):786–794.
  doi:10.1038/s41371-019-0223-x
  - 10. Saif-Ur-Rahman KM, Anwar I, Hasan M, et al. Use of indices to measure socio-economic status (SES) in South-Asian urban health studies: a scoping review. Syst Rev. 2018;7(1):196. Published 2018 Nov 17. doi:10.1186/s13643-018-0867-6
  - 11. Saif-Ur-Rahman KM, Hasan M, Hossain S, Shafique S, Khalequzzaman M, Haseen F, Rahman A, Anwar I, Islam SS. Non-pharmacological interventions for the prevention of hypertension in low-income and middle-income countries: protocol for a systematic review and meta-analysis. BMJ Open. 2018 May 24;8(5):e020724. doi: 10.1136/bmjopen-2017-020724.

12. Sabrina YESMIN, Syed Jamil ABDAL, Aminur RAHMAN, Md. Nazrul ISLAM,

Alamgir Mustak AHAMMAD, Shamim AHMED, Md. Abu SHAHIN, Minhaj Rahim CHOWDHURY, Syed Atiqul HAQ (2018): Inflammatory back pain and associated disease conditions among patients with chronic low back pain in Bangladesh, Int J Rheum Dis. 2018 Jan 18.

13. H Nababan, M Hasan, T Marthias, R Dhital, A Rahman, I Anwar (2017): Trends and inequities in use of maternal health care services in Indonesia, 1986-2012, International Journal of Women's Health

14. Begum T, Rahman A, Nababan H, Hoque DME, Khan AF, Ali T, et al. (2017) Indications and determinants of caesarean section delivery: Evidence from a population-based study in Matlab, Bangladesh. PLoS ONE12(11): e0188074.

https://doi.org/10.1371/journal.pone.0188074

15. Sadika Akhter, Shannon Rutherford, Feroza Akhter Kumkum,
David Bromwich, Iqbal Anwar, Aminur Rahman, Cordia Chu: Work,
gender roles, and health: neglected mental health issues among
female workers in the ready-made garment industry in Bangladesh,
International Journal of Women's Health, 2017:9 571–579

16. Aminur Rahman, Sadika Akhter, Monjura Khatun Nisha, Syed Shariful Islam, Fatema Ashraf, Monjur Rahman, Nazneen Begum, Mahbub Elahi Chowdhury, Anne Austin. Iqbal Anwar. Can mHealth improve access to safe blood for transfusion during obstetric emergency? International Journal of Women's Health, 2017:9 235–243

17. Rahman, A., et al., Trends, determinants and inequities of 4+ ANC utilisation in Bangladesh. BMC Journal of Health, Population and Nutrition, 2017. 36(2).

- 18. Akhter, S., et al., Barriers to Timely and Safe Blood Transfusion for PPH Patients: Evidence from a Qualitative Study in Dhaka, Bangladesh. PLoS One, 2016. 11(12): p. e0167399.
- 19. Sumon K Das, M.J.C., A MS Ahmed, Mohammad A Malek, Shahnawaz M Ahmed, K M Shahunja, Farzana Ferdous, Fahmida D Farzana, Jui Das, Aminur Rahman, Abdullah A Mamun and A.S. Faruque, Diarrhoea and smoking: an analysis of decades of observational data from Bangladesh. BMC Public Health, 2015. 15(646).
- 20. Das, J., et al., Determinants of percent expenditure of household income due to childhood diarrhoea in rural Bangladesh. Epidemiology and infection, 2015. 143(13): p. 2700-2706.
- 21. Anwar, I., et al., Trends and Inequities in Use of Maternal Health Care Services in Bangladesh, 1991-2011. PloS one, 2015. 10(3): p. e0120309.
- 22. Das, S., et al., Changing patient population in Dhaka Hospital and Matlab Hospital of icddr, b. Tropical Medicine & International Health, 2014. 19(2): p. 240-243.
  - 23. Das, J., et al., Association of television watching practices of mothers on overweight and obesity of their under-5 offspring in urban Bangladesh. Food and Nutrition Sciences, 2014. 5(19): p. 1811.
  - 24. Rahman, A. and I. Anwar, Behavior Change Communications during Antenatal Visits Using Pictorial Cards Improves Institutional Delivery Rates: Evidence from Matlab, Bangladesh. International Journal of Tropical Disease and Health, 2013. 3(3): p. 242-256.

25. Rahman, A., et al., Effectiveness of an integrated approach to reduce perinatal mortality: recent experiences from Matlab, Bangladesh. BMC public health, 2011. 11(1): p. 914.

26. Dynes, M., et al., Home-based lifesaving skills in Matlab, Bangladesh: a process evaluation of a community-based maternal child health programme. Midwifery, 2011. 27(1): p. 15-

- 1. Saving Lives at Birth grant award by Grand Challenge Canada in 2014
- 2. Best poster award at Kyoto University Public Health Conference in 2018



AWARD RECEIVED