

โดรงการ

การเรียนการสอนเพื่อเสริมประสบการณ์

ชื่อโครงการ	Evaluation of nitrogen concentrations in bioponics under acetic acid additions
ชื่อนิสิต	Miss Piyatida Hussanodart
ภาดวิชา ปีการศึกษา	Environmental Science 2020

ดณะวิทยาศาสตร์ จุฬาลงกรณ์มหาวิทยาลัย

SENIOR PROJECT

Project title	Evaluation of nitrogen concentrations in bioponics under acetic acid			
	additions			
Student name	Miss Piyatida Hussanodart	Student ID 6033330223		
Project adviser	Dr. Sumeth Wongkiew			
Department	Environmental Science			
Academic year	2020			



SENIOR PROJECT

Evaluation of nitrogen concentrations in bioponics under acetic acid additions

Вy

Piyatida Hussanodart

A Senior Project Submitted in Partial Fulfillment of the Requirements for the Bachelor's Degree of Science Program in Environmental Science Department of Environmental Science Faculty of Science, Chulalongkorn University

Title	Evaluation of nitrogen con	centrations in bioponics under acetic
	acid additions	
Name	Miss Piyatida Hussanodart	Student ID 6033330223
Project adviser	Dr. Sumeth Wongkiew	
Department	Environmental Science	
Academic year	2020	

Accepted by Department of Environmental Science, Faculty of Science, Chulalongkorn University in Partial Fulfillment of the Requirements for the Degree of Bachelor of Science.

Head of Department of Environmental Science

(Assistant Professor Pasicha Chaikaew, Ph.D.)

PROJECT COMMITTEE

tion dam.

Chairman

(Associate Professor Nuta Supakata, Ph.D.)

Committee

(Assistant Professor Pasicha Chaikaew, Ph.D.)

AINO DOBIND

Project Advisor

(Sumeth Wongkiew, Ph.D.)

หัวข้อ	การประเมินความเข้มข้นของไนโตรเจนในไปโอโพนิกส์ภายใต้การเติมกรดอะซิติก			
โดย	นางสาว ปิยะธิดา หัสโนดาต	รหัสประจำตัวนิสิต 6033330223		
อาจารย์ที่ปรึกษ	าดร. สุเมธ วงศ์เขียว			
ภาควิชา	วิทยาศาสตร์สิ่งแวดล้อม			
ปีการศึกษา	2563			

บทคัดย่อ

ระบบไปโอโพนิกส์เป็นการทำงานร่วมกันระหว่างการปลูกผักแบบไฮโดรโพนิกและของเสียอินทรีย์ ซึ่ง ในระบบสามารถหมุนเวียนธาตุไนโตรเจนจากการใช้ปุ๋ยชีวภาพ ในระบบไบโอโพนิกส์มีจุลินทรีย์ที่สามารถ เปลี่ยนสารอินทรีย์ให้อยู่ในรูปที่พืชสามารถใช้งานได้ การเปลี่ยนรูปไนโตรเจนในไบโอโพนิกส์มีความสำคัญ ้อย่างยิ่งต่อประสิทธิภาพของพืชในการนำไนโตรเจนไปใช้ในการเจริญเติบโตในระบบไบโอโพนิกส์และลดการ ในการศึกษานี้ได้มีการศึกษาชนิดของแบคทีเรียที่เชื่อมโยงกับการเปลี่ยนรูปของ ปล่อยของเสียสู่สิ่งแวดล้อม ้ในโตรเจนโดยการวิเคราะห์กลุ่มชุมชนจุลินทรีย์ ด้วยวิธี Next-Generation Sequencing ระบบไบโอโพนิกส์นี้ ้ได้นำผักกรีนคอสมาเพาะปลูก (14 ต้นต่อระบบ) และใช้ปุ๋ยมูลไก่ 500 กรัมต่อระบบ เพื่อเป็นแหล่งอาหารของ พืช การทดลองได้ทำการเติมกรดอะซิติก (5% w/v) สำหรับระยะที่ 1 (กรดอะซิติก 0 มล. เทียบกับกรดอะซิติก 700 มล.) และระยะที่ 2 (กรดอะซิติก 350 มล. เทียบกับกรดอะซิติก 1,050 มล.) ระยะที่ 3 (กรดอะซิติก 0 มล. 350 มล. 700 มล. และ 1,050 มล.) จากการศึกษาพบว่าการเติมกรดอะซิติกในระบบไบโอโพนิกส์ไม่มีมีผลต่อ ประสิทธิภาพของพืชในการนำไนโตรเจนไปใช้ แต่ในแง่ของการเจริญเติบโตของพืช พบว่าระบบที่ไม่มีการเติม กรดอะซิติกทำให้พืชเจริญเติบโตดีที่สุด นอกจากนี้ผลการวิจัยพบว่าระบบไบโอโพนิกส์มีค่าคุณภาพน้ำที่ดีต่อ พืชและจุลินทรีย์ในการเจริญเติบโต โดยค่าคุณภาพน้ำมีดังนี้ ค่าออกซิเจนละลายน้ำ, พีเอช, อุณหภุมิ, แอมโมเนียรวม, ไนไตรท์, ไนเตรท และน้ำหนักของพืชเมื่อมีการเติมกรดอะซิติก ค่าที่ได้เป็นดังนี้ 6.6 ± 0.3 mg/L, 7.7 ± 0.1, 29.4 ± 1.8 °C, 3.0±0.6 mgN/L, 2.4 ± 0.7 mgN/L, 2.6 ± 1.0 mg/L, 921.5 ± 358.5 กรัม (กรดอะซิติกเข้มข้น 0 มล.); 6.7 ± 0.2 mg/L, 6.3 ± 0.7, 28.8 ± 1.3 °C, 2.8 ± 1.0 mgN/L, 2.3 ± 1.3 mgN/L, 3.0 ± 1.4 mg/L, 545.0 ± 339.4 กรัม (กรดอะซิติกเข้มข้น 350 มล.); 6.1 ± 0.4 mg/L, 6.1 ± 1.0, 29.5 ± 1.9 °C, 3.1 ± 1.3 mgN/L, 2.5 ± 1.6 mgN/L, 3.0 ± 1.5 mg/L, 402.5 ± 208.6 กรัม (กรดอะซิติก เข้มข้น 700 มล.); 6.9 ± 0.2 mg/L, 5.0 ± 0.3, 28.7 ± 1.4 °C, 2.6 ± 1.9 mgN/L, 3.9 ± 1.9 mgN/L, 3.0 ± 2.2 mg/L, 338.0 ± 299.8 กรัม (กรดอะซิติกเข้มข้น 1050 มล.) ตามลำดับ ซึ่งพบว่าการเติมกรดอะซิติก ส่งผลที่ลดประสิทธิภาพการใช้ในโตรเจน และการเติมกรดไปรบกวนการเจริญเติบโตของพืช นอกจากนี้ยัง ศึกษาพบกลุ่มของแบคทีเรียที่มีผลต่อวัฎจักรไนโตรเจนในระบบไบโอโพนิกส์ ดังนี้ แบคทีเรียกลุ่ม Xanthobacteraceae มีหน้าที่ในการเปลี่ยนก๊าซไนโตรเจนให้กลายเป็นแอมโมเนียรวมโดยผ่านกระบวนการ ิตรึงในโตรเจน แบคทีเรียกลุ่ม Lentimicrobium และ Rhodobacteraceae เปลี่ยนแอมโมเนียรวมให้เป็นไน ไตรท์ด้วยกระบวนการแอมโมเนียออกซิเดชั่น แบคทีเรียกลุ่ม Nitrosomonadaceae และ Proteobacteria เปลี่ยนในไตรท์ให้เป็นในเตรท ด้วยกระบวนการในไตรท์ออกซิเดชั่น และแบคทีเรียกลุ่ม Denitratisoma และ Microscillaceae ทำการเปลี่ยนในเตรทให้กลับสู่รูปก๊าซไนโตรเจนผ่านกระบวนการดีในตริฟิเคชั่น ดังนั้น การศึกษาทำให้ทราบว่าไปโอโพนิกส์มีประสิทธิภาพในการหมุนเวียนธาตุอาหารจากปุ๋ยอินทรีย์โดยมีกรดอะ ซิติกไปลดการเจริญเจิบโตของพืช

คำสำคัญ: กรดอะซิติก, กลุ่มจุลินทรีย์, ไบโอโปนิกส์, ปุ๋ยมูลไก่, ไนโตรเจน

Project title	Evaluation of nitrogen concentrat acid additions	ions in bioponics under acetic
Student name	Miss Piyatida Hussanodart	Student ID 6033330223
Project advisor	Dr. Sumeth Wongkiew	
Department	Environmental Science	
Academic year	2020	

Abstract

The bioponic system is a combination between hydroponic vegetable cultivation and organic waste. The system can circulate nitrogen elements from the use of bio-fertilizers. In bioponic systems, there are microorganisms that can convert organic matter into a usable form of plants. Nitrogen transformation in bioponics is critical to the plant efficiency in utilizing nitrogen for growth in bioponic systems and reducing emissions to the environment. In this study, bacterial species linked to nitrogen transformation was studied by analyzing the microbial community groups using Next-Generation Sequencing. 14 plants per system) and 500 grams of chicken manure were used as a food source for plants. The system was added to acetic acid (5% w/v) for Phase I (0 ml acetic vs 700 ml acetic acid) and Phase 2 (350 ml acetic vs. Acetic acid 1050 ml.) Phase 3 (acetic acid 0 ml. 350 ml. 700 ml. and 1,050 ml.) From this study, it was found that adding acetic acid to the bioponic system had negative effect on the plant efficiency of nitrogen utilization and also plant growth. It was found that the system without the addition of acetic acid gave the best plant growth. In addition, the results of the research showed that the bioponic system had good water quality for plants and microorganisms for growth. The water quality parameters were dissolved oxygen, pH, temperature, total ammonia, nitrite, nitrate and plant weight. The values were as follows: 6.6 ± 0.3 mg /L, 7.7 ± 0.1, 29.4 ± 1.8 °C, 3.0 ± 0.6 mgN/L, 2.4 ± 0.7 mgN/L, 2.6 ± 1.0 mgN/L, 921.5 ± 358.5 g (acetic acid concentration 0 ml); 6.7 ± 0.2 mg/L, 6.3 ± 0.7, 28.8 ± 1.3 °C, 2.8 ± 1.0 mgN/L, 2.3 ± 1.3 mgP/L, 3.0 ± 1.4 mgN/L, 545.0 ± 339.4 g (acetic acid concentrate 350 ml); 6.1 ± 0.4 mg/L, 6.1 ± 1.0, 29.5 ± 1.9 °C, 3.1 ± 1.3 mgN/L, 2.5 ± 1.6 mgN/L, 3.0 ± 1.5 mgN/L, 402.5 \pm 208.6 g (acetic acid concentration 700 ml); 6.9 \pm 0.2 mg/L, 5.0 \pm 0.3, 28.7 \pm 1.4 °C, 2.6 \pm 1.9 mgN/L, 3.9 ± 1.9 mgN/L, 3.0 ± 2.2 mgN/L, 338.0 ± 299.8 g (acetic acid concentration 1050 ml) respectively, which showed that adding acetic acid had a negative effect on nitrogen utilization efficiency. Also, the addition of acid reduced plant growth. In addition, groups of bacteria such as Xanthobacteraceae have been found to influence the nitrogen cycle in the bioponic system. It is responsible for the conversion of nitrogen gas to total ammonia through nitrogen fixation process. Groups of bacteria Lentimicrobium and Rhodobacteraceae converted total ammonia to nitrite with ammonia oxidation process. This study found groups of bacteria Nitrosomonadaceae and Proteobacteria (converting nitrite into nitrate with nitrite oxidation process) and bacterial groups *Denitratisoma* and *Microscillaceae*, which are responsible for process that nitrate is converted back to nitrogen gas through denitrification process. Therefore, the study showed that bioponics was effective in the nutrient circulation from organic fertilizers; however, high concentration and loading rate of acetic acid could inhibited plant growth.

Keywords: Acetic acid, Bioponics, Chicken manure, Nitrogen transformation, Microbial community

ACKNOWLEDGEMENTS

First of all, this research would not have been achievable without the kind support and guidance. I take opportunity to express my sincere thanks to all of them.

I would like to express my sincere gratitude to my advisor, Dr. Sumeth Wongkiew, Ph.D., who kindly gave the assistance in every step of this project. Without his guidance, this project would not have been completed.

I am thankful to the research committee, Associate Professor Nuta Supakata, Ph.D. and Assistant Professor Pasicha Chaikaew, Ph.D. for the kindness and valuable suggestions.

I would like to thank my laboratory colleagues, Miss Benchamart Khumsub for our team work and assistance in measurement processes.

My thanks also go to the Department of Environmental Science, Faculty of Science for research facilities and their supports from all staffs.

Finally, I would like to express my gratitude for my family for the all support and encouragement throughout my year of study. I am so grateful to have such an incredible family. Thank you.

Piyatida Hussanodart

CONTENTS

F	Page
ABSTRACT (THAI)	i
ABSTRACT	iii
ACKNOWLEDGEMENTS	V
CONTENTS	vi
LIST OF TABLES	…viii
LIST OF FIGURES	ix
CHAPTER 1 INTRODUCTION	
1.1 Overviews	1
1.2 Research Objectives	3
1.3 Expected Outcomes	3
CHAPTER 2 LITERATURE REVIEWS	
2.1 Theory	
2.1.1 Effects of pH in nutrient availability	4
2.1.2 Composting and its characteristics	4
2.1.3 Biofilters and grow beds	
2.1.4 Nitrogen assimilation by plant and nitrogen	7
2.2 Relevant systems	
2.2.1 Hydroponics and aquaponics	8
CHAPTER 3 MATERIALS AND METHODS	
3.1 Systems setup	9
3.2 Experimental design	10

CONTENTS (continue)

	Page
3.3 Laboratory Analysis	
3.3.1 Water samples	13
3.4 Microbial methods	14
3.5 Statistical Analysis	14
CHAPTER 4 RESULTS AND DISCUSSION	
4.1 Bioponic system performance	15
4.2 Nitrogen transformations	
4.2.1 Total ammonia nitrogen (TAN)	19
4.2.2 Nitrite (NO ₂ -)	19
4.2.3 Nitrate (NO ₃ ⁻)	19
4.3 Bacterial community in bioponic systems	21
4.4 Linking nitrogen transformations to microbial community	23
CHAPTER 5 RESEARCH CONCLUSIONS	
5.1 Conclusions	37
5.2 Research Suggestions	37
REFERENCES	38
RESEARCHER PROFILES	43

LIST OF TABLES

	Page
Table 3.1 Experimental design	12
Table 4.1 Water Quality parameters (nitrogen and DO concentrations, and TAN, NO_2^- , NO_2^-)) ₃ ⁻
concentrations) in bioponic systems	17
Table 4.2 Taxonomic affiliation at family level of the bioponic system (plant roots)	25
Table 4.3 Taxonomic affiliation at family level of the bioponic system (sediment)	31

LIST OF FIGURES

	Page
Figure 2.1 Chicken manure	5
Figure 2.2 Nutrient Film Technique (NFT)	6
Figure 2.3 Biological nitrogen cycle	8
Figure 3.1 Diagram of a floating-raft bioponic system performed in this research	9
Figure 3.2 Diagram of experiments	11
Figure 4.1 Variations of TAN, nitrite, and nitrate with phase1, phase2 and	
phase3 on bioponic system	18
Figure 4.2 Taxonomic affiliation at family level of the bioponic system (sediment and p	olant
roots). Comparisons were made by grouping indicated by a,b	22

CHAPTER 1 INTRODUCTION

1.1 Overviews

Wastewater containing residuals high concentrations of nitrogen can cause oxygen depletion and eutrophication in the receiving water bodies (Calone et al. 2019). Bioponics is a way to utilize organic residue especially manures (e.g., chicken manure) as a source of fertilizer for vegetables in a recirculating system. Bioponics is a controlled growing system in which plants in growing media take up nutrients from plant-based, animal-based and mineral natural substances released by the biological activity of microorganisms (Fang & Chung, 2017). Bioponics consists of two main parts namely grow bed and biofilter, supporting each other with microorganisms living in both plant roots in grow bed and manure zone in biofilter. In plant roots and biofilter, microorganisms change ammonia to nitrite and nitrate, respectively. Microorganisms help to maintain nitrogen and solubilize nutrients for vegetables grow. In the biofilter of bioponics, organic fertilizers (e.g., organic compost, chicken manure) are degraded by the microbes and then continuously release nutrients (e.g., nitrogen and phosphorus) for plant uptake in grow beds. A biofilter is necessary for bioponics. Biofilter also remove suspended solids and keeps plant microbe ecosystems.

A key advantage of bioponics is the symbiotic relationship between the plants and the microorganisms of the horticultural and biofilter systems, respectively, which can be connected through the recirculation of the water flow. The degradation of organic manure can provide nutrients for the plant growth in the horticultural one, whereas plants, in turn, clean and filter the water that can be reused back to leach nutrient in biofilter and release nutrient over and over again. This symbiotics depends on the action of two different groups of bacteria, namely ammonia and nitrite oxidizing bacteria (Wongkiew, Hu, et al. 2017). These bacteria oxidize the ammonia and nitrites leached from layer of organic manure in biofilter to nitrates, which are easier to absorb by the plant roots (Rakocy et al., 2006). When an appropriate balance between the nitrogen generation by biofilter and the plants' nutrient uptake is achieved, nitrogen can be recovered from waste to vegetable highly efficiently.

Accordingly, the discharge of manure waste into the environment can be reduced by the application of bioponic systems.

Recently, there are studies about using compost mixed with animal manure applied with microorganisms in hydroponics and determining the impact of manure-based extracts on plant yield in hydroponics (Drozdz et al., 2020). Bio-fertilizer contains essential nutrients for plants, such as nitrogen and phosphorus. Bio-fertilizers made from chicken manure can be added as a nutrient source to bioponics systemic due to its high nutrient content.

The chemical composition of bioponic nitrogen is complex because of a large number of dissolved ions and organic substances resulting from the release of excretory compounds from waste in biofilter. The interaction between the main ions in solution can influence the chemical composition of bioponic nutrient solutions. Nitrogen is an essential element for plants in bioponics, as it is used as an indicator to evaluate the nutrient efficiency of bioponic systems. Nitrogen is a macronutrient that plants use in many production enzyme, cell structure and plant biomass. In bioponics, organic nitrogen in the organic compost is degraded to form ammonia nitrogen (NH_4^+). The ammonia nitrogen is converted to nitrite (NO_2^-) to nitrate (NO_3^-)) via nitrification process. Then, the nitrate is recycled as a fertilizer for plant growth in the hydroponic grow bed (Wongkiew, Hu, et al. 2017). The main process that transforms NH_4^+ to NO_3^{-} in the presence of oxygen is nitrification. Particularly in biofilters, a main a main pathway contributing to nitrogen loss due to anoxic condition in biofilter is denitrification, which converts both NO_3^- to NO_2^- , nitric oxide (NO) and finally to nitrogen gas (N₂) by denitrifying bacteria (denitrifiers) under anoxic condition (low dissolved oxygen conditions). As it can be seen, microorganisms are the important key that drives nitrification and denitrification in bioponic systems. Thus, concentrations of different forms of nitrogen and nitrogen transformations in bioponics could be affected by the microbial community, which could contribute to bioponic performance such as plant productivity.

pH was found to have effects on the uptake of nutrients by plant roots (Cerozi and Fitzsimmons 2016). Maintaining or regulating pH is critical to control nitrogen availability for plants. This is because the pH of the solution is a value that indicates the root's ability to absorb the nutrients contained in the plant nutrient solution. pH could increase the nitrogen solubilizing rate of manure in biofilters due to the increase in enzymatic reactions under an optimal pH. For example, microbial nitrification of ammonia to nitrite and nitrite to nitrate is optimized at pH 8.5, but plant nutrient uptake for many crop species is optimized near pH 6.0. Thus, pH in bioponics systems can be maintained at pH 7.0 to support the plant growth (Cerozi

and Fitzsimmons 2016). Normally, the pH of 5.8-7.0 should be maintained because it is a suitable range for the nutrients of various plants that can remain in solution. That plants can utilize effectively. However, there is no studies that demonstrate the positive or negative impacts of adding acids for maintain a certain pH level in bioponic systems. Adjustments to reduce pH can be made by adding additives to plant nutrient solutions such as sulfuric acid (H₂SO₄), nitric acid (HNO₃), hydrochloric acid (HCl) or acetic acid. Among them, acetic acid is the most possible to claim bioponics as organic production because acetic acid is weak acid which is organic acid, while the others are inorganic acid that are not used in organic productions (Cerozi and Fitzsimmons 2016).

Research on plant growth under acetic acid additions for bio-stimulation/inhibition of nitrogen concentration in bioponic systems is not widely evaluated. And no studies have been done on the addition of acids to enhance the efficiency of bioponic systems. Thus, the overarching goal of this study is to develop a compost-based bioponic system and evaluate the effects of adding acetic acid on nitrogen concentrations and microbial community under different acetic acid loading rates. Comparison of microbial communities under acetic acid addition and without acetic acid addition will be conducted. The finding could be helpful in recommendation an efficient bioponic systems by adding or not adding acetic acids.

1.2 Research Objectives

1.2.1 To evaluate nitrogen concentrations in bioponic systems under different acetic acid loading rates

1.2.2 To compare microbial community between bioponics with acetic acid addition and without acetic acid addition

1.3 Expected Outcomes

1.) Nitrogen concentrations and plant growth in bioponics system at different acetic acid loading rates.

2.) Recommendations to grow organic vegetables in bioponics by adding acetic acid.3.) Key microbes found in the bioponics system under the acetic acid addition and without acetic acid addition.

CHAPTER 2 LITERATURE REVIEWS

2.1.1 Effects of pH in nutrient availability

The pH in a solution is important for nitrogen uptake by plants because of the root's ability to absorb nutrients depends in pH levels. In the plant nutrient solution, the pH value of 5.8-7.0 should be maintained for efficient uptake by plants. The pH of the nutrient solution can change after plants exchanges ions. For example, pH can change when there is an absorption of nutrients in the nutrient solution at which. Plants release hydrogen (H⁺) and hydroxide (OH⁻) from the roots into a nutrient solution, causing the pH to change. Absorption of negative ions or anions such as nitrates (NO3⁻), sulfates (SO₄²⁻), phosphates (PO₄³⁻) will release hydroxide (OH⁻) into nutrient solution. Positive electric charges or cations (cations) such as calcium (Ca²⁺), magnesium (Mg²⁺), potassium (K⁺), ammonium (NH₄⁺) will release hydrogen (H⁺) into nutrient solutions. Plant nutrient solution already has a positive electric charge or cation than the value of anion. Thus, the pH will decrease after plants absorb positively-charged nutrient solution. For some nutrients that plants need to use in large quantities, nitrogen (nitrogen, N), which is supplied in the forms of nitrates (NO₃⁻) and ammonium (NH₄⁺), the ratio of these substance must be carefully considered because it has a great influence on the change in pH and utilization of plants.

2.1.2 Composting and its characteristics

Aerobic composting is an effective approach for the treatment of livestock Manure. Animal manure is rich in organic matter, and manure can be fully utilized by microorganisms, resulting in stable products that are beneficial to the growth of plants. However, about 10% of the nitrogen can be emitted into the atmosphere as N₂O during the process of aerobic composting (Wu et al., 2012). Animal manure is a valuable resource, which contains a lot of nutrients including nitrogen, phosphorus, and organic matter (Drozdz et al., 2020). Aerobic composting is an effective way to reduce, render harmless and recycle husbandry manure, which could sufficiently convert manure into organic fertilizer, and has been causing international attention (Kong et al.,2018; Awasthi et al., 2020).

Chicken manure is the feces of chickens used as an organic fertilizer. Of all animal manures, and it has the highest amount of nitrogen, phosphorus, and potassium. Chicken manure consists of both organic and inorganic forms of the plant nutrients. Nitrogen nutrient occurs as ammonia and uric acid. The uric acid converts to urea, the urea rapidly decomposes to ammonia gas, which causes the strong offensive odor. Phosphorus is primarily organic and becomes available as the manure decompose. Chicken manure are rich in nutrients, such as 18.7% crude protein, 2.5% adipose, 13% ash content, 11% carbohydrate and 7% fiber, including 2.34%, nitrogen, 2.32% phosphorus and 0.83% potassium (Molaey et al. 2018).



Figure 2.1 Chicken manure (<u>https://www.agrifarming.in/chicken-manure-composting-process-benefits</u>).

2.1.3 Biofilters and grow beds

Biofilters are one of the popular methods for treatment of nitrogen waste in wastewater systems. Several microbes perform microbial activities such as organic degradation process, nitrification process, and denitrification process. Nitrification is functioned by nitrifying bacteria under aerobic condition, and denitrification is functioned by denitrifying bacteria under anoxic condition. Organic degradation is functioned by heterotrophic bacteria both in aerobic and anaerobic condition. These bacteria grow and attached on biological filter material (Nelson, 2008).

In order to stimulate bacteria to grow in sufficient quantities in biofilter to fully react, organic additions (such as adding acetic acid) need to be added as a source of carbon for the bacteria. In the event that the concentration of the carbon source in the wastewater is insufficient for the denitrification process. There must also be a control of pH or acid/base

addition over the operating time. To achieve a complete satisfied process and output, the control and regulation of acid-base addition in a certain range could be applied.

There several applications of plants for the treatment of organic matter and nutrients, especially nitrogen and phosphorus, in wastewater. Growing plants for nutrient removal in wastewater or waste stream is the method that has been widely popular because it is a treatment process that uses less energy and is environmentally friendly. Grow bed supplied with nutrients (bio-augmentation) including nitrogen compounds such as ammonia or nitrate is the way to treat the wastewater with simultaneous production of plants especially vegetables. This allows the primary nutrient for plants to absorb these substances for use in growth. In addition, nitrifying bacteria that live in hydroponic growing troughs and coexist with plant roots function as a biological filtration system. By converting ammonia into nitrate keeping the water clean enough to be reused and recirculated in the systems. The wastewater is be treated. Farmers can also find vegetables that are grown as an additional income.

The Nutrient Film Technique (NFT) system (Figure 2.2). It is another technique that has received much attention, with the principle that plant roots are immersed in tubular channels with pots supporting the roots that are slope-adjusted. Approximately 2 percent of the plant nutrient solution must be pumped from the plant nutrient solution storage tank, letting water flows into a thin sheet through the plant roots, the roots receive adequate oxygen. At the end of the trough, there will be a trough supporting the used plant nutrient solution to the tank for reuse (Saijai et al., 2016).

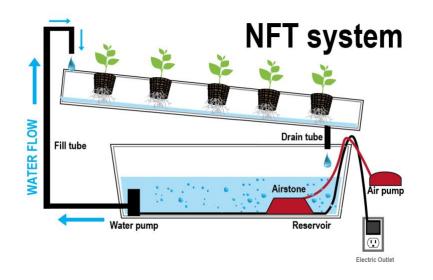


Figure 2.2 Nutrient Film Technique (NFT) (Available from: <u>http://greenbookpages.com</u>)

2.1.4 Nitrogen assimilation by plant and nitrogen transformations by microbes

Plants absorb nitrogen from the soil and water in the form of nitrate (NO₃⁻) and ammonium (NH_4^+). In aerobic environment where nitrification can occur, nitrate is usually the predominant form of available nitrogen that is absorbed by plants. However, this is not always the case as ammonia can predominate in flooded and anaerobic conditions. Plant roots themselves can affect the abundance of various forms of nitrogen by changing the pH and secreting organic compounds or oxygen. This influences microbial activities like the interconversion of various nitrogen species, the release of ammonia from organic matter in the sediments and organic matter and the nitrogen transformations of nitrifying and denitrifying bacteria. For plant growth, nitrate reduction is carried out in two steps in plant after absorption of nitrogen from soil and nutrient solutions. Nitrate is first reduced to nitrite (NO_2^{-}) in the cytosol by nitrate reductase using NADH or NADPH. Nitrite is then reduced to ammonia in the chloroplasts (in roots) by a ferredoxin dependent nitrite reductase. In photosynthesizing tissues, it uses an isoform of ferredoxin (Fd1) that is reduced by photosystem I while in the root it uses a form of ferredoxin (Fd3) that has a less negative midpoint potential and can be reduced easily by NADPH. In non-photosynthesizing tissues, NADPH is generated by glycolysis and the pentose phosphate pathway (Wongkiew, Hu, et al. 2017).

In bacteria, heterotrophs (organic carbon utilizers) assimilate ammonium and nitrate in the present of organic carbon for cell growth, and turn into cells, that reduce the nitrogen availability for plant uptake. Nitrifying microorganisms (autotrophs, inorganic carbon utilizers) in biofilters is essential to steadily oxidize ammonium and nitrite to nitrate. Nitrifying bacteria assimilate lower ammonium amount to their cells in comparison to heterotrophs. High concentration of heterotrophs in biofilters drastically lowers the dissolved oxygen (DO) and promotes anoxic condition, which causes denitrification and nitrogen loss via N₂. DO decreases in biofilters and around the root zone of plants due to the activities of aerobic microorganisms (e.g., nitrifiers and heterotrophs). Therefore, several nitrogen forms and DO affects nitrification efficiency, nitrogen emissions, and nitrogen availability for plant uptake (Wongkiew, Hu, et al. 2017).

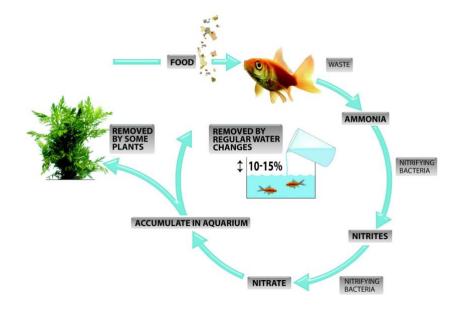


Figure 2.3 Biological nitrogen cycle (Available from: https://www.kingbritish.co.uk/blog/2015/10/what-is-the-nitrogen-cycle)

2.2 Relevant systems: Hydroponics and aquaponics

Hydroponics is the cultivation of plants without using soil. Hydroponic flowers, herbs, and vegetables are planted in inert growing media and supplied with nutrient-rich solutions, oxygen, and water. This system fosters rapid growth, stronger yields, and superior quality. When a plant is grown in soil, its roots are perpetually searching for the necessary nutrition to support the plant. If a plant's root system is exposed directly to water and nutrition, the plant does not have to exert any energy in sustaining itself. The energy the roots would have expended acquiring food and water can be redirected into the plant's maturation. As a result, leaf growth flourishes as does the blooming of fruits and flowers. Aquaponics is a sustainable method of raising both fish and vegetables. It is popular with individuals, entrepreneurs, educators, missions and governments. Furthermore, with this type of indoor farming, you grow substantially more food with less water, land and labor than traditional agriculture (Duarte et al. 2019).

CHAPTER 3 MATERIALS AND METHODS

3.1 Systems setup

The experiment operated at a terrace of the General Science building, Department of Environment Science, Faculty of Science, Chulalongkorn University. Nutrient film technique (NFT) bioponic systems were used as grow beds for this research (Figure 3.1). A bioponic system consisted of one recirculating tank for aeration and recirculation water (~18 liters), one upflow biofilter (~18 liters), and two-channel grow bed (14 plants per one bioponic system) (Figure 3.1). Dry chicken manure was applied in the biofilter and was used as a nutrient source for the systems because chicken manure had high concentrations of phosphorus, nitrogen and organic carbon, which are essential or plants and microbes (Ravindran et al., 2017). Cos Lettuce (*Lactuca sativa*), aka Cesar salad, was used as tested vegetables in this study. Cos Lettuce is one of the most popular fresh organic vegetables (Demir, 2019). Biochemical filter pad was use to increase surface area for microbial attachment in the up-flow biofilter. The bioponic systems were operated in duplicate (n=2).

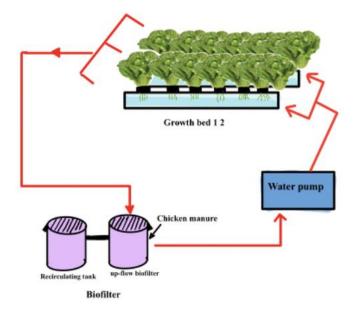
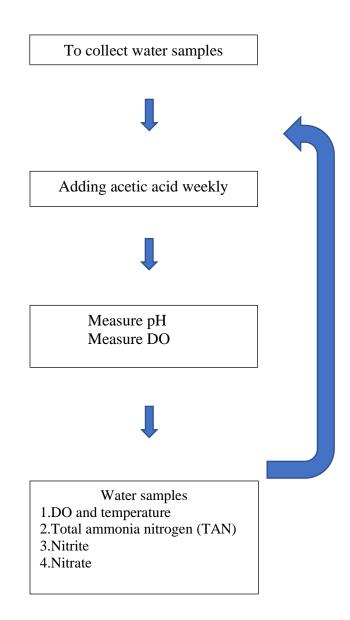


Figure 3.1 Diagram of a floating-raft bioponic system performed in this research.

3.2 Experimental design

For this study, there were 3 experimental runs of NFT bioponic systems (14 lettuces) by planting 3 times. After seed germination for about 1 weeks, plants were transferred to grow bed of bioponics (14 plants per system). Each plant cycle in bioponics required 5 weeks. At the beginning of each phase, 500 grams chicken manure compost per system were added with acetic acid (5% w/v) for phase 1 (0 mL acetic acid vs. 700 mL acetic acid, n =2) and phase 2 (350 mL acetic acid vs. 1050 mL acetic acid, n =2), phase 3 (acetic acid of 0, 350, 700 and 1050 mL, n =1). Water samples were collected every week. Each experiment was conducted in duplicate (n=2) with chicken manure 500 grams.



Ţ

Collect fertilizer and plant samples.

Dry the chicken manure by applying the fertilizer to the sun and into the oven.

Ţ

Weighing chicken manure before and after

Figure 3.2 Diagram of experiments

Table 3.1 Experimental design

Weekly acetic acid	Experiment 1	Experiment 2	Experiment 3
Dose 1	0	350	0
(mL acetic acid)			
Dose 2	700	1050	350
(mL acetic acid)			
Dose 3	0	350	700
(mL acetic acid)			
Dose 4	700	1050	1050
(mL acetic acid)			

Calculation

1. The mass balance of N in bioponics

$$C_{N}M_{c} = (C_{TAN} + C_{NO2-N} + C_{NO3-N})V + N_{plant} + N_{gas} + N_{precp}$$
(1)

Where, C_{TAN} , C_{NO2-N} , and C_{NO3-N} are the concentrations of TAN, NO_2 -N, and NO_3 -N in recirculating water (g N/L), respectively; V is the volume of recirculating water (L); N_{plant} is the average N assimilated in plants at harvest (g N), respectively; T is the production duration (days); and N_{gas}/T is the rate of N loss (g N/day) via denitrifcation, respectively (Cerozi and Fitzsimmons, 2017; Wongkiew et al., 2017).

2. Nitrogen use effectively efficiency (NUE) in bioponics

$$NUE = \frac{Nplant}{Cn \cdot Mc \cdot T}$$
(2)

Where, C_N is the fractions of N in chicken manure solutions (g N/L), respectively; M_c is the chicken manure application rate (L/day); T is the production duration (days); N_{plant} and is the average N assimilated by plants at harvest (g N), respectively.

3.3 Laboratory Analysis

Water samples

1. DO and temperature

DO and temperature in bio-fertilizer tanks were monitored using the DO meter.

2. Total ammonia nitrogen (TAN)

Ammonia nitrogen was analyzed weekly using a nesslerization method, were calculated based on linear equation (y = mx + c) from a standard curve generated at the 410 nm. The equations can be obtained from a linear standard graph that is generated from series of standard dilution.

3. Nitrite (NO_2^{-})

Nitrite nitrogen concentrations were analyzed weekly using a colorimetric method, calculated based on linear equation (y = mx + c) from a standard curve generated at the 543 nm. The equations can be obtained from a linear standard graph that is generated from series of standard dilution.

4. Nitrate (NO₃⁻)

Nitrate nitrogen concentrations were analyzed weekly using a colorimetric method, calculated based on linear equation (y = mx + c) from a standard curve generated at the 410 nm. The equations can be obtained from a linear standard graph that was generated from series of standard dilution.

3.4 Microbial methods

Microbial community analyses were analyzed by next-generation sequencing (NGS, Illumina sequencing platform) targeting 16S rRNA genes (V3-V4 region), which were specific for each microbial genus. The relative abundances of microorganisms were calculated based on sequence reads from NGS data and used Greengenes database 13.8 for taxonomy classification. The microbial samples were analyzed using QIIME2 software by Omics Center, Faculty of Science, Chulalongkorn University. Microbial samples were taken from plant roots and sediment of chicken manure at the end of phase 1 to compare the microbial community between acid (loading rate = 700 mL/week) and control conditions.

3.5 Statistical Analysis

Statistical analyses were carried out using T-test (between two groups, α =0.05) with in each phase for making comparison of mean and for identifying significant difference (p < 0.05)

CHAPTER 4 RESULTS AND DISCUSSION

4.1. Bioponic system performance

The bioponic systems under acetic acid additions in closed recirculation hydroponic systems had a good performance. Bioponic systems from phases 1 to 3 worked at effective performance after adding the right amounts of acetic acid (350 – 700 mL) but decreased in growth rate. The plants grew effectively and had suitable weight (635 – 696 g/14 plants). The water in bioponic system had high dissolve oxygen (DO) concentration (6.1-6.9 mg/L) and warm temperature (28.7 – 30.9°C). Total ammonia nitrogen, nitrite, and nitrate concentrations were sufficient for the plant growth (Table 4.1). Overall, no significant difference of nitrogen concentrations was found when comparing two conditions within each phase by t-test, alpha = 0.05. However, the results in Table 4.1 show that NUE and plant growth decreased with the increase in acetic loading rates although significant difference was not found, suggesting that more replications (or more repeats of experiments) should be conducted to reduce the uncertainty or unexpected biological interferences. However, phase 3, which is a re-check phase, shows the confirmation that plant growth and NUE were negatively affected by the increase of acetic loading rates, which supported the results of phases 1 and 2.

In phases 1, the bioponic systems in this study showed bioponics with acetic acid addition (700 mL) and bioponic system without acetic acid addition (0 mL). From Table 4.1, bioponic system without acetic acid addition (0 mL) was found that TAN, nitrite and nitrate concentrations were 3.0 ± 0.6 mgN/L, 2.4 ± 0.7 mgN/L and 2.6 ± 1.0 mgN/L, respectively. And bioponic system with acetic acid addition (700 mL) was found that TAN, nitrite and nitrate concentrations were 3.1 ± 1.3 mgN/L, 2.5 ± 1.6 mgN/L and 3.0 ± 1.5 mgN/L, respectively. These results showed that nitrogen transformations under acetic acid additions better than the acid-free condition. Water quality parameters such as TAN, nitrite and nitrate concentrations in the bioponic systems were within the recommended range for effective nitrification and plant growths. The temperature in the bioponics ranged 29.4 – 29.5 °C.

In phases 2, the bioponic systems in this study showed bioponic system with acetic acid addition 350 mL and 1050 mL. From Table 4.1, bioponic system with acetic acid addition (350 mL) was found that TAN, nitrite and nitrate concentrations were $2.8 \pm 1.0 \text{ mgN/L}$, $2.3 \pm 1.3 \text{ mgN/L}$ and $3.0 \pm 1.4 \text{ mgN/L}$, respectively. And bioponic system with acetic acid addition (1050 mL) was found that TAN, nitrite and nitrate concentrations were $2.6 \pm 1.9 \text{ mgN/L}$, $3.9 \pm 1.9 \text{ mgN/L}$ and $3.0 \pm 2.2 \text{ mgN/L}$, respectively. These results showed that the addition of acetic acid at concentrations of 700mL and 1050 mL did not differ significantly in terms of water quality. But they differ clearly in terms of plant weight and NUE although they did not significantly different after performing t-test at level of confidence at 95% or significant level alpha of 0.05. Due to the excessive addition of acid, the value of too low (unsuitable) pH affected the growth of plants.

In phases 3 (checking phase), the bioponic systems in this study showed bioponic system with acetic acid addition 0 mL, 350, 700 and 1050 mL. From Table 4.1, bioponic system without acetic acid addition (0 mL) was found that TAN, nitrite and nitrate concentrations were $3.7 \pm 0.8 \text{ mgN/L}$, $2.0 \pm 0.5 \text{ mgN/L}$ and $5.4 \pm 2.7 \text{ mgN/L}$, respectively. Bioponic system without acetic acid addition (350 mL) was found that TAN, nitrite and nitrate concentrations were $3.6 \pm 0.9 \text{ mgN/L}$, $6.7 \pm 9.2 \text{ mgN/L}$ and $5.0 \pm 1.1 \text{ mgN/L}$, respectively, bioponic system without acetic acid addition (700 mL) was found that TAN, nitrite and nitrate concentrations were $3.9 \pm 0.8 \text{ mgN/L}$, $2.7 \pm 2.4 \text{ mgN/L}$ and $4.9 \pm 1.8 \text{ mgN/L}$, respectively. And bioponic system with acetic acid addition (1050 mL) was found that TAN, nitrite and nitrate concentrations were $2.9 \pm 0.9 \text{ mgN/L}$, $3.2 \pm 4.7 \text{ mgN/L}$ and $6.9 \pm 2.2 \text{ mgN/L}$, respectively. These results showed that the addition of acetic acid at concentrations of 0 mL, 350 mL, 700 mL and 1050 mL did not differ significantly in terms of water quality. But they differ clearly in terms of plant weight and NUE although they did not significantly different after performing t-test at level of confidence at 95% or significant level alpha of 0.05. Due to the excessive addition of acid, the value of too low (unsuitable) pH affected the growth of plants.

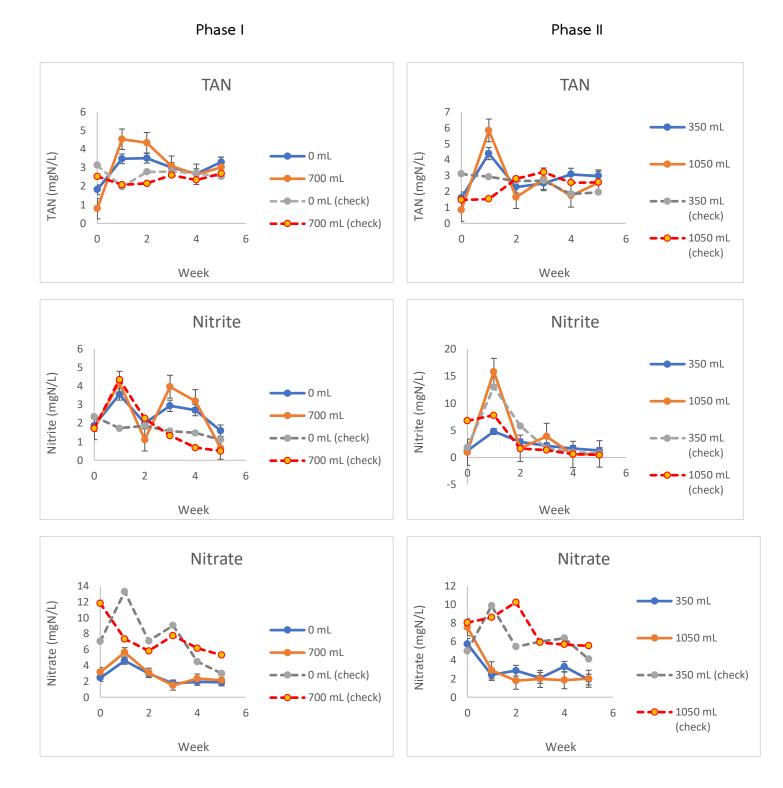
Table 4.1

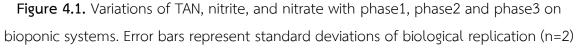
Water Quality parameters (nitrogen and DO concentrations and TAN, NO₂⁻, NO₃⁻ concentrations) in bioponic systems.

	Phase 1 (n= 12)		Phase 2 (n=12)		Phase 3 (check phase) (n=6)			
	0 mL	700 mL	350 mL	1050 mL	0 mL	350 mL	700 mL	1050 mL
TAN (mgP/L)	3.0 ± 0.6	3.1 ± 1.3	2.8 ± 1.0	2.6 ± 1.9	3.7 ± 0.8	3.6 ± 0.9	3.9 ± 0.8	2.9 ± 0.9
Nitrite (mgP/L)	2.4 ± 0.7	2.5 ± 1.6	2.3 ± 1.3	3.9 ± 1.9	2.0 ± 0.5	6.7 ± 9.2	2.7 ± 2.4	3.2 ± 4.7
Nitrate (mg/L)	2.6 ± 1.0	3.0 ± 1.5	3.0 ± 1.4	3.0 ± 2.2	5.4 ± 2.7	5.0 ± 1.1	4.9 ± 1.8	6.9 ± 2.2
рН	7.7 ± 0.1	6.1 ± 1.0	6.3 ± 0.7	5.0 ± 0.3	8.0 ± 0.3	6.8 ± 1.0	6.0 ± 1.6	5.2 ± 0.9
DO (mg/L)	6.6 ± 0.3	6.1 ± 0.4	6.7 ± 0.2	6.9 ± 0.2	6.5 ± 0.4	6.5 ± 0.2	5.8 ± 0.8	6.7 ± 0.3
Temp (deg C)	29.4 ± 1.8	29.5 ± 1.9	28.8 ± 1.3	28.7 ± 1.4	30.6 ± 1.8	30.9 ± 1.6	30.6 ± 1.7	30.7 ± 1.6
Plant wt. (g)	921.5 ± 358.5	402.5 ± 208.6	545.0 ± 339.4	338.0 ± 299.8	1194.0	696.0	635.0	522.0
NUE (%)	17.8 ± 7.0	7.0 ± 4.7	10.6 ± 6.5	6.6 ± 6.0	23.7	13.9	12.4	10.3

Note: No significant difference of nitrogen concentrations was found when comparing two conditions within each phase by t-test, alpha = 0.05.

4.2. Nitrogen transformations





4.2.1 Total ammonia nitrogen (TAN)

During the first week (phases 1, 2, 3) of cultivation in the bioponic system. TAN $(NH_3 + NH_4^+)$ concentrations from chicken manure compost were oxidized into nitrate and were accumulated in the recirculating water (Figure 4.1). Maximum TAN concentration in each phase reached 3.5, 4.8, 4.5 and 7.7 mgN/L for acetic acid concentration 0 mL, 350 mL, 700 mL, and 1050 mL, respectively. The plants in bioponics used ammonia for growth (Wongkiew, Hu, et al. 2017). This resulted in the reduced ammonia concentration after the maximum concentrations and rebounded and slightly increased from week 4 until the last week of planting (week 5) to 3.3 mgN/L, 2.9 mgN/L and 2.8 mgN/L in acetic acid concentration 0 mL, 700 mL and 1050 mL, respectively. However, TAN concentration of acetic acid concentration 350 mL continued to reach steady state until the last week of planting to 3.5 mgN/L. This was different from acetic acid concentration 0 mL, 700 mL and 1050 mL, which could be because some organic nitrogen compounds took about 4 weeks to mineralize to TAN, and there could be some variations of microbial degradations of TAN and organic nitrogen in the bioponics. The overall trend of acetic acid concentration 0 mL, 350 mL, 700 mL, and 1050 mL were similar to each other for week 0 to 1 (increase in TAN concentration), and the ammonia was detected at the highest concentrations in week 1. This can be explained by the slow growth and adaptation of bacteria in the bioponic system, resulting in a slow ammonia decomposition and rise of ammonia concentration during early week. Nitrifying bacteria (probably in the chicken manure compost) have a relatively slow growth rate, which commonly requires several weeks to establish colonies. It can also be observed that a gradual decrease in ammonia has occurred since week 4 due to the activity of ammonia oxidizing bacteria (Chahal et al. 2016).

4.2.2 Nitrite (NO₂⁻)

During the first week (phases 1, 2, 3) of cultivation in the bioponics system, the maximum nitrite concentrations (all found in week 1) were 3.3, 5.3, 4.2, and 15.8 mgN/L under acetic acid concentration 0 mL, 350 mL, 700 mL, and 1050 mL respectively, resulting in the nitrite decreasing continuously until the last week of harvest. The minimum nitrite concentrations in acetic acid concentration 0 mL and 350 mL were found at 1.5 and 1.2 mgN/L, respectively. However, nitrite concentration of acetic acid concentration decreased quickly from week 3 - 4 to the last week of planting (week 5), which is different from acetic acid

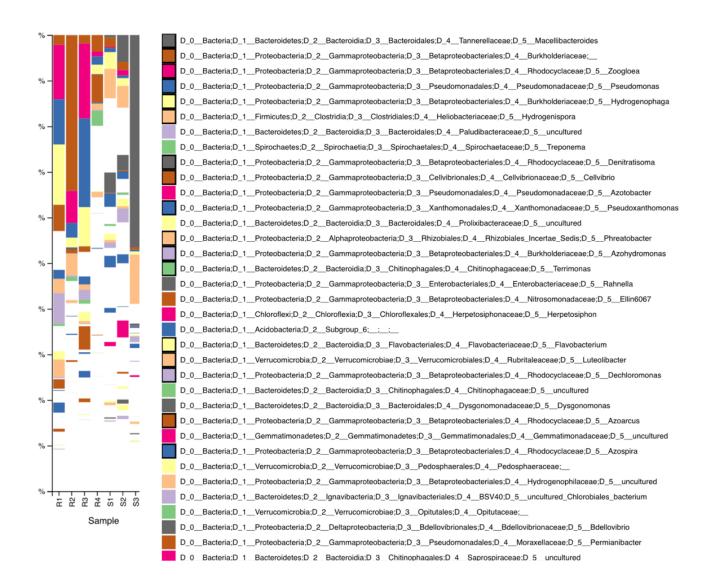
concentration 0 mL and 350 mL. Lower nitrite concentrations supported that plants provide root surface area to nitrifying bacteria for efficient nutrient utilization (Wu et al. 2021)

4.2.3 Nitrate (NO₃⁻)

During the first two weeks (phases 1, 2, 3) of cultivation in bioponics. Nitrate concentration in recirculating water increased over the entire operating time while the Cos lettuce continued to grow in the bioponic systems. From Figure 4.1, nitrate concentrations in the system increased up to 4.6, 9.8, 5.6 and 10.2 mgN/L under acetic acid concentration 0 mL, 350 mL, 700 mL, and 1050 mL, respectively, pointing out that microorganisms used nitrate to grow, but still acclimatized in the system (Wongkiew, Hu, et al. 2017). However, due to high nitrate uptake rate, nitrate concentrations decreased continuously from week 3 - 4 to the last week of planting with residual nitrate of 1.8, 4.1, 2.2 and 5.5 mgN/L under acetic acid concentration 0 mL, 350 mL, 700 mL, and 1050 mL respectively. As a result, the imbalance between nitrate generation under acetic acid additions and nitrate utilization by plants can be identified by the occurrence of nitrate accumulation.

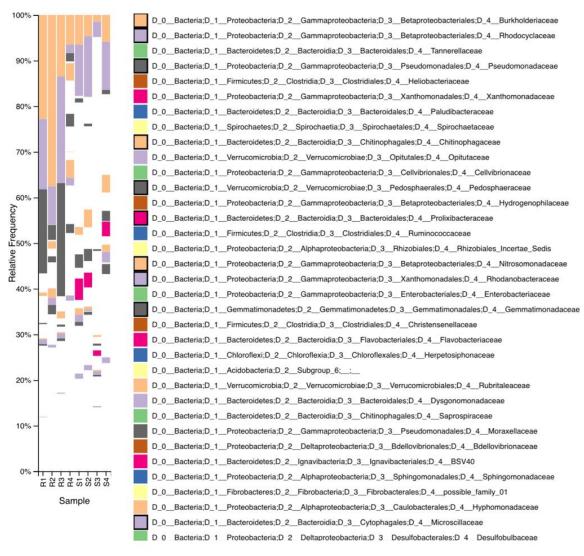
4.3. Bacterial community in bioponic systems

Plant roots and sediment (chicken manure) after planting harbored varieties and specific of microbial communities. Microbial diversities in the roots and sediment shared some similarity and difference in bioponic systems under acetic acid addition (concentration 0 mL, 350 mL, 700 mL, and 1050 mL) as shown in Figure 4.2. Linking to the nitrogen transformation, the microbial diversity suggested there were some connection among nitrogen transformations, unit components, and large groups of microorganisms in the bioponic systems.



(a)

21



(b)

Figure 4.2. Taxonomic affiliation at family level of the bioponic system (sediment and plant roots). Comparisons were made by grouping indicated by a,b

This study found the varieties of bacterial families. The dominant bacterial families in the plant roots were *Burkholderiaceae*, *Rhodocyclaceae*, *Pseudomonadaceae*, *Zoogloea*, *Pseudomonas* and *Hydrogenophaga*. Percent abundances are shown in Table 4.2. The dominant bacterial families in sediment were *Prolixibacteraceae*, *Burkholderiaceae*,*Rhodocyclaceae* and *Macellibacteroides*. *Prolixibacteraceae* were dominant family in sediment but not found in plant roots (Figure 4.2 (b)) of the bioponic system. Other research, such as aquaponic systems, has found that the diversity of different microbial communities is present, which is different from this bioponic study. This is because the nutrients and substrate were taken from different organic water sources, i.e. in this bioponics system, chicken manure compost was used while the other aquaponic soilless organic study system used the effluent from aquaculture. In addition, *Nitrospira spp.* as the dominant species, which were also found in aquaponics system (S. Wongkiew, Park, Chandran, & Khanal, 2018), but the bioponics found only a very small amount in this study (in systems control = 2.1 - 3.9 %, in system under acetic acid addition = 0.2-0.3%). It can be seen that when acid was added to the system, abundance percentage of bacteria that is important to the system was reduced. Therefore, when compared to relative abundance percentage of other bacteria in the bioponic system, *Nitrospira sp.* was considered to be of very low in abundance, but it was a significant bacteria genus (S. Wongkiew et al., 2018).

4.4. Linking nitrogen transformations to microbial community

The microbial community compositions in bioponics with the Cos lettuce (Lactuca sativa) showed high relative abundances of Nitrosomonadaceae (1.6 - 3.9 %), which were found in both plant roots and sediment of chicken manure. This microbial family is reported as nitrifying bacteria, one of a small group of aerobic bacteria (family Nitrobacteraceae) that use inorganic chemicals as an energy source. They are microorganisms that are important in the nitrogen cycle as converters of soil ammonia to nitrates, compounds usable by plants. The nitrification process requires the mediation of two distinct groups: bacteria that convert ammonia to nitrites (Nitrosomonas, Nitrosospira, Nitrosococcus, and Nitrosolobus) and bacteria that convert nitrites (toxic to plants) to nitrates (Nitrobacter, Nitrospina, and Nitrococcus) (M. Z. Wang et al. 2017). Bacteria were found to closely related to some types of denitrifying bacteria Phreatobacter (1.3-4.8 % abundance under control conditions, 1.1 – 3.1 % abundance the acid conditions) (H. Wu et al. 2021), Rhodocyclaceae (1.9-8.4 % abundance under control conditions, 15.4-23.3 % abundance under acid conditions) (Kämpfer et al. 2005) and Azohydromonas (0.2-0.3 % abundance under control conditions, 2.2 - 6.8 % abundance acid conditions) (Xie and Yokota 2005) had significant involvement nitrogen cycling in bioponics, with family involved in nitrate denitrification through to N₂ (Kämpfer et al. 2005). More roles related to nitrogen metabolisms and observed environments reported by other studies were in Table 4.2 - 4.3

Several studies also showed that the microorganisms found in this bioponics existed

in other biological systems. For example, *Rhodocyclaceae* was important and related to ammonium oxidizer organisms, was found in sewage treatment plants, rivers and plant root (Kämpfer et al. 2005). The *Nitrosomonadaceae* was found in pig manure and animal compost (M. Z. Wang et al. 2017). It is gram-negative microbe which might include the members of the genus *Nitrosomonas* that oxidizes ammonium ion into nitrite via nitrification called oxidizing ammonia and important in the nitrogen cycle (Hao and Xiao 2017). In addition, *Azohydromonas* was found in different habitats including rice and wastewater. This family are anaerobes capable of fermentative of metabolism (Zhang et al., 2020) and it was found in the recycled water (Wong et al., 2019), suggesting that there could be use nitrogen for their cell metabolisms or nitrogen-fixation and hydrogen-oxidization (Xie and Yokota 2005).

In summary, nitrogen transformation with microbial community in this study suggest that nitrogen is the most important inorganic nutrient for plants and microorganisms. Ammonia $(TAN = NH_3 \text{ and } NH_4)$ oxidation followed by nitrite oxidation (nitrification) is the process that transforms the TAN into nitrates, which is the form of nitrogen that the plants can uptake. The first reaction is oxidation of TAN to nitrite by ammonia oxidizing bacteria (AOB) represented by members of Betaproteobacteria (one of the phyla Proteobacteria) and Gammaproteobacteria. (Proteobacteria phylum) (Abed et al. 2020). The microbes responsible in ammonia oxidation were Lentimicrobium (Abed et al. 2020), and *Rhodobacteraceae* (Kämpfer et al. 2005). The second reaction is oxidation of nitrite (NO_2^{-}) to nitrate by nitrite-oxidizing bacteria (NOB). In the bioponics, Nitrosomonadaceae and Proteobacteria were found. Denitrification, which contribute to nitrogen loss (nitrate to nitrogen gas) process was carried out by bacteria in the bioponics such as were Denitratisoma (Luo et al. 2020) and Microscillaceae (Anderson et al. 2011) that change nitrate to dinitrogen gas. Furthermore, within these bioponics, Xanthobacteraceae bacteria could fix N₂ to TAN again called N_2 fixation process (Wongkiew, Hu, et al. 2017).

Table 4.2

Taxonomic affiliation at family level of the bioponic system (plant roots).

Name	Level	% abur	ndance	Sources	Role/Environment	References
		control	acid			
Burkholderiaceae	Family	6.5 – 37.6 %	13.5–22.7 %	Drinking water	Nitrogen fixation degrading toluene	(Huang et al. 2014)
Rhodocyclaceae	Family	1.9 – 8.4 %	15.4 –23.3%	Sewage treatment plants, rivers, and plant roots	Plant-associated nitrogen related to ammonium oxidizer organisms	(Kämpfer et al. 2005)
Pseudomonadaceae	Family	1.8 – 3.3 %	18.4 –24.8%	Closed circuit water systems	Creating a microbial biofilm layer on pipe and heat exchanger surfaces, causing a	(Finkmann et al. 2000)

				Drinking water	reduction in efficiency and flow	
					restrictions.	
					Sulphate Reducing Bacteria	
					(SRBs)'s metabolite	
					to produce sulfide under	
					clumps of bacteria	
					Degrading complex organic	
Chitinophagaceae	Family	1.6 - 3.8 %	0.7 – 1.5 %	Grassland soil	matters, such as chitin and	(D. Wang et al. 2019)
					cellulose, and showing eta -	
					glucosidase activity	
					Exists in the micro- bial flora in	
Pedosphaeraceae	Family	1.3 – 2.7 %	0.3 – 0.4 %	Soil and root	soil and rivers	(Salah et al. 2018)
				surface		
					Play an important role in	
					sediments	
					Resistant to environmental	
					changes and/or exogenous	
					invasions, allowing them to	

					maintain their community	
					structure.	
					Control over nitrification by	
Nitrosomonadaceae	Family	2.1 – 3.9 %	0.2 – 0.3 %	Pig manure	oxidizing ammonia	(Wang et al. 2017)
					process could effectively treat	
					the mature leachate	
					total nitrogen removal efficiency	
					Information of flagella and	
	Family	1.5 - 1.6 %	1.1 %	The initial	biofilms, motility, and	(Coates et al. 2001)
Rhodanobacteraceae				biofilm	environmental adaptation.	
				Marine brown		
				alga		
					Wastewater treatment	(Kreke and Cypionka 1992)
Gemmatimonadaceae	Family	1.9 – 2.0 %	0.3 – 0.6 %	Sediment		
					Landfill leachate treatment	
					Absorption of heavy metals	

				Soil, water,	Key players degrading toluene	
	6		10 000			
Burkholderiaceae	Genus	3.6 – 34 %	1.9 – 2.2 %	plants, fungi	by para ring hydroxylation	(Yang et al. 2015)
					Wastewater treatment	
Zoogloea	Genus	1.1 - 7.0 %	12.0 -16.0 %	Fresh water		(Linfang Zhang, Fu, and Zhang
					Formation of activated sludge	2019)
					flocs	
					Heavy metal removal	
Pseudomonas	Genus	1.8 – 3.2 %	9.9 - 19.4 %	Terrestrial,	Biofilm formation	(S. Wang et al. 2020)
				freshwater		
				and marine		
		2.1 %	8.6 - 13.2 %	Activated		
Hydrogenophaga	Genus			sludge	Wastewater treatment	
					Ability to	
Cellvibrio	Genus	0.9 – 6.1 %	1.2 – 5.7 %	Soil bacterium	degrade plant cell wall	(Hao and Xiao 2017)
Cettviono	Genus	0.7 0.1 70	1.2 J.1 70			
					Carbon cycling	

Phreatobacter	Genus	1.3 – 4.8 %	1.1 – 3.1 %	Ultrapure water	Nitrogen removal	(H. Wu et al. 2021)
				Water		
				Drinking water		
					Nitrogen-fixing and	
Azohydromonas	Genus	0.2 – 0.3 %	2.2 – 6.8 %	Rice	hydrogen-oxidizing	(Xie and Yokota 2005)
				wastewater		
					Flocculating ability	
Terrimonas	Genus	0.9 – 3.4 %	0.5 – 0.8 %	Freshwater	Wastewater treatment	(Huang et al. 2014)
				Polluted		
				farmland soil		
Flavobacterium	Genus	0.1 %	1.8 – 2.0 %	Feeds	Enabling the bacterium to attach to a biotic or	(H. Wu et al. 2021)
			1.0 2.0 /0		abiotic surface and to form	
					biofilms.	

Luteolibacter	Genus	0.6 – 1.2 %	0.5 – 3.8 %	Soil Sediment	Decomposition of organic matter, remineralization of nutrients, and biogeochemical cycling Removal Chromium	(H. Wu et al. 2021)
Azoarcus	Genus	~ 0	2.1 – 5.1 %	Roots	Nitrogen-fixing	(Simon et al. 2017)
Azospira	Genus	0.1 %	0.1 - 0.4 %	Manure	Wastewater treatment Nitrogen transformation	(Hao and Xiao 2017)

Table 4.3

Taxonomic affiliation at family level of the bioponic system (sediment).

Name	Level	% abun	dance	Sources	Role/Environment	
		control	acid			References
Prolixibacteraceae	Family	3.2 – 3.3 %	1.2 – 4.7 %	Sediment	Wastewater treatment	(Hao and Xiao 2017)
					Nitrogen-fixing	
					Degradation	
					of various organic carbons	
					Wastewater treatment	
Microscillaceae	Family	1.1 – 1.2 %	0.2 - 1.1 %	Rice straw	Nitrification, denitrification	(Anderson et al. 2011)
				composting	Convert NH_4^+ and other	
					reduced nitrogen compounds	
					to nitrogen gas and the	
					gaseous nitrogen oxide	

Burkholderiaceae	Family	4.6 – 5.9 %	1.5 – 6.5 %	Drinking water	Degradation of various organic carbons	(Xu et al. 2017)
					Degrading toluene	
Rhodocyclaceae	Family	10.5 – 13.3 %	3.3 – 11.2%	Sewage treatment plants, rivers and plant roots	Plant-associated nitrogen Related to ammonium oxidizer organisms	(Chahal et al. 2016)
Macellibacteroides	Genus	5.9 %	46.5 %	Groundwater	Wastewater treatment Carbon sources and biofilm carriers	(Lan et al. 2020)
Hydrogenophaga	Genus	1.7 – 2.7 %	0.7 – 3.7 %	Activated sludge	Wastewater treatment Hydrogen-Oxidizing	(Lei Zhang et al. 2019)

Hydrogenispora	Genus	4.8 – 7.7 %	6.4 - 10.8%	Compost	Wastewater Treatment Nitrogen Source Stabilization	(Y. Wang et al. 2019)
Denitratisoma	Genus	3.4 – 7.0 %	0.5 – 4.4 %	Wetlands	Nitrogen Removal and Nitrous Oxide Emission Denitrification Convert NH₄ ⁺ and other reduced nitrogen compounds to nitrogen gas and the gaseous nitrogen oxide	(Luo et al. 2020)
Pseudoxanthomon as	Genus	1.6 – 2.7 %	0.3 – 2.9 %	Sediment	Reduced nitrite	(Simon et al. 2017)
Terrimonas	Genus	0.5 – 2.6 %	0.1 - 0.4 %	Freshwater	Flocculating ability	(Lünsmann et al. 2016)

				Polluted farmland soil	wastewater treatment	
Dechloromonas	Genus	1.7 – 3.0 %	1.2 %	Soil microbe	Denitrification nitrate reduction	(Norberg and Persson 1983)
Azospira	Genus	0.8 – 2.0 %	0.9 – 2.5 %	Sediment	Nitrogen transformation Perchlorate- and nitrate- reducing	(Spiers, Buckling, and Rainey 2000)
Arenimonas	Genus	0.1 – 0.5 %	0.1 - 1.0 %	Compost	Denitrification system Enhanced nitrogen removal	(Kämpfer et al. 2005)
Desulfobulbus	Genus	3.7 %	0.3 – 0.9 %	Freshwater	Sulfate accumulation	(Renouard et al. 2017)

Azonexus	Genus	0.3 – 0.4%	~0.0	Freshwater	Nitrogen fixation	(H. Wu et al. 2021)
Lacunisphaera	Genus	0.5 – 0.8 %	0.1 – 0.3 %	Freshwater	Nitrate reduction to ammonium	(Xie and Yokota 2005)
Aquimonas	Genus	0.7 %	0.5 – 0.6 %	Wastewater	Nitrogen Cycling	(Roveto, Gupta, and Schuler 2021)
Desulfurispora	Genus	0.2 – 0.9 %	0.2 – 0.3 %	River Sediment	Anaerobic biodegradation	(Basson, Flemming, and Chenia 2008)

Loptiniorabium	Copus	1.2.0/	01 02 0/		Wastewater treatment	(Abad at al. 2020)
Lentimicrobium (sp.)	Genus	1.2 %	0.1 – 0.3 %	Landfill leachate	Sulfate and nitrogen removal	(Abed et al. 2020)
					Denitrification system	
					Removal of ammonium	
Inhella (sp.)	Genus	0.4 - 0.7 %	0.1 – 0.2 %	Spring water	Wastewater treatment	(X. Wu et al. 2020)
					nitrogen removal	

CHAPTER 5 RESEARCH CONCLUSIONS

5.1. Conclusions

Bioponics showed a high potential for nitrogen recovery under acetic acid addition via nitrate reduction and nitrogen assimilation into organic vegetables (plants) from TAN, nitrite, and nitrate in the bioponics. The highest nitrogen use efficiency (NUE) was found at no acetic acid added (phase 1) in which plants showed highest wet weight biomass yield from all 3 phases. More importantly, TAN (3.0 \pm 0.6 mgN/L), nitrite (2.4 \pm 0.7 mgN/L), and nitrate (2.6 \pm 1.0 mgN/L) were found in bioponics with no acid addition (control). However, under acetic acid adding 1050 mL had higher nitrite and nitrate concentrations than no acetic acid added $(3.9 \pm 1.9, 3.0 \pm 2.2 \text{ respectively})$ in bioponic system. TAN, nitrite, and nitrate assimilated by plants, assisting by and microbes that were fully developed in the systems. This study found *Xanthobacteraceae* bacteria that could fix N₂ to TAN, which plants can take up for growth. It was found that sediment and plant roots of the bioponics were Nitrosomonadaceae and *Proteobacteria* that can change nitrite (NO_2) to nitrate (NO_3) (nitrification process). Plant roots bioponics showed high abundances of ammonia-oxidizing bacteria (Lentimicrobium and Rhodobacteraceae) and denitrifying bacteria (Denitratisoma and Microscillaceae). Sediment in bioponic systems shared the microbial genus of Lacunisphaera (ammonia oxidation). In addition, bioponic systems were in good performance similar other organic soilless systems such as aquaponic system.

5.2 Research Suggestions

1. Bioponic systems should be studied in various amounts of acid concentration loading to find the acid concentration loading that does not inhibit plant growth.

2. Bioponic systems with pathogenic bacteria should be studied to ensure that the vegetables in the bioponic system are sterile and safe to consumed as raw vegetables.

3. Bioponic systems should be studied in aspect of techno-economics ,to study cost and benefits of such investment project for further real investment, and to study the sensibility analysis of bioponic vegetable business.

REFERENCES

- Anderson, Craig R. et al. 2011. "Biochar Induced Soil Microbial Community Change: Implications for Biogeochemical Cycling of Carbon, Nitrogen and Phosphorus." *Pedobiologia* 54(5–6): 309–20. http://dx.doi.org/10.1016/j.pedobi.2011.07.005.
- Calone, R. et al. 2019. "Improving Water Management in European Catfish Recirculating Aquaculture Systems through Catfish-Lettuce Aquaponics." *Science of the Total Environment* 687: 759–67.
- Cerozi, Brunno da Silva. 2020. "Fulvic Acid Increases Iron Bioavailability in Aquaponic Systems: Theoretical Designs and Practical Considerations to Prevent Iron Deficiency in Plants." *Aquacultural Engineering* 90: 102091.
- Cerozi, Brunno da Silva, and Kevin Fitzsimmons. 2016. "The Effect of PH on Phosphorus Availability and Speciation in an Aquaponics Nutrient Solution." *Bioresource Technology* 219: 778–81. http://dx.doi.org/10.1016/j.biortech.2016.08.079.
- Li, Ming Xing et al. 2021. "Influence of Moisture Content on Chicken Manure Stabilization during Microbial Agent-Enhanced Composting." *Chemosphere* 264(111): 128549. https://doi.org/10.1016/j.chemosphere.2020.128549.
- Molaey, Rahim, Alper Bayrakdar, Recep Önder Sürmeli, and Bariş Çalli. 2018. "Anaerobic Digestion of Chicken Manure: Mitigating Process Inhibition at High Ammonia Concentrations by Selenium Supplementation." *Biomass and Bioenergy* 108(May 2017): 439–46.
- Ravindran, Balasubramani, Hupenyu A. Mupambwa, Sibongiseni Silwana, and Pearson N.S. Mnkeni. 2017. "Assessment of Nutrient Quality, Heavy Metals and Phytotoxic Properties of Chicken Manure on Selected Commercial Vegetable Crops." *Heliyon* 3(12): e00493. http://dx.doi.org/10.1016/j.heliyon.2017.e00493.
- Wongkiew, Sumeth, Zhen Hu, et al. 2017. "Nitrogen Transformations in Aquaponic Systems: A Review." *Aquacultural Engineering* 76: 9–19.
- Wongkiew, Sumeth, Zhen Hu, Hua Thai Nhan, and Samir Kumar Khanal. 2020. Current Developments in Biotechnology and Bioengineering *Aquaponics for Resource Recovery and Organic Food Productions*. Elsevier B.V. http://dx.doi.org/10.1016/B978-0-444-64309-4.00020-9.

- Wongkiew, Sumeth, Brian N. Popp, Hye Ji Kim, and Samir Kumar Khanal. 2017. "Fate of Nitrogen in Floating-Raft Aquaponic Systems Using Natural Abundance Nitrogen Isotopic Compositions." *International Biodeterioration and Biodegradation* 125: 24–32. https://doi.org/10.1016/j.ibiod.2017.08.006.
- Wu, Jiaxiong et al. 2020. "Alternating Magnetic Field Mitigates N2O Emission during the Aerobic Composting of Chicken Manure." *Journal of Hazardous Materials* (July): 124329. https://doi.org/10.1016/j.jhazmat.2020.124329.
- Abed, Raeid M.M. et al. 2020. "The Role of Microbial Mats in the Removal of Hexavalent Chromium and Associated Shifts in Their Bacterial Community Composition." *Frontiers in Microbiology* 11(January): 1–14.
- Anderson, Craig R. et al. 2011. "Biochar Induced Soil Microbial Community Change: Implications for Biogeochemical Cycling of Carbon, Nitrogen and Phosphorus." *Pedobiologia* 54(5–6): 309–20. http://dx.doi.org/10.1016/j.pedobi.2011.07.005.
- Basson, A., L. A. Flemming, and H. Y. Chenia. 2008. "Evaluation of Adherence, Hydrophobicity, Aggregation, and Biofilm Development of Flavobacterium Johnsoniaelike Isolates." *Microbial Ecology* 55(1): 1–14.
- Chahal, C. et al. 2016. 97 Advances in Applied Microbiology Pathogen and Particle Associations in Wastewater: Significance and Implications for Treatment and Disinfection Processes. Elsevier Ltd. http://dx.doi.org/10.1016/bs.aambs.2016.08.001.
- Coates, J. B. et al. 2001. "Anaerobic Benzene Oxidation Coupled to Nitrate Reduction in Pure Culture by Two Strains of Dechloromonas." *Nature* 411(6841): 1039–43.
- Finkmann, Wolfgang, Karlheinz Altendorf, Erko Stackebrandt, and André Lipski. 2000. "Characterization of N2O-Producing Xanthomonas-like Isolates from Biofilters as Stenotrophomonas Nitritireducens Sp. Nov., Luteimonas Mephitis Gen. Nov., Sp. Nov. and Pseudoxanthomonas Broegbernensis Gen. Nov., Sp. Nov." International Journal of Systematic and Evolutionary Microbiology 50(1): 273–82.
- Hao, Da-cheng, and Pei-gen Xiao. 2017. "Rhizosphere Microbiota and Microbiome of Medicinal Plants: From Molecular Biology to Omics Approaches." *Chinese Herbal Medicines* 9(3): 199–217. http://dx.doi.org/10.1016/S1674-6384(17)60097-2.
- Huang, Xiao Fang et al. 2014. "Mangrovibacterium Diazotrophicum Gen. Nov., Sp. Nov., a Nitrogen-Fixing Bacterium Isolated from a Mangrove Sediment, and Proposal of Prolixibacteraceae Fam. Nov." *International Journal of Systematic and Evolutionary Microbiology* 64(PART 3): 875–81.

- Kämpfer, Peter et al. 2005. "Hydrogenophaga Defluvii Sp. Nov. and Hydrogenophaga Atypica Sp. Nov., Isolated from Activated Sludge." *International Journal of Systematic and Evolutionary Microbiology* 55(1): 341–44.
- Kreke, Bernd, and Heribert Cypionka. 1992. "Protonmotive Force in Freshwater Sulfate-Reducing Bacteria, and Its Role in Sulfate Accumulation in Desulfobulbus Propionicus." *Archives of Microbiology* 158(3): 183–87.
- Lan, Huixia et al. 2020. "Microbiological Evaluation of Nano-Fe3O4/GO Enhanced the Micro-Aerobic Activate Sludge System for the Treatment of Mid-Stage Pulping Effluent." *Applied Nanoscience (Switzerland)* 10(6): 1969–80. https://doi.org/10.1007/s13204-020-01314-0.
- Lünsmann, Vanessa et al. 2016. "In Situprotein-SIP Highlights Burkholderiaceae as Key Players Degrading Toluene by Para Ring Hydroxylation in a Constructed Wetland Model." *Environmental Microbiology* 18(4): 1176–86.
- Luo, Zifeng, Dehan Wang, Jie Yang, and Weishen Zeng. 2020. "The Effect of Using Pig Manure as an Internal Carbon Source in a Traditional Piggery Wastewater Treatment System for Biological Denitrification." *Ecological Engineering* 143(July 2019): 105638. https://doi.org/10.1016/j.ecoleng.2019.105638.

Norberg, Anders B, and Hans Persson. 1983. "Accumulation of Heavy-Metal Ions."

- Renouard, Sullivan et al. 2017. "Cellulose Coating and Chelation of Antibacterial Compounds for the Protection of Flax Yarns against Natural Soil Degradation." *Polymer Degradation and Stability* 138: 12–17.
- Roveto, Philip M., Adwaith Gupta, and Andrew J. Schuler. 2021. "Effects of Surface Skewness on Local Shear Stresses, Biofilm Activity, and Microbial Communities for Wastewater Treatment." *Bioresource Technology* 320(PA): 124251. https://doi.org/10.1016/j.biortech.2020.124251.
- Salah, Zohier B. et al. 2018. "Genomic Insights Into A Novel, Alkalitolerant Nitrogen Fixing Bacteria, Azonexus Sp. Strain ZS02." *Journal of Genomics* 7: 1–6.
- Simon, Meinhard et al. 2017. "Phylogenomics of Rhodobacteraceae Reveals Evolutionary Adaptation to Marine and Non-Marine Habitats." *ISME Journal* 11(6): 1483–99. http://dx.doi.org/10.1038/ismej.2016.198.
- Spiers, A. J., A. Buckling, and P. B. Rainey. 2000. "The Causes of Pseudomonas Diversity." *Microbiology* 146(10): 2345–50.
- Wang, Depeng et al. 2019. "Roles and Correlations of Functional Bacteria and Genes in the

Start-up of Simultaneous Anammox and Denitrification System for Enhanced Nitrogen Removal." *Science of the Total Environment* 655: 1355–63. https://doi.org/10.1016/j.scitotenv.2018.11.321.

- Wang, Mei Zhen et al. 2017. "Nitrogen Source Stabilization of Quorum Sensing in the Pseudomonas Aeruginosa Bioaugmentation Strain SD-1." *Applied and Environmental Microbiology* 83(16): 1–12.
- Wang, Shanyun et al. 2020. "Hotspot of Dissimilatory Nitrate Reduction to Ammonium (DNRA) Process in Freshwater Sediments of Riparian Zones." Water Research 173: 115539. https://doi.org/10.1016/j.watres.2020.115539.
- Wang, Yingmu et al. 2019. "Simultaneous Partial Nitrification, Anammox and Denitrification (SNAD) Process for Nitrogen and Refractory Organic Compounds Removal from Mature Landfill Leachate: Performance and Metagenome-Based Microbial Ecology." *Bioresource Technology* 294(August): 122166. https://doi.org/10.1016/j.biortech.2019.122166.
- Wu, Heng et al. 2021. "Effect of HRT and BDPs Types on Nitrogen Removal and Microbial Community of Solid Carbon Source SND Process Treating Low Carbon/Nitrogen Domestic Wastewater." *Journal of Water Process Engineering* 40(October 2020): 101854. https://doi.org/10.1016/j.jwpe.2020.101854.
- Wu, Xiaotong et al. 2020. "Insight to Key Diazotrophic Community during Composting of Dairy Manure with Biochar and Its Role in Nitrogen Transformation." Waste Management 105: 190–97. https://doi.org/10.1016/j.wasman.2020.02.010.
- Xie, Cheng Hui, and Akira Yokota. 2005. "Reclassification of Alcaligenes Latus Strains IAM 12599T and IAM 12664 and Pseudomonas Saccharophila as Azohydromonas Lata Gen. Nov. Comb. Nov., Azohydromonas Australica Sp. Nov. and Pelomonas Saccharophila Gen. Nov., Comb. Nov., Respectively." *International Journal of Systematic and Evolutionary Microbiology* 55(6): 2419–25.
- Xu, Dong, Sitong Liu, Qian Chen, and Jinren Ni. 2017. "Microbial Community Compositions in Different Functional Zones of Carrousel Oxidation Ditch System for Domestic Wastewater Treatment." AMB Express 7(1).
- Yang, Yuyin et al. 2015. "Sediment Bacterial Communities Associated with Anaerobic Biodegradation of Bisphenol A." *Microbial Ecology* 70(1): 97–104.
- Zhang, Lei, Yu Cheng, Guang Gao, and Jiahu Jiang. 2019. "Spatial-Temporal Variation of Bacterial Communities in Sediments in Lake Chaohu, a Large, Shallow Eutrophic Lake in China." *International Journal of Environmental Research and Public Health* 16(20).

Zhang, Linfang, Guokai Fu, and Zhi Zhang. 2019. "High-Efficiency Salt, Sulfate and Nitrogen Removal and Microbial Community in Biocathode Microbial Desalination Cell for Mustard Tuber Wastewater Treatment." *Bioresource Technology* 289(June): 121630. https://doi.org/10.1016/j.biortech.2019.121630. Name:

E-mail:

Piyatida Hussanodart

Date of birth: 23 October 1998

Place of birth:

nivatida8991@gmail.com

Nakhonsawan province

Graduation:

piyatida8991@gmail.com Bachelor of Environmental Science,



Chulalongkorn University

Bangkok, Thailand