#### CHAPTER 2

# Theories of method study and work measurement

#### Work study

Work study is a term used to embrace the techniques of method study and work measurement which are employed to ensure the best possible use of human and material resources in carrying out a specified activity.

Work study is thus especially concerned with productivity, since it is used to increase the amount produced from a given quantity of resources with minimum capital investment.

International Labour Office (1970) stated...

"Method study and work measurement are closely linked. Method study is concerned with reduction of operation work content, while work measurement is concerned with investigation and reduction of ineffective time and the subsequence establishment of time standards for operations on the basis of work content as established by method study".

The influence of method study and work measurement permeats the entire production system (Figure 2.1). The central positions of methods and measurement groups make them a fertile training ground for new management material; neophyte managers can work with the elements of production and observe the cross-flow of ideas, ideology, and occasional idiocy. It is a prime position to spot suboptimization

# Time standards indicate how long it should be do it.

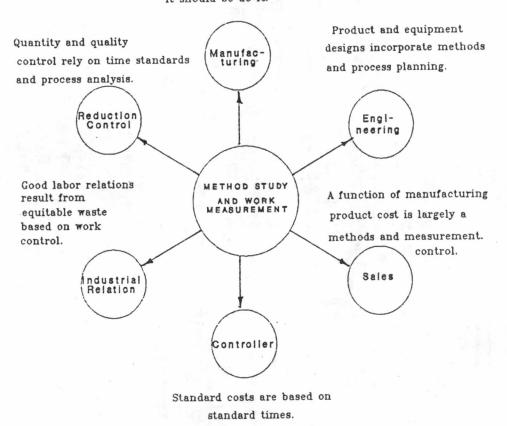


Figure 2.1. The influence of work methods and measurement effort on other production activities.

and to apply creative countermeasures.

As can be seen from Figure 2.2, both method study and work measurement are composed of a number of different techniques. Although method study should precede the use of work measurement when time standards for output are being set, it is often necessary to use one

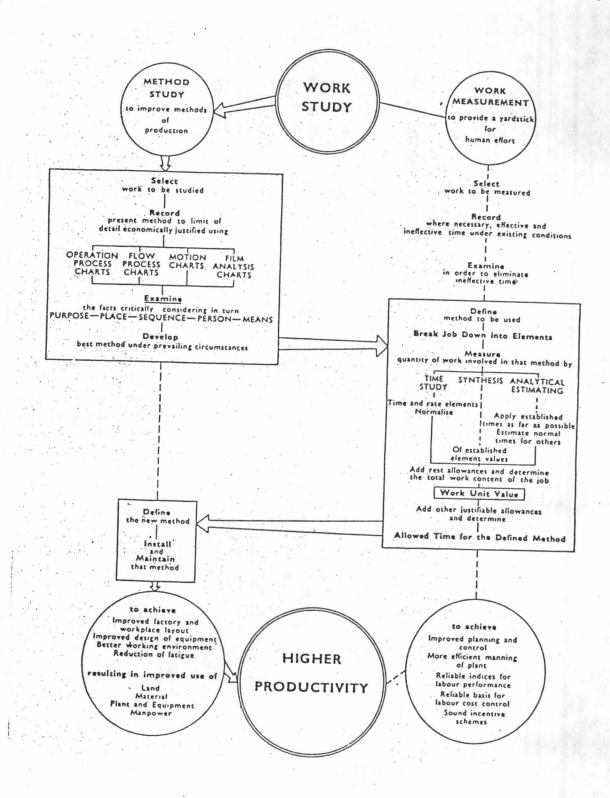


Figure 2.2. The inter-relation between method study and work measurement.

of the techniques of work measurement in order to determine where ineffective time is occurring and to determined its extent. Management action can be taken to eliminate it before method study is begun.

International Labour Office (1970) described that here are eight basic steps in a typical work study. Three steps are common to the procedures of both method study (M.S.) and work measurement (W.M.), three are M.S. steps and two are W.M. steps. They are as follows:

- 1. Select the job or process to be studied (M.S. & W.M.).
- 2. Record from direct observation (M.S. & W.M.).
- Examine the recorded facts critically and challenge everything that is done (M.S. & W.M.).
- 4. Develop the most economic method (M.S.).
- 5. Measure the quantity of work and calculate a standard time for its performance (W.M.).
- 6. Define the new method and the related time so that it can always be identified (W.M.).
- 7. Install the new method as agreed standard practice with the time allowed (M.S.).
- 8. Maintain the new standard (M.S.).

# Method study

The objects of method study are :

The improvement of processes and procedures.

The improvement of factory, shop and workplace layout and of the design of plant and equipment.

Economy in human effort and the reduction of unnecessary fatigue.

Improvement in the use of material, machines and manpower.

The development of a better physical working environment.

In order to understand the problem fully it is necessary to carry out a critical evaluation of the present method. Several approaches appear in the literature, but it is proposed to consider that which is usually referred to as the *questioning techniques*.

The questioning technique centers around the use of the questions what, why, when, who, and how. The format of this questioning technique is shown in Table 2.1.

Table 2.1. Work study questioning techniques

5W 1H	Type	Meaning	Consideration	Method
What	Title	What is done?	Can abandon it	ELIMINATE
		What else might be	or not?	unnecessary
	1	done?	Have another	parts of
Why	Purpose	Why is it done?	methods to	the job
		Why is it necessary?	achieve it	
			or not?	
When	Sequence	When is it done?	Can re-sequence ?	COMBINE
	0.00	Why is it done then?		whenever
Where	Place	Where is it done?	Can do it another	possible or
		Why is it done there?	place?	REARRANGE
Who	Person	Who (which machine)	Can it do by	the sequence
		does it?	another person	of operation

Table 2.1 (continue). Work study questioning techniques

5W 1F	Туре	Meaning	Consideration	Method
Who	Person	Who (which machine)	Can it do by	the sequence
		does it?	another person	of operations
		Why does that person	(machine)?	for more
		(machine) do it?		effective
	81.	La Caracteria de la Car		results
How	Means	How is it done?	Can reduce effort	SIMPLIFY
		Why is it dont that	and time or not?	the operation
	_ 1	way?		

The choice of jobs to be tackled by method study in any factory (or other place) where materials are moved or manual work is carried on is usually a very wide one. Table 2.2 gives the general field of choice, starting from the most comprehensive investigation covering, possibly, the whole operation of the plant and working down to the study of the movements of the individual worker. Both type of job and techniques by which it may be attacked are listed. It should be pointed out that, in the course of a single investigation, two or more of these techniques, even all of them, may be used.

Table 2.2. Typical industrial problems and appropriate method-study techniques.

Type of job	Technique	Examples
Complete	Operation process	Manufacture of an electric
sequence of	chart.	motor from raw material to
manufacturer	Flow process chart.	despatch.
Factory layout	:: Flow diagrams.	Movement of a workpiece
movement of	Models.	through all machining
materials		operations.
Factory layout	: String diagram.	Workers servicing spinning
movement of		machinery with bobbins.
worker		
Handling of	Flow process chart.	Manual handling workpieces by
materials	Flow diagram.	handtruck in shop floor.
	String diagram.	Loading lorries with finished
		products.
orkplace	Operation process	Light assembly work on a
layout	chart. Two-handed	bench.
	process chart.	
ang work or	Multiple-activity	Assembly line.
automatic-	process chart.	Operator looking after semi-
machine	Man/machine process	automatic lathe.
operation	chart.	
ovements of	Video tape.	Female operatives on short-
operatives	Simo chart.	cycle repetition work.
at work		Operation demanding great
100		manual dexterity.

#### Work measurement

The Measurement of work has been a primary pursuit of industrial engineers and their predecessors since Frederic W. Taylor utilized the stopwatch in 1883. Prior to the scientific measurement of work, tasks were standardized by the use of historical production data or estimates. Mishra (1987) stated that the result of work measurement is a time standard or a work standard, which may be expressed as pieces per minute (or hour or day), minute per piece, or in some other useful forms.

Figure 2.3 illustrates an idealized cost-benefit relationship of the various work-measurement techniques.

Curve A represents the sum of the cost of development (and implementation) of the work measurement system and annual operating cost to maintain labor standards and management control systems. Curve B is the cost of inaccuracy in labor standards or the opportunity cost for an operation standardized with a given work-measurement technique. Curve C is the sum of Curve A and B. The most economical strategy for standardizing and controlling an operation is indicated by the least-cost portion of Curve C. Although the cost-benefit ratio is the ideal selection criterion for the best work-measurement technique, other factors can prove to be overriding, such as the caliber of supervision, accuracy of labor standards required for disciplinary actions, and management urgency for program savings.

work measurement encompasses all activities performed by an individual or a team in manufacturing, warehousing, and administrative operations. Therefore, as illustrated in Figure 2.4, produced by WOFAC,

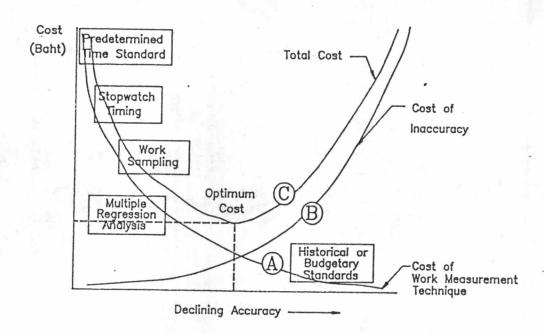


Figure 2.3. Cost vs. inaccuracy of work-measurement techniques.

activities and all operations are measurable using the various techniques enumerated above. As the type of work changes from repetitive high volume to nonrepetitive low volume, the measurement technique changes from the more familiar predtermined time standards and stopwatch to the less fimiliar multiple regression analysis, work sampling, etc. In addition, the unit of measurement changes from units or parts per hour to crew size or manning tables.

There are many reasons for wanting to know the amount of time a particular task should take to accomplish. It may simply be for

reasons of curiosity. But, realistically, it is for any of three reasons: to accomplish planning, to determine performance, and/or to establish costs.

When the time to manufacture and assemble various parts and/or components is known, it provides an opportunity to analyze important production issues as follows:

- the total labor cost of the product.
- the number of production workers needed.
- the number of machines needed.
- the overall production schedule.
- the feasibility of entering into production of the product,
   and the actual cost of production.

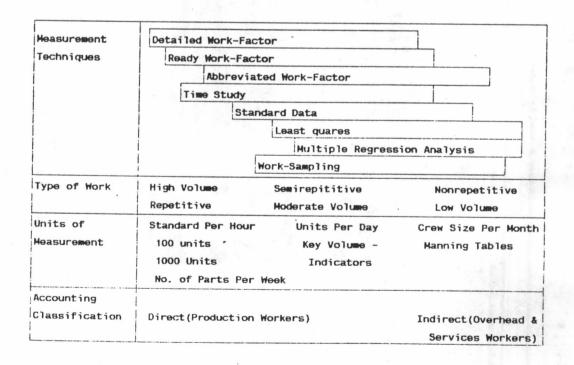


Figure 2.4. Common applications of work measurement techniques.

As a consequence, a manager can achieve an even and sufficiently high utilization of personel, material, and equipment. This can result in an overall efficiency that will allow an organization to survive and grow.

Several techniques are used for the measurement of work, depending on the accuracy required for the labor standard, availability of resources, nature of the activity, and management objectives. Some of the techniques are historical data, estimates, time study, predetermined times, standard data, work sampling, and mathematical tools.

## Predetermined time standards

Predetermined time standards are standard data systems that are designed to be used in a wide variety of product and process applications. These systems of times have been designed either as a general purpose system, with the intention of being applicable to all types of jobs, or as special purpose data, with applications to just one type of work such as punching, bending, shearing.

Some of the better known predetermined time systems include Methods Time Measurement (MTM), Work Factor (WF), Maynard Operation Sequence Technique (MOST), Motion Time Analysis (MTA), Basic Motion Time Study (BMT), Dimensional Motion Time (DMT), and many others. Some techniques will be described below.

#### Method time measurement

Method Time Measurement (MTM) is a procedure which analyzes any manual operation or method into the basic motions required to

perform it and assigns to each motion a predetermined time standard which is based on the nature of the motion and conditions under which it was made.

The basic objective of MTM is to optimize methods as well as to set standards. It offers the great advantage of making it possible to plan and develop accurate methods before production starts, eliminating the need for changes in methods in the middle of the production run. The MTM system allows the establishment of engineered time standards without the use of stopwatch, and subsequent performance rating of the operator.

MTM is a system of established basic work motions and the time allowed for their performance. The MTM system also established the laws and concepts of how and why motion patterns are made by operators with normal mental and physical qualifications.

The MTM procedure consists not only of data tables which establish basic work motion under a variety of conditions, but also of the time for their performance which serves as the basis of measurement of any manual operation. It defines the path about which the sequences of motion will follow, much as the laws of physics explain mathematically the expected material results that will be encountered under varying physical conditions.

MTM-1 is the basic-level MTM system from which all other systems of the MTM family have been developed. The second level of the family is MTM-2, which has a speed of analysis twice as great as the basic level, but has lower accuracy. The third level is MTM-3, whose speed of analysis is seven time greater than MTM-1. It is used

where a less detailed methods description is required.

Another variant of MTM is the Modular Arrangement of Predetermined Times (MODAPTS), developed as a generic and functional second-level system.

### Work factor

Work factor is defined as an elemental time system for compiling time standards to establish the expected productivity of a human performing useful manual and mental work. Stopwatches and other timing devices are not used with work factor except for machine or process times.

There are four levels or integrated systems of work factor to accommodate the industrial situation. These include:

Detailed Work Factor - for highly repetitive, short-cycle operations. Work factor time unit equals 0.0001 minute.

Ready Work Factor - for longer cycle and less repetitive operations. Work factor time unit equals 0.0010 minute.

Abbreviated Work Factor - for custom operations with very little repetition, such as toolroom operations. Work factor time unit equals 0.0050 minute.

Work Factor Standard Data - for rapid standard and rate setting in all production operations.

#### Work sampling

Work sampling is a measurement technique for quantitative analysis (in terms of time) of the activities of men, machines or any observable state or condition of operation. It is especially useful in

the analysis of nonrepetitive or irregularly occuring activity, where no complete methods and frequency description are available. A work sampling study consist of a large number of observations taken at random intervals. In taking the observation, the condition of the object of study is recorded, and this condition is categorized into predefined groups of activities perculier to the particular work situation.

Work sampling can be used to set standards, but to do so requires that an accurate record be maintained of the work turned out during the course of the study, and with each observation there must be a recording of operator performance rating. However, it is not recommended to set standards with work sampling unless an analyst is quite proficient in work sampling.

# Maynard operation sequence technique

MOST, an MTM-based system, is applicable for any cycle length and repetitiveness, as long as there are variations in the motion pattern from one cycle to another. The system employs a small number of predetermined models of fixed activity sequences that cover practically all aspects of manual activity. It appears that there is a large category of operations for which the consistent behavior of MOST will produce standards with accuracy approximately equivalent to that of higher-level system, but with for less effort and in far shorter time.

The MOST Work Measurement Systems can be classified to *Basic MOST*, *Mini MOST*, *Maxi MOST*, and *Clerical MOST*. Basic MOST is routinely used to analyze the very wide range of manual operations most common

to industry. Mini MOST provides detailed analysis of highly repetitive operations, (such as small assembly and the packaging of small items). Maxi MOST is used for longer cycle operations, such as setups, maintenance, material handling, heavy assembly, and job shop work. Clearical MOST, an extension of Basic MOST, is used for analysing office activities.

It was noticed that the movement of objects follows certain consistently repeating patterns, such as reach, grasp, move and position the object. These patterns were identified and arranged as a sequence of events (or subactivities) followed in moving an object. A model of this sequence is made and acts as a standard guide in analyzing the movement of an object. It was also noted that the subactivities in that sequence vary independently of one another in their actual motion content.

Objects can be moved in only one of two ways: either they are picked up and moved freely through space, or they are moved and maintain contact with an other surface. For each type of move, a difference of events occurs; therefore, a separate MOST activity sequence model applies. The use of tools is analyzed through a separate activity sequence model. This gives the analysts the opportunity to follow the movement of a hand tool through a standard sequence of events, which, infact, is a *combination* of the two basic sequence models.

Consequently, only three Basic MOST activity sequences are needed for describing manual work, plus a fourth for measuring the movements of objects with manual cranes:

<sup>-</sup> The General Move Sequence for the spatial movement of an

object freely through the air.

- The *Controlled Move Sequence* for the movement of an object when it remains in contact with a surface or is attached to another object during the movement.
  - The Tool Use Sequence for the use of common hand tools.

MOST, like any predetermined motion time system, is concerned primarily with the motions that make up an operation. The times or index values for these motions have already been predetermined and are immediately available to the analyst from data cards or, after experience, from memory, or (even better) in the computer memory. Some data cards are shown by Figure 2.5. The responsibility of the analyst is to recognize the specific motion patterns and to assign the appropriate index values to each sequence model parameter.

# The Basic MOST Sequence Models

General Move is defined as moving objects manually from one location to another freely through the air. To account for the various ways in which a General Move can occur, The activity sequence is made up of four subactivities:

- A Action distance ( mainly horizontal )
- B Body motion ( mainly vertical )
- G Gain control
- P Placement

These subactivities are arranged in a sequence model (Figure 2.6), consisting of a series of parameters organized in a logical sequence.



	INDEX X 10			0	T -	m	9	101	16
GENERAL MOVE			KEYWORD	THROW TOSS CARRY PICKUP	MOVE	PLACE REPLACE	POSITION REPOSITION		
		PLACEMENT	PARAMETER VARIANT	ноід Тояз	Lay aside Loose fit	Adjustments Light pressure	Precision Obstructed		
P A		TROL	KEYWORD		GRASP (optional)	GET DISENGAGE FREE COLLECT			
ABGAB	5	GAIN CONTROL	PARAMETER VARIANT		ריפאו ספופנו ריפאו ספופנו	Non S.mo Obstructed Heavy Bulky Interlocked Birz Collect			
	The state of the s	NOI	KEYWORD			PBEND	BEND	SIT	DOOR CLIMB/DESCEND STAND AND BENE BEND AND SIT
	8	BODY MOTION	PARAMETER VARIANT	,		Bend and arise 50 % occ.	Bend and arise	Sit or stand	Through Door Climb on or off Stand and bend Bend and sit
ystem		NCE	KEYWORD	CLOSE		1 STEP. 2 STEPS	3 STEPS 4 STEPS	\$ \$TEP\$ 6 \$TEP\$ 7 \$TEP\$	8 STEPS 9 STEPS 10 STEPS
Basic MOST System	A	ACTION DISTANCE.	PARAMETER VARIANT	≤2 in ≤5 cm	Within reach	1 - 2 steps	3 - 4 steps	5-7 steps	8 - 10 steps
Ba		X 10		0	-	m	9	10	16

Figure 2.5. Some data cards for Basic MOST.

Basic N	Basic MOST® System	stem	2 - 1		ATKFVLVPTA	ব	MANC	MANUAL CRANE
	4	<b>-</b>	7	×		>	9	
INDEX X 10	ACTION	TRANSPC UP TO FEE	TRANSPORTATION UP TG 2 TON FEET (M)	HOOK-UP		VERTICAL		INDEX X 10
	STEPS	EMPTY	LOADED	UNHOOK	FREE OBJECT	MOVE INCHES (CM)	PLACEMENT	-
m	2	2.			W thout direction change	9 (20)	Without dange	ro
9	7				With single direction change	15 (40)	Align with one hand	9
10	7	5 (1.5)	5 (1.5)		With double direction change	30 (75)	Align with two hands	10
16	01	13	12 (3.5)		With one or more direction changes, care in handling or apply pressure	45	Align and place with	16
24	15	20 (6,)	18 (5.5)	Sirigle of double hook		62(150)	Airgn and place with several	24
32	20	30	26 (8)	Sing			Augn and place with several adjustments + admis presents	32
42	56	40	35 (10)			,		42
54	33	05	45					5.0

Figure 2.5 (continue). Some data cards for Basic MOST.

	MOST WORK MEASUREMENT	
ACTIVITY	SEQUENCE MODEL	SUB - ACTIVITIES
GENERAL MOVE	ABGABPA	A - ACTION DISTANCE  B - BODY MOTION  G - GAIN CONTROL  P - PLACEMENT
CONTROLLED MOVE	ABGMXIA	M - MOVE CONTROLLED  X - PROCESS TIME  I - ALIGNMENT
TOOL USE	ABGABP ABPA	
		L - LOOSEN  C - CUT  S - SURFACE TREAT  M - MEASURE
		R - RECORD T - THINK

Figure 2.6. Sequence models comprising the Basic MOST technique.

The General Move Sequence Model, which is the most commonly used sequence model, is defined as follows:

A B G A B P A

Action Body Gain Action Body Place Action

distance motion control distance motion distance

Example An operator gets a sheet-metal part from floor, putting it on the workbench. Assume that the operator is starting directly in front of the part, which is medium in weight, and the workbench is located 5 steps away. Then the sequence model is filled out as follows:

A 1 B 6 G 3 A 10 B 0 P 1 A 0

(Index numbers for each parameter are chosen from data cards.)

By using the General Move keywords and sentence format, this activity would be expressed as " MOVE PART TO WORKBENCH ".

The time to perform this activity is completed simply by adding all index numbers and multiplying by 10 to convert to TMU:  $(1+6+3+10+0+1+0)\times10 = 210$  TMU.

The second type of move is described by the *Controlled Move Sequence*. This sequence is used to cover such activities as operating a lever or crank, activating a button or switch, or simply sliding an object over a surface. In addition to the A, B, and G parameters from the General Move Sequence, the sequence model for a controlled move contains the following subactivities:

Example From a position in front of a shearing machine, the operator takes 3 steps to the side, turns the handwheel 3 revolutions, and sets the backgauge against a scale mark.

The keyword is " CRANK HANDWHEEL AT SHEARING MACHINE 3 REV., WITH GUIDE + ADJUST ".

$$A_6$$
  $B_0$   $G_1$   $M_6$   $X_0$   $I_6$   $A_0$   
(  $6+0+1+6+0+6+0$  )  $X_10 = 190$  TMU

The third sequence model included in the Basic MOST Work Measurement Technique is the *Tool Use Sequence Model*. This sequence model covers the use of hand tools for such activities as fastening or loosing, cutting, cleaning, gauging, and recording. Also, certain activities requiring the use of the brain for mental processes can be classified as Tool Use, e.g., reading and thinking. As indicated above, The Tool Use Sequence Model is a combination of General Move and Controlled Move activities. It was developed as a part of the Basic MOST Systems, merely to simplify the analysis of activities related to the use of hand tools.

Example An operator standing in front of a notching machine uses steel tape to measure the depth cut of steel plate to see that it is correct. The steel tape is located 3 steps away on a workbench.

The keyword is "MEASURE DEPTH OF CUT USING STEEL TAPE 2 M FROM WORKBENCH AND RETURN"

$$A_6 B_0 G_1 A_6 B_0 P_1 M_{32} A_6 B_0 P_1 A_0$$
  
( 6 + 0 + 1 + 6 + 0 + 1 + 32 + 6 + 0 + 1 + 0 ) x 10 = 530 TMU

The variants of parameter for each of the sequence will not examined here because of the great variety of details.

#### Time Units

The time units used in MOST are based on hours and parts of hours called *Time Measurement Units* (TMU). One TMU is equivalent to 0.00001 hour. The following conversion table is provided for calculating standard times:

1 TMU = 0.00001 hour

1 TMU = 0.036 second

1 hour = 100,000 TMU

1 minute = 1,667 TMU

1 second = 27.8 TMU

The time value in TMU for each sequence model is calculated by adding the index numbers and multiplying the sum by 10. All time values established by MOST reflect the activity of an average skilled operator working at an average performance level or normal pace. This is often referred to as the 100 % performance level that in time study is achieved by using "levelling factors" to adjust times to defined levels of skill and effort. Therefore, when using MOST, it is not necessary to adjust times unless they must conform with particular high or low task plans used by some companies. This also means that a properly established time standard, using MOST or stopwatch time study, will give nearly identical results in TMU.

## Comparison of techniques

Table 2.3 represents a comparison of the common work measure-

ment techniques. The markedly divergent methods of measurement indicate the advantages in terms of cost and benefits. The Table shows that predetermined time standards offer greatest accuracy as well as a basis for method improvement. On the other hand, historical production standards provide a crude basis for work measurement.

Table 2.3. Comparison of work measurement techniques.

	Historical	Multiple			Predetemined
Criteria	Production	Regression	Work	Stopwatch	Time
	Standards	Analysis	Sampling	Timing	Standards
Engineering effect required for					
System development and implementation	Minimal	Low-medium	Medium	Medium	High
System maintenance	Minimal	Low-medium	Medium	Medium	High
2. Complexity of labor standard	None	Low	Medium	Medium high	
3. Degree of work measurement accuracy	Low	Medium	High	High	Very high
4. Provide a basis for method improvement	None	None	Low	Medium	Very good
<ol> <li>Training and skill required for operating management</li> </ol>	Low	Low	Medium	Medium high	High
6. Employee and management acceptability standards	Fair	Fair-good	Fair-good	Very good	Good
7. Ease of labor standards enforcement	Low	Fair	Good	Good	Good
8. Effectiveness in realizing maximum savi	Very low	Fair	Fair	Good	Very good
9. Program implementation	Very short	Short	Medium	Medium-long	Very long
<ol> <li>Ráte of saving realization (How quickly</li> <li>Effectiveness in</li> </ol>	Very short	Short	Medium-long		Long
Performance appraisal	Fair	Average	Average-high	High	High
Management reporting		- ·			