## Chapter VI

## EXPERIMENTAL RESULTS



6.1 Over all Heat Transfer Coefficients

In order to find whether the efficiency of the double pipe heat exchanger was improved by cyclic operation, over all heat transfer coefficients of the exchanger were experimentally determined. These values were calculated using equation

The effects of operating variables; cycle time,
Reynolds number, fraction open and fluid temperatures on
over all heat transfer coefficients were found to be as
below.

6.2 Effect of Cycle Time Upon Over All Heat Transfer Coefficients

Three values of cycle time; 6.1, 10.0 and 13.0 seconds were used. The inlet hot water temperature and fraction open were kept constant. The results are shown in Table 6-1. To investigate the effect clearly, over all heat transfer coefficients were plotted versus cycle time as shown in Figures 6.1 and 6.2.

Table 6-1 Effect of Cycle Time Upon Over all
Heat Transfer Coefficients

Inlet hot water temper	cycle time (seconds)	Over all heat transfer coefficient Uo, Btu/hr ft <sup>2</sup> o <sub>F</sub> Fraction open, f				
°c		0.5	0.6	0.7	1.0	
82	6.1	263.6	262.6	297•1	155•7	
	10.0	313.9	371.6	401•9	155•7	
	13.0	170.7	184.2	254•9	155•7	
72	6.1	233.3	282.7	392•4	149.1	
	10.0	265.2	354.8	395•3	149.1	
	13.0	123.8	268.5	294•2	149.1	

Table 6-2 Effect of Reynolds Number Upon Over all
Heat Transfer Coefficients

## a) fraction open = 0.5

Cycle time	Cold water	Over all heat transfer coefficient Uo, Btu/hr ft2 oF			
(seconds)	Reynolds No.	hot water Reynold number			
		3789	3620	3344	2896
	922	250.6	418.5	268.9	255•6
6.1	1041	237•3	263.6	223.9	205•7
	1173	233.9	242.7	209.5	220.7
	922	277.8	387.2	261.9	305.0
10-0	1041	262.7	313.4	273.4	255.0
	1173	255.4	306.8	264.7	228.9
13=0	922	176.8	283.0	202.3	258.9
	1041	146.8	240.9	142.9	170.0
	1173	136.9	170.7	102.4	144.4

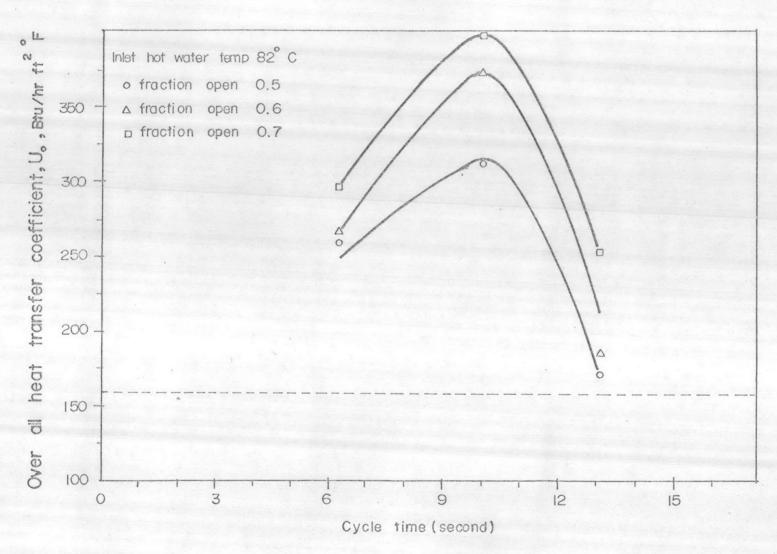


Fig. 6.1 Effect of cycle time upon over all heat transfer coefficient.

Fig. 6.2 Effect of cycle time upon over all heat transfer coefficient.

6.3 Effect of Reynolds Number Upon Over all Heat Transfer Coefficients

The dimensionless group which had significant effect on the efficiency of the exchanger was Reynolds number. Two kinds of Reynolds number; hot water and cold water Reynolds number were used to interpret the results. The former was in the range of 2896-7149 and the latter was 1145-2346. From these values, the flow of fluid covered in both laminar zone and turbulent zone. The results were shown in table 6-2. In order to show the effect, over all heat transfer coefficients were plotted versus Reynolds number at constant fraction open and cycle time as shown in Figures 6-3 to 6-8.

Table 6-2 Effect of Reynolds Number Upon Over all
Heat Transfer Coefficient

## b) fraction open = 0.7

Cycle time	Cold water Reynolds No.	Over all heat transfer coefficien  Uo, Btu/hr ft <sup>2 o</sup> F  Hot water Reynolds number			
		5133	4904	4531	3924
	1457	543.4	526.9	888•5	694.2
6.1	1535 1642	538.6 507.4	519 • 1 449 • 9	823.5 820.2	451.9 497.6
	1457	400.3	440.6	465.3	433.2
10.0	1 <i>5</i> 35 1642	377.6 294.1	410.7 349.6	446.0 431.5	378.2 333.3
					0
13+ 0	1457 1535	271.9	238.7	289.8	258.9 159.5
	1642	215.3	248.9	254.3	149•7

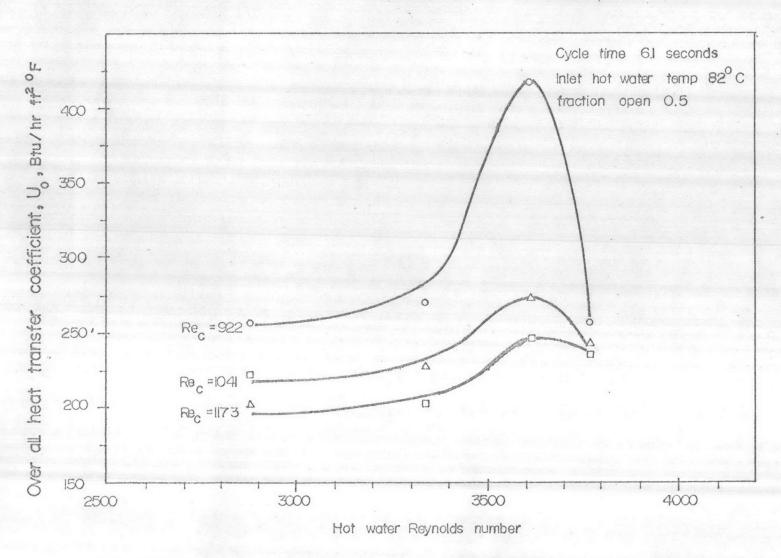


Fig. 6.3 Effect of Reynolds number upon over all heat transfer coefficient

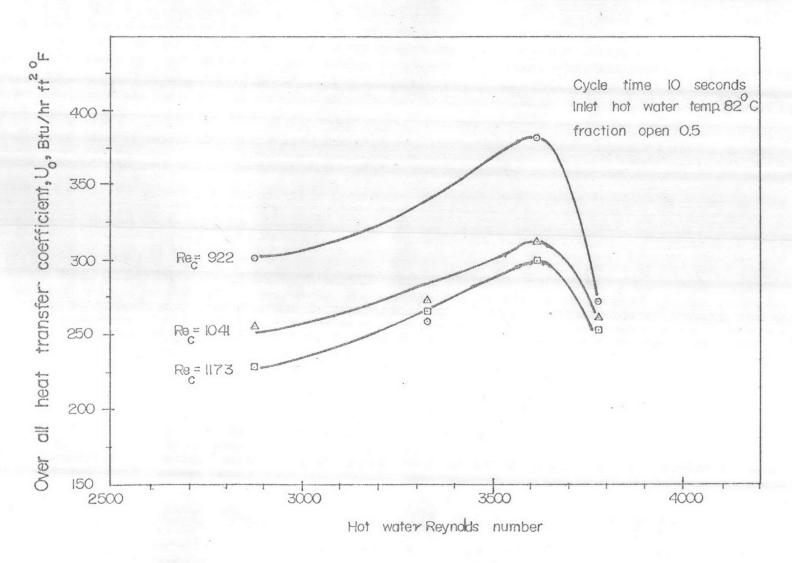


Fig. 6.4 Effect of Reynolds number upon over all heat transfer coefficient.

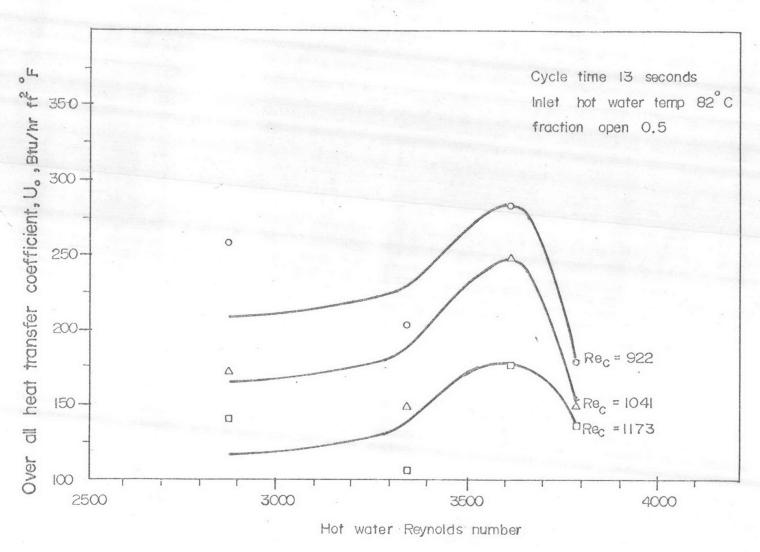


Fig. 6.5 Effect of Reynold number upon over all heat transfer coefficient.

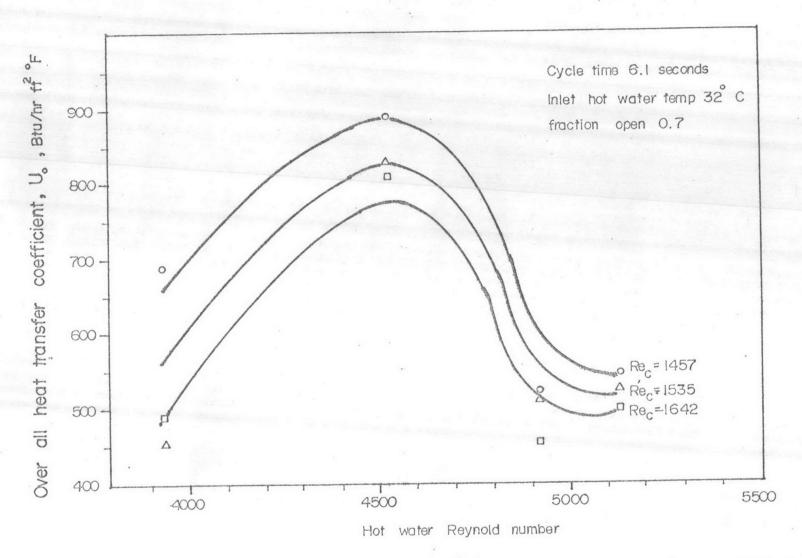


Fig. 6.6 Effect of Reynolds number upon over all heat transfer coefficient.

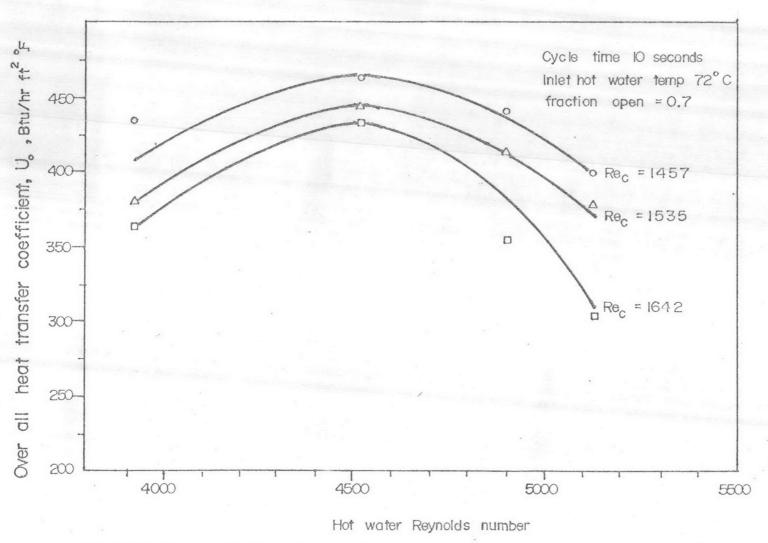


Fig. 6.7 Effect of Reynolds number upon over all heat transfer coefficient

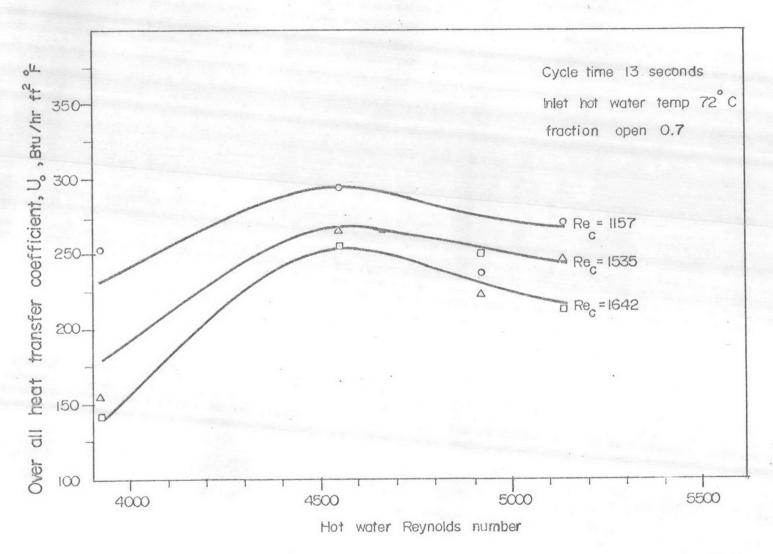


Fig. 6.8 Effect of Reynold number upon over all heat transfer coefficient.

6.4 Effect of Fraction Open Upon Over all Heat Transfer Coefficients

The fraction open used in the experiments were 0.5, 0.6, 0.7 and 1.0. The interpretations of these results were shown in Figures 6-9 to 6-12, by plotting the over all heat transfer coefficients versus fraction open.

Table 6-3 Effect of Fraction Open Upon Over all
Heat Transfer Coefficients

a) Inlet hot water temperature 82°C

Cycle time (seconds)	Hot water	Over all heat transfer Coefficien  Uo, Btu/hr ft OF  fraction open			
	Reynolds No.				
		0.5	0.7	1.0	
6.1	7149	209.9	264.8	156.2	
	6830	222.6	278.4	150.2	
	6310	143.9	596.0	141.5	
	5464	198.3	207.1	135•5	
10.0	7149	279.6	472.6	156.2	
	6830	302.0	490.2	150.•3	
	6310	277.6	*823.9	141.5	
	5464	276.8	695.4	135•5	
				The state of the s	

Table 6-3 Effect of Fraction Open Upon Over all
Heat Transfer Coefficient

b) Inlet hot water temperature 72°C

Cycle time	Hot water	U <sub>o</sub> ,	at transfer coefficien		
	Reynolds No.	fra			
		0.5	0.7	1.0	
10.0	7149	233.3	490.1	149.0	
	6830	360.9	560.6	143.2	
	6310	<b>2</b> 38.4	792.1	141.2	
	5464	259.8	684.5	123.9	
	· ·				
13.0	7149	213.7	400.3	149.0	
	6830	220.7	367.5	143.8	
	6310	183.1	465.3	141.2	
-	5464	196.5	433.2	123.9	

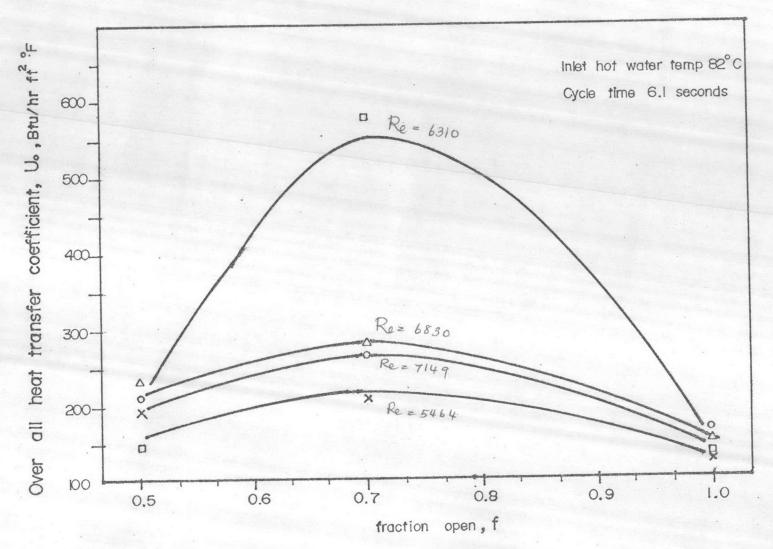


Fig. 6.9 Effect of fraction open upon over all heat transfer coefficient.

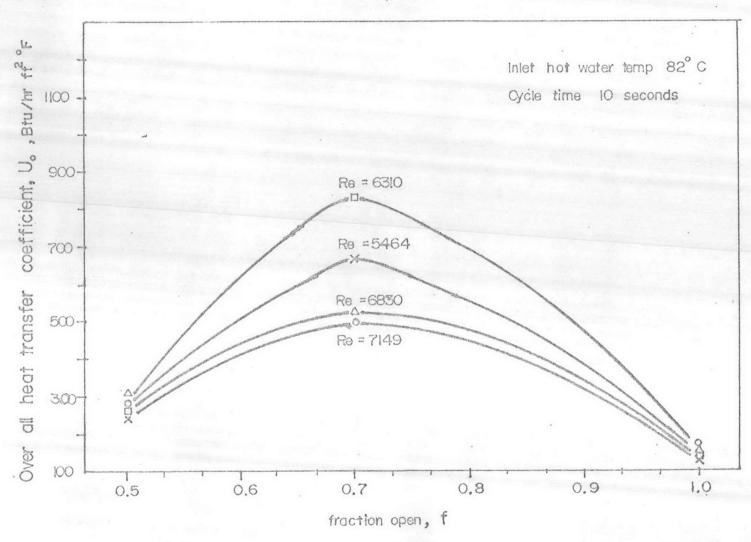


Fig. 6.10 Effect of fraction open upon over all heat transfer coefficient.

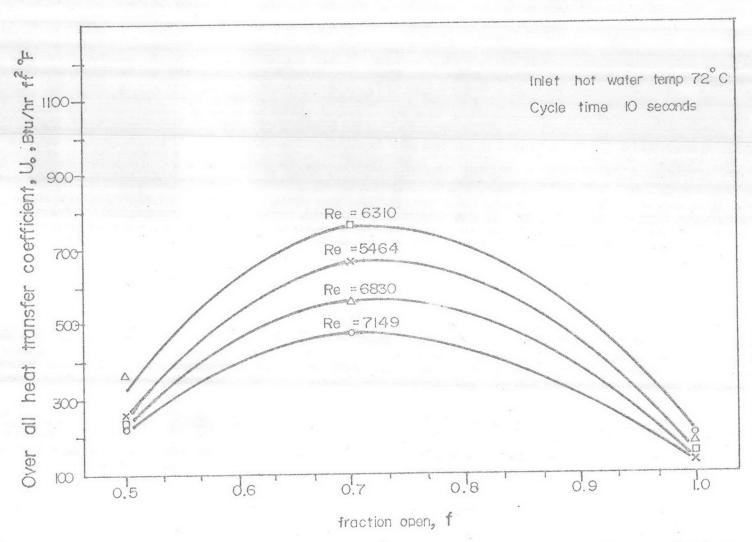


Fig. 6.11 Effect of fraction open upon over all heat transfer coefficient.

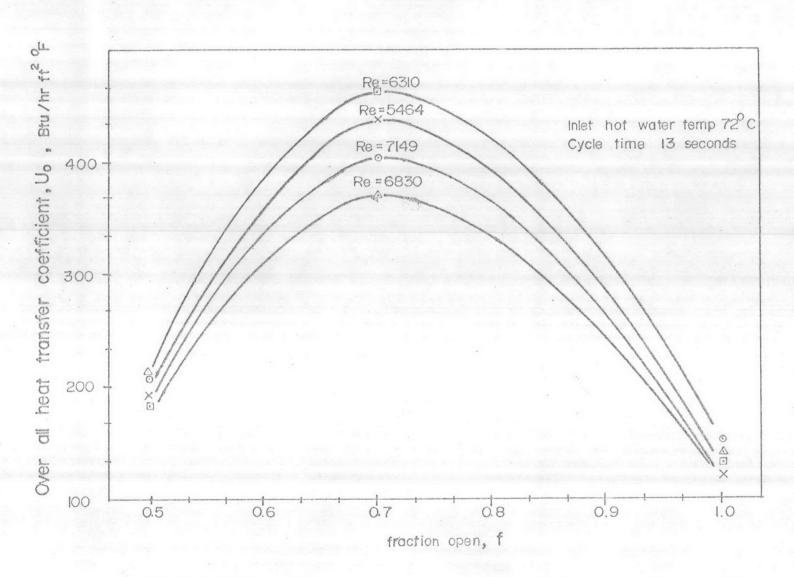


Fig.6.12 Effect of fraction open upon over all heat transfer coefficient.